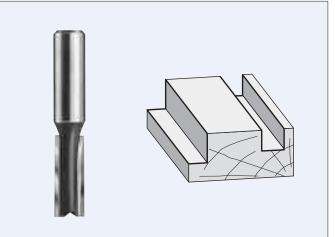


PART	CUTTING	CUTTING	SHANK	OVERALL
NO.	DIAM.	LENGTH	DIAM.	LENGTH
RM100	3mm	5/16"	1/4"	1-9/16"
RM101	4mm	7/16"	1/4"	2"
RM102	5mm	7/16"	1/4"	2"
RM103	6mm	3/4"	1/4"	2"
RM104	7mm	3/4"	1/4"	2"
RM105	8mm	3/4"	1/4"	2"
RM106	8mm	1"	1/4"	2-1/4"
RM107	9mm	3/4"	1/4"	2"
RM108	10mm	3/4"	1/4"	2"
RM109	11mm	3/4"	1/4"	2"
RM110	12mm	3/4"	1/4"	2"
RM111	13mm	3/4"	1/4"	2"
RM112	14mm	3/4"	1/4"	2"
RM113	15mm	3/4"	1/4"	2"
RM114	16mm	3/4"	1/4"	2"
RM115	16mm	1-1/4"	1/4"	2-1/4"
RM116	17mm	3/4"	1/4"	2"
RM117	18mm	3/4"	1/4"	2"
RM118	19mm	3/4"	1/4"	2"
RM119	20mm	3/4"	1/4"	2"
RM120	21mm	3/4"	1/4"	2"
RM121	22mm	3/4"	1/4"	2"
RM122	25mm	3/4"	1/4"	2"



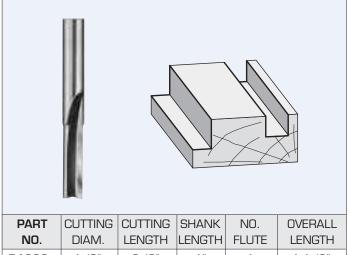
PART	CUTTING	CUTTING	SHANK	OVERALL
NO.	DIAM.	LENGTH	DIAM.	LENGTH
RM130	6mm	3/4"	1/2"	2-1/2"
RM131	8mm	1"	1/2"	2-5/8"
RM132	10mm	1"	1/2"	2-1/2"
RM133	10mm	1-1/4"	1/2"	3"
RM134	12mm	1"	1/2"	2-5/8"
RM135	12mm	1-1/4"	1/2"	2-7/8"
RM136	12mm	1-1/2"	1/2"	3"
RM137	12mm	2"	1/2"	4-1/4"
RM138	14mm	1"	1/2"	2-5/8"
RM140	16mm	1"	1/2"	2-5/8"
RM141	16mm	1-1/4"	1/2"	2-7/8"
RM142	16mm	1-1/2"	1/2"	3-1/8"
RM143	18mm	1-1/4"	1/2"	2-7/8"
RM144	19mm	1"	1/2"	2-5/8"
RM145	19mm	1-1/4"	1/2"	2-7/8"
RM146	19mm	1-1/2"	1/2"	3-1/8"
RM147	20mm	1"	1/2"	2-5/8"
RM148	20mm	1-1/4"	1/2"	2-7/8"
RM149	22mm	1"	1/2"	2-5/8"
RM150	25mm	1-1/4"	1/2"	2-7/8"
RM151	25mm	1-1/2"	1/2"	3-1/8"
RM152	27mm	1-1/4"	1/2"	2-7/8"
RM153	30mm	1"	1/2"	2-5/8"
RM154	35mm	1"	1/2"	2-5/8"
RM155	40mm	1-1/4"	1/2"	2-7/8"
RM156	51mm	1-1/4"	1/2"	2-7/8"

#### 1/4" SHANK STRAIGHT **ROUTER BITS SOLID CARBIDE**

## R2000

## 1/4" SHANK

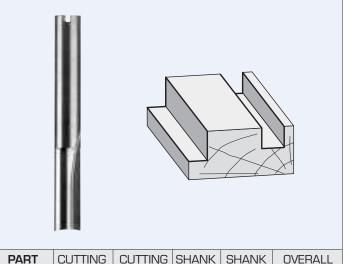




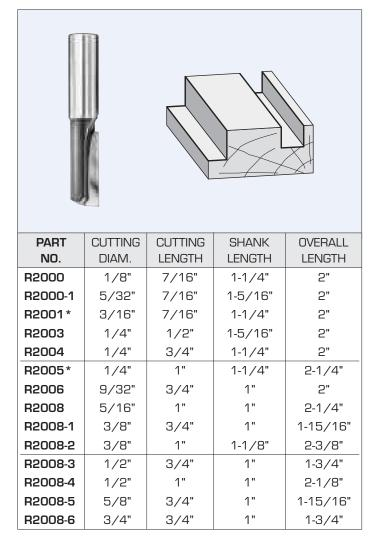
PART	CUTTING	CUTTING	SHANK	NO.	OVERALL
NO.	DIAM.	LENGTH	LENGTH	FLUTE	LENGTH
R1000	1/8"	3/8"	1"	1	1-1/2"
R1008	7/32"	3/4"	1"	1	2"
R1100	1/8"	3/8"	1"	2	1-1/2"
R1104	5/32"	5/8"	7/8"	2	1-1/2"
R1106	3/16"	5/8"	1-1/4"	2	2"
R1108	7/32"	3/4"	1-1/4"	2	2"
R1110	1/4"	3/4"	1-1/4"	2	2"
R1112	1/4"	1"	1-1/4"	2	2-1/2"

## R1302

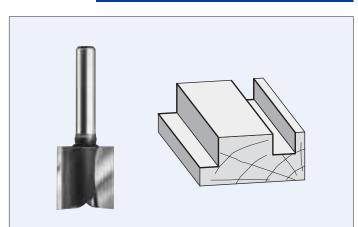
#### STRAIGHT ROUTER BITS TWO FLUTES SOLID CARBIDE



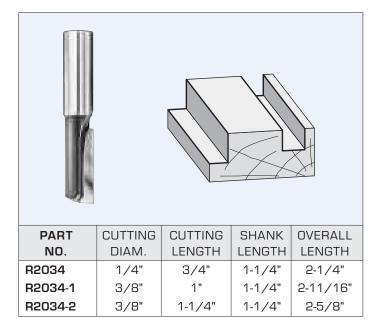
PART	CUTTING	CUTTING	SHANK	SHANK	OVERALL
NO.	DIAM.	LENGTH	DIAM.	LENGTH	LENGTH
R1302	3/8"	1"	3/8"	1-3/4"	3"
R1304	1/4"	3/4"	1/2"	1-1/4"	3"
R1306	1/4"	1"	1/2"	2"	3"
R1308	5/16"	1"	1/2"	2"	3"
R1310	1/2"	1-1/4"	1/2"	1-1/2"	3"



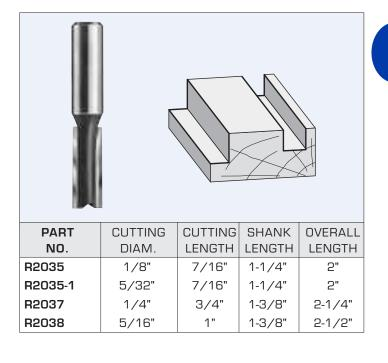
<sup>\*</sup> Not guaranteed due to extreme length and/or fragility



PART	CUTTING	CUTTING	SHANK	OVERALL
NO.	DIAM.	LENGTH	LENGTH	LENGTH
R2009-1*	1/16"	3/16"	1-3/8"	1-7/8"
R2009-2	3/32"	1/4"	1-5/8"	1-7/8"
R2010	1/8"	7/16"	1-1/4"	2"
R2010-1	5/32"	7/16"	1-5/16"	2"
R2011	3/16"	7/16"	1-1/4"	2"
R2011-1	3/16"	5/8"	1-1/8"	2-1/8"
R2011-2	7/32"	3/4"	1-1/8"	1-7/8"
R2012	1/4"	1/2"	1-1/4"	2"
R2013	1/4"	3/4"	1-1/4"	2"
R2014*	1/4"	1"	1-1/4"	2-1/4"
R2017	9/32"	3/4"	1-1/4"	2"
R2017-1	9/32"	1"	1-1/8"	2-1/4"
R2018	5/16"	3/4"	1-1/8"	2"
R2019	5/16"	1"	1-1/4"	2-1/4"
R2021	3/8"	3/4"	1-1/4"	2"
R2022	3/8"	1"	1-1/4"	2-1/4"
R2023	3/8"	1-1/4"	1-1/4"	2-1/2"
R2023-1	7/16"	3/4"	1-1/8"	2"
R2024	7/16"	1"	1-1/8"	2-1/4"
R2025	1/2"	3/4"	1-1/4"	2"
R2026	1/2"	1"	1"	2-1/4"
R2026-1	1/2"	1-1/4"	1-1/8"	2-1/2"
R2027	9/16"	3/4"	1-1/4"	2-1/8"
R2027-1	9/16"	1"	1-3/8"	2-1/2"
R2028	5/8"	3/4"	1-1/4"	2"
R2028-1	5/8"	1"	1-1/8"	2-1/4"
R2029	11/16"	3/4"	1-1/4"	2"
R2029-1	11/16"	1"	1-1/8"	2-1/4"
R2030	3/4"	3/4"	1"	2"
R2030-1	3/4"	1"	1-1/8"	2-1/4"
R2031	13/16"	3/4"	1-1/4"	2"
R2032	7/8"	3/4"	1-1/4"	2"
R2032-1	15/16"	3/4"	1-1/8"	2"
R2033	1"	3/4"	1-1/4"	2"



# 3/8" SHANK STRAIGHT ROUTER BITS TWO FLUTES



3/8" Shank Router Bits cont'd...

<sup>\*</sup> Not guaranteed due to extreme length and/or fragility

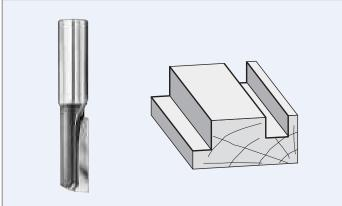
## R2038-1

#### 3/8" SHANK STRAIGHT ROUTER **BITS** TWO FLUTES cont'd...

PART	CUTTING	CUTTING	SHANK	OVERALL
NO.	DIAM.	LENGTH	LENGTH	LENGTH
R2038-1	3/8"	3/4"	1-1/2"	2-1/4"
R2039	3/8"	1"	1-3/8"	2-1/2"
R2040	3/8"	1-1/4"	1-3/8"	2-3/4"
R2042	7/16"	1"	1-1/4"	2-1/2"
R2043	1/2"	1"	1-1/4"	2-1/2"
R2043-1	1/2"	1-1/4"	1-1/4"	2-1/2"
R2043-3	5/8"	3/4"	1-1/4"	2-1/4"
R2043-5	13/16"	3/4"	1-1/4"	2-1/4"
R2043-6	7/8"	3/4"	1-1/4"	2-1/4"
R2043-7	1"	3/4"	1-1/4"	2-1/4"

## R2044

#### 1/2" SHANK STRAIGHT ROUTER BITS **ONE FLUTE**



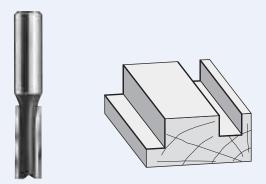
PART	CUTTING	CUTTING	SHANK	OVERALL
NO.	DIAM.	LENGTH	LENGTH	LENGTH
R2044*	1/4"	3/4"	1-3/8"	2-1/2"
R2045*	1/4"	1"	1-1/4"	2-1/2"
R2047	5/16"	1"	1-1/2"	2-3/4"
R2049	3/8"	1"	1-3/8"	2-1/2"
R2050*	3/8"	1-1/4"	1-3/8"	2-3/4"
R2051	1/2"	1"	1-1/4"	2-1/2"
R2052	1/2"	1-1/4"	1-3/8"	2-7/8"
R2054	1/2"	1-1/2"	1-3/8"	3-1/8"
R2055	1/2"	2"	1-7/8"	4-1/4"
R2056	9/16"	1-1/4"	1-1/4"	2-7/8"
R2057	5/8"	1-1/4"	1-1/4"	2-7/8"

<sup>\*</sup> Not guaranteed due to extreme length and/or fragility

## R2057

1/2" SHANK

STRAIGHT ROUTER BITS TWO FLUTES



PART	CUTTING	CUTTING	SHANK	OVERALL	
NO.	DIAM.	LENGTH	LENGTH	LENGTH	
R2057-0	15/64"	3/4"	1-3/8"	2-1/2"	
R2057-1*	1/4"	1/2"	1-3/8"	2"	
R2058*	1/4"	3/4"	1-3/8"	2-1/2"	
R2058-1*	1/4"	1"	1-3/8"	2-1/2"	
R2059	5/16"	3/4"	1-3/8"	2-1/2"	
R2060*	5/16"	1"	1-3/8"	2-1/2"	
R2061	3/8"	3/4"	1-3/8"	2-1/2"	
R2062	3/8"	1"	1-3/8"	2-1/2"	
R2063*	3/8"	1-1/4"	1-3/8"	2-3/4"	
R2063A	13/32"	1"	1-3/8"	2-3/4"	
R2064	7/16"	1"	1-1/4"	2-5/8"	
R2065	7/16"	1-1/4"	1-3/8"	2-3/4"	
R2065-1	31/64"	1"	1-3/8"	2-5/8"	
R2066	1/2"	1"	1-3/8"	2-5/8"	
R2067	1/2"	1-1/4"	1-3/8"	2-7/8"	
R2069	1/2"	1-1/2"	1-3/8"	3"	
R2070	1/2"	1-1/2"	2-1/2"	4-1/4"	
R2071*	1/2"	2"	1-7/8"	4-1/4"	
R2072*	1/2"	2-1/2"	1-7/8"	4-1/2"	
R2074	17/32"	1-1/4"	1-3/8"	2-7/8"	
R2074-1	9/16"	1"	1-3/8"	2-5/8"	
R2075	9/16"	1-1/4"	1-3/8"	2-7/8"	
R2076	5/8"	1"	1-3/8"	2-5/8"	
R2077	5/8"	1-1/4"	1-3/8"	2-7/8"	
R2078	5/8"	1-1/2"	1-3/8"	3"	
R2079	5/8"	2"	1-1/4"	3-5/8"	
R2081	21/32"	1-1/4"	1-3/8"	2-7/8"	
R2083	11/16"	1-1/4"	1-3/8"	2-7/8"	
R2083-1	23/32"	1-1/4"	1-3/8"	2-7/8"	
R2084	3/4"	1"	1-3/8"	2-5/8"	
R2085	3/4"	1-1/4"	1-3/8"	2-7/8"	
R2086	3/4"	1-1/2"	1-3/8"	3"	
R2087	3/4"	2"	1-3/8"	3-5/8"	
R2088	25/32"	1-1/4"	1-3/8"	2-7/8"	

1/2" Shank Router Bits cont'd...

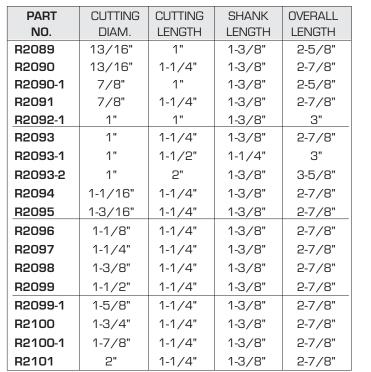
#### 1/2" SHANK STRAIGHT ROUTER BITS TWO FLUTES cont'd

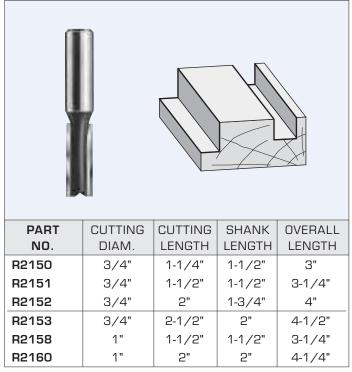
R2150

3/4" SHANK

STRAIGHT ROUTER BITS TWO FLUTES



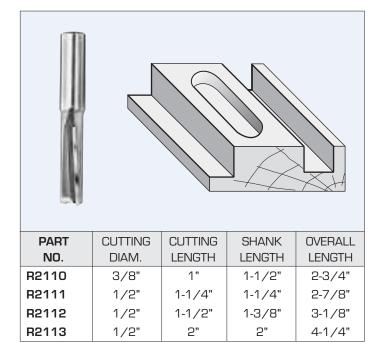


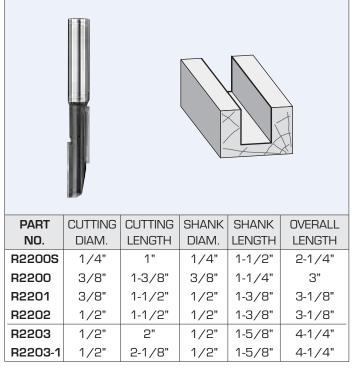


#### R2110

1/2" SHANK STRAIGHT ROUTER BITS TWO FLUTES DOWN SHEAR R2200

STAGGER TOOTH STRAIGHT ROUTER BITS



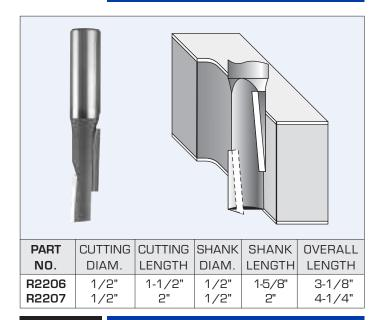


#### STAGGER TOOTH BITS WITH COMPRESSION SHEAR

## R2230

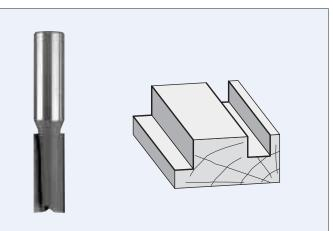
# PLUNGE POINT BITS 1/4" SHANK TWO FLUTES





## R2210

#### LEFT HAND ROUTER BITS 1/2" SHANK TWO FLUTES



PART	CUTTING	CUTTING	SHANK	OVERALL
NO.	DIAM.	LENGTH	LENGTH	LENGTH
R2210	5/16"	3/4"	1-3/8"	2-1/2"
R2211	5/16"	1"	1-3/8"	2-3/4"
R2212	3/8"	1"	1-3/8"	2-3/4"
R2213	7/16"	1-1/4"	1-1/4"	3"
R2214	1/2"	1-1/4"	1-3/8"	2-7/8"
R2215	1/2"	1-1/2"	1-3/8"	3"
R2216	1/2"	2"	1-7/8"	4-1/4"
R2217	9/16"	1-1/4"	1-3/8"	2-7/8"
R2218	5/8"	1-1/4"	1-3/8"	2-7/8"
R2219	3/4"	1-1/4"	1-3/8"	2-7/8"
R2220	3/4"	2"	1-3/8"	3-5/8"
R2221	13/16"	1-1/4"	1-3/8"	2-7/8"
R2222	7/8"	1-1/4"	1-3/8"	2-7/8"
R2223	1"	1-1/4"	1-3/8"	2-7/8"

PART NO.	CUTTING DIAM.	CUTTING	SHANK LENGTH	OVERALL LENGTH
R2230	5/16"	3/4"	1-1/8"	2"
R2232	3/8"	1"	1-1/8"	2-1/4"
R2233	1/2"	3/4"	1-1/8"	2"
R2234	1/2"	1"	1-1/8"	2-1/8"
R2235	5/8"	3/4"	1-3/8"	2-1/8"
R2236	7/8"	3/4"	1-1/8"	2"
R2237	1"	3/4"	1-1/8"	2"

All above bits supplied with bottom carbide for plunging operations.

# PLUNGE POINT BITS 1/2" SHANK TWO FLUTES

## R2300

# MORTISING BITS TWO FLUTES



**OVERALL** 

**LENGTH** 

2"

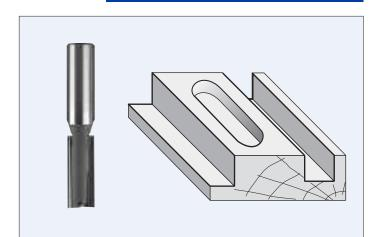
2"

2"

2"

1-3/4"

2-7/8"



PART	CUTTING	CUTTING	SHANK	OVERALL
NO.	DIAM.	LENGTH	LENGTH	LENGTH
R2240	5/16"	3/4"	1-3/8"	2-1/2"
R2241	3/8"	1-1/4"	1-1/2"	3"
R2242	7/16"	1"	1-1/4"	2-3/4"
R2243	1/2"	1"	1-3/8"	2-5/8"
R2244	1/2"	1-1/4"	1-3/8"	2-7/8"
R2245	1/2"	1-1/2"	1-3/8"	3-1/8"
R2246	1/2"	2"	1-7/8"	4-1/4"
R2247	5/8"	1-1/4"	1-3/8"	2-7/8"
R2248	5/8"	2"	1-7/8"	3-3/4"
R2249	3/4"	1"	1-3/8"	2-5/8"
R2250	7/8"	1-1/4"	1-3/8"	2-7/8"
R2251	1"	1"	1-3/8"	2-5/8"
R2252	1-5/8"	1"	1-3/8"	2-5/8"
R2253	1-3/4"	1-1/4"	1-3/8"	2-7/8"
R2254	1-7/8"	1-1/4"	1-3/8"	2-7/8"

## R2310

**PART** 

NO.

R2300

R2301

R2302

R2303

R2304

R2305

CUTTING

DIAM.

1/2"

5/8"

3/4"

1"

1-1/4"

1-1/4"

CUTTING

**LENGTH** 

3/4"

3/4"

3/4"

3/4"

1/2"

1-1/4"

# MORTISING BITS SCREW TYPE TWO FLUTES

SHANK SHANK

**LENGTH** 

1-1/4"

1-1/4"

1-1/4"

1-1/8"

1-1/4"

1-1/4"

DIAM.

1/4"

1/4"

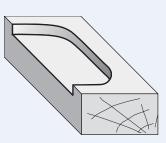
1/4"

1/4"

1/4"

1/2"





PART	CUTTING THREADED		CUTTING
NO.	DIAM.	HOLE	LENGTH
R2310	3/4"	1/4-28 Thread	1/2"
R2311	7/8"	1/4-28 Thread	1/2"
R2312	1"	1/4-28 Thread	1/2"
R2313	1-1/8"	1/4-28 Thread	9/16"
R2314	1-1/4"	1/4-28 Thread	5/8"

## AR15MB

# THREADED ARBOR FOR MORTISING BITS



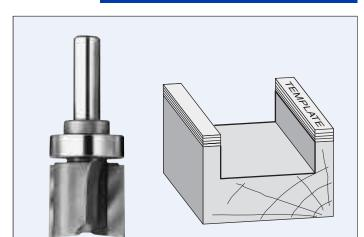
Fits R2310 to R2314 mortising bits, screw type.

#### STRAIGHT PLUNGE BITS WITH CENTRE **BALL BEARING GUIDE TWO FLUTES**

## R2400

## **ROUND NOSE BITS SHALLOW PROFILE**

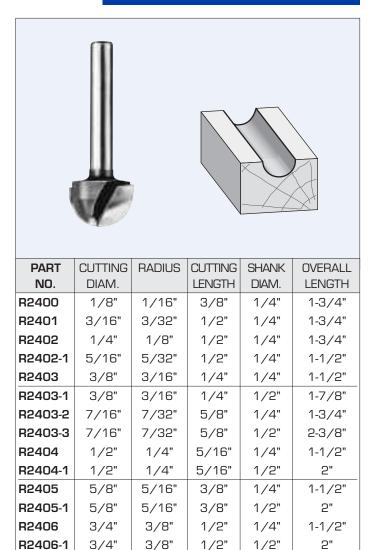




PART	CUTTING	CUTTING	SHANK	OVERALL
NO.	DIAM.	LENGTH	DIAM.	LENGTH
R2320 (A)	1/2"	1"	1/4"	2-1/2"
R2320-1(A)	1/2"	1-1/4"	1/4"	2-3/4"
R2320-2(A)	1/2"	1/2"	1/4"	2-3/4"
R2321 (B)	5/8"	1"	1/4"	2-1/2"
R2322 (C)	3/4"	1"	1/4"	2-1/2"
R2322-1(E)	3/4"	1"	1/2"	3"
R2322-2(E)	3/4"	2"	1/2"	3-5/8"
R2323 (D)	1"	1"	3/8"	2-3/4"
R2324 (H)	1"	1-3/4"	1/2"	3-3/4"
R2325 (F)	1-1/8"	1-1/2"	1/2"	3-5/8"
R2326 (G)	1-1/4"	1-3/4"	1/2"	3-1/4"

#### Replacement Parts

(A) Ball Bearing B3-1 Lock Ring WO1 Screw WNC525 (B) Ball Bearing B3-3 Lock Ring WO1 Screw WNC525 Lock Ring WO1 Screw WNC525 (C) Ball Bearing B4 (D) Ball Bearing B6-1 Lock Ring WO2 Screw WNC525 (E) Ball Bearing B4-1A Lock Ring WO4 Screw WNC518 (F) Ball Bearing B6-4 Lock Ring WO3 Screw WNC518 (G) Ball Bearing B6-5 Lock Ring WO3 Screw WNC518 (H) Ball Bearing B6-1A Lock Ring WO4 Screw WNC518



1/2"

5/8"

5/8"

5/8"

5/8"

3/4"

1/2"

1/4"

1/2"

1/4"

1/2"

1/2"

2"

1-3/4"

2"

1-3/4"

2-3/16"

2-3/16"

R2406-2

R2406-3

R2406-4

R2406-5

R2406-6

7/8"

7/8"

1"

1"

1-1/4"

7/16"

7/16"

1/2"

1/2"

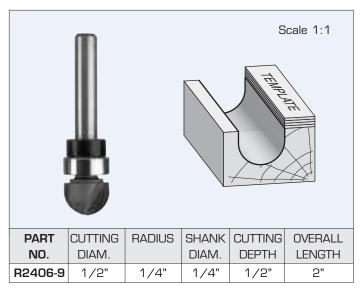
5/8"

# CORE BOX BIT WITH BEARING GUIDE TWO FLUTES

## R2420

# COVE PLUNGE BITS WITH CENTRE BALL BEARING



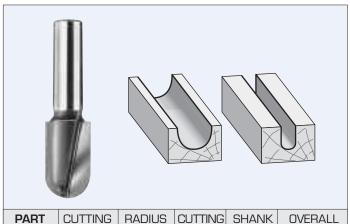


#### Replacement Parts

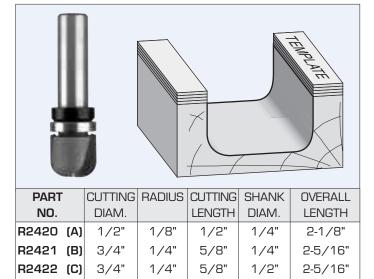
Ball Bearing B3-1 Lock Ring WO1 Screw WNC525

## R2407

# ROUND NOSE BITS DEEP PROFILE



PART	CUTTING	RADIUS	CUTTING	SHANK	OVERALL
NO.	DIAM.		LENGTH	DIAM.	LENGTH
R2407	3/8"	3/16"	1"	1/2"	2-3/4"
R2408	1/2"	1/4"	1-1/4"	1/2"	2-3/4"
R2409	9/16"	9/32"	1-1/4"	1/2"	2-3/4"
R2410	5/8"	5/16"	1-1/4"	1/2"	2-3/4"
R2411	3/4"	3/8"	1-1/4"	1/2"	2-3/4"
R2412	7/8"	7/16"	1-1/4"	1/2"	2-3/4"
R2413	1"	1/2"	1-1/4"	1/2"	2-3/4"
R2414	1-1/4"	5/8"	1-1/4"	1/2"	2-3/4"
R2415	1-1/2"	3/4"	1-1/4"	1/2"	2-3/4"
R2416	2"	1"	1-1/4"	1/2"	2-3/4"



#### Replacement Parts

1-1/8"

R2423 (D)

(A) Ball Bearing B3-1 Lock Ring WO1 Screw WNC525
(B) Ball Bearing B4 Lock Ring WO1 Screw WNC525
(C) Ball Bearing B4-1A Lock Ring WO4 Screw WNC518
(D) Ball Bearing B6-4 Lock Ring WO3 Screw WNC518

5/8"

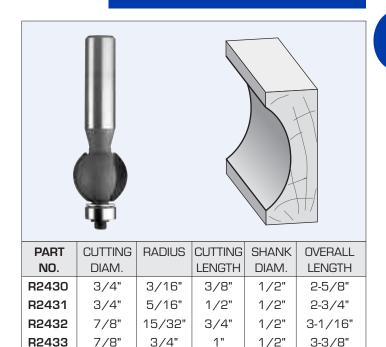
1/2"

2-5/8"

1/4"

#### R2430

# CONVEX BEADING BITS WITH BEARING GUIDE



#### Replacement Parts

R2434

Ball Bearing B3 Spring Washer WFS506

1"

1-1/4"

1-1/2"

Washer WR58 Screw WNC538

1/2"

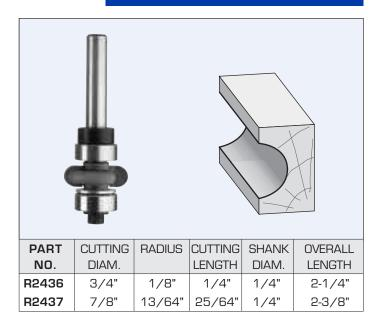
3-7/8"

# CONVEX BEADING BITS WITH TWO BALL BEARINGS

## R2450

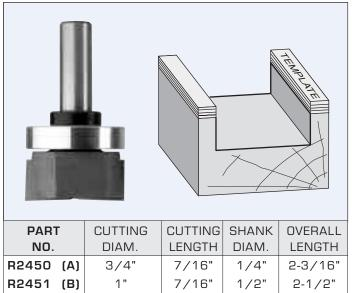
## BOTTOM CLEANING

BITS WITH UPPER BALL BEARING



#### Replacement Parts

Lock Ring WO1 Washer WR58 Spring Washer WFS506 Centre Ball Bearing B3-1 Lower Ball Bearing B3 Screw for Bearing WNC538



#### Replacement Parts

R2452 (C)

5/8"

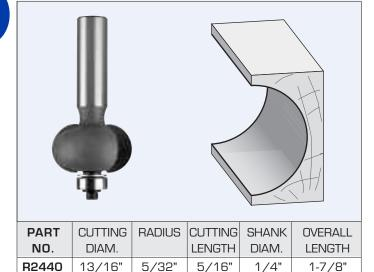
1/2"

2-3/4"

1-1/2"

## R2440

# CONVEX BEADING BITS WITH BEARING GUIDE



3/16"

15/64"

25/64"

#### Replacement Parts

7/8"

31/32"

1-1/4"

Ball Bearing B3 Washer WR58

R2441

R2442

R2444

Spring Washer WFS506 Screw WNC538

1/4"

1/4"

1/2"

3/8"

15/32"

25/32"

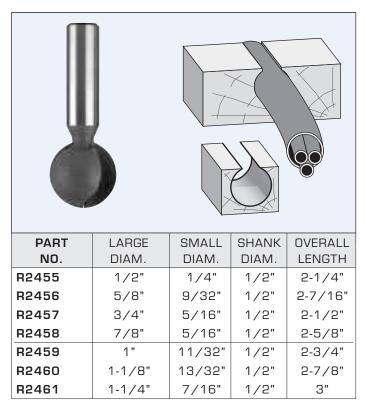
2"

2"

3"

## R2455

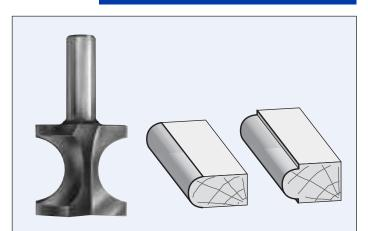
# BALL GROOVING BITS TWO FLUTES



# HALF ROUND BITS (BULL NOSE)

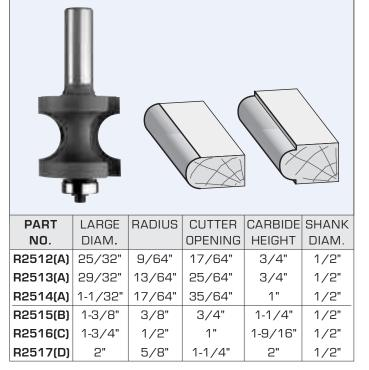
## R2512

# HALF ROUND BITS (BULL NOSE) WITH BEARING



PART	LARGE	RADIUS	CUTTER	CARBIDE	SHANK
NO.	DIAM.		OPENING	HEIGHT	DIAM.
R2500-1	17/32"	5/64"	5/32"	1/2"	1/4"
R2500-2	17/32"	5/64"	5/32"	1/2"	1/2"
R2500	19/32"	7/64"	7/32"	1/2"	1/4"
R2501	21/32"	9/64"	9/32"	3/4"	1/4"
R2502	7/8"	13/64"	13/32"	3/4"	1/4"
R2503	1-1/32"	17/64"	35/64"	1"	1/4"
R2504	19/32"	7/64"	7/32"	1/2"	1/2"
R2505	21/32"	9/64"	9/32"	3/4"	1/2"
R2506	7/8"	13/64"	13/32"	3/4"	1/2"
R2507	1-1/32"	17/64"	35/64"	1"	1/2"
R2507-1	1-1/16"	5/16"	5/8"	1-1/8"	1/2"
R2508	1-5/16"	3/8"	3/4"	1-3/8"	1/2"
R2509	1-11/16"	1/2"	1"	1-9/16"	1/2"
R2510	2"	5/8"	1-1/4"	2"	1/2"
R2511	2-3/8"	3/4"	1-1/2"	2"	1/2"
R2511-1*	2-3/8"	3/4"	1-1/2"	2"	1/2"

#### \* Max. RPM 16,000



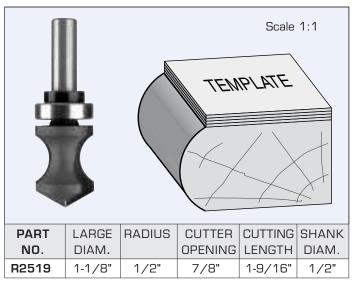
#### Replacement Parts

- (A) Ball Bearing B3
- Spring washer WFS506
- (B) Ball Bearing B3-4 Spring Washer WFS506
- (C) Ball Bearing B4 Spring Washer WFS508
- (D) Ball Bearing B4 Spring Washer WFS508

Washer WR58 Screw WNC538 Washer WR59 Screw WNC512 Washer WR59 Screw WNF1012 Washer WR59 Screw WNF1012

## R2519

BULL NOSE BIT WITH UPPER BALL BEARING - PLUNGE TYPE



Overall length of bit 3-5/8"

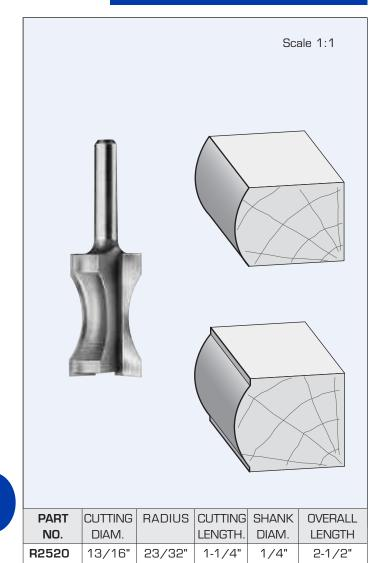
#### Replacement Parts


Ball Bearing B6-4 Lock Ring WO3 Screw WNC518

<sup>\*</sup> This router bit has 3 flutes and is suitable for cutting solid surface materials, solid woods and composite materials

#### TRUE BULL NOSE BIT **TWO FLUTES**







Fully adjustable set for corner rounding top and bottom in just one pass.

R 3/16" Adjustable from 3/8" to 1-1/4" wood thickness R 1/4" Adjustable from 1/2" to 1-1/4" wood thickness R 3/8" Adjustable from 3/4" to 1-1/4" wood thickness

#### Replacement Cutters

R 3/16"	Top cutter	(right)	R2525CR
R 3/16"	Bottom cutter	(left)	R2525CL
R 1/4"	Top cutter	(right)	R2526CR
R 1/4"	Bottom cutter	(left)	R2526CL
R 3/8"	Top cutter	(right)	R2527CR
R 3/8"	Bottom cutter	(left)	R2527CL

#### Replacement Parts

Ball Bearing B6-3

Arbor and nut AR20

Nut only WNF516

Spacer A (6.0mm 2 pcs.) WF618 Spacer B (3.0mm 1 pc.) WF610 Spacer C (1.0mm 2 pcs.) WF608 Spacer D (0.5mm 2 pcs.) WF606 Spacer E (0.1mm 6 pcs.) WF604

R2521

13/16"

23/32"

1-1/4"

1/2"

2-3/4"

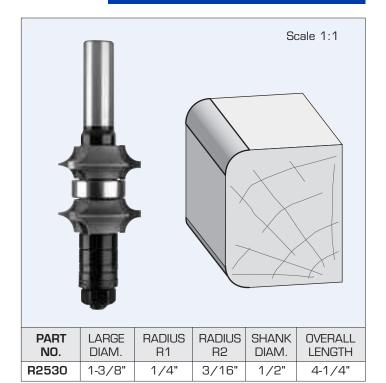


# ADJUSTABLE ROUNDING OVER SET 3 WINGS DOUBLE RADIUS

## R2535

#### ADJUSTABLE 3 WINGS

#### CHAMFERING SET DOUBLE ANGLE



Fully adjustable set for corner rounding top and bottom in just one pass.

R 3/16" Adjustable from 3/8" to 1-3/8" wood thickness R 1/4" Adjustable from 1/2" to 1-1/2" wood thickness

#### Replacement Cutters

Top cutter (right) R2530CR Bottom cutter (left) R2530CL

#### Replacement Parts

Ball Bearing B5 Arbor and nut AR22 Nut only WNF516

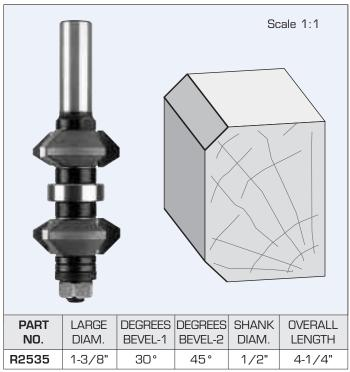
 Spacer
 (6.0mm 2 pcs.)
 WF618

 Spacer
 (3.0mm 2 pcs.)
 WF610

 Spacer
 (1.0mm 3 pcs.)
 WF608

 Spacer
 (0.5mm 1 pc.)
 WF606

 Spacer
 (0.1mm 4 pcs.)
 WF604



Fully adjustable set for corner bevelling top and bottom in just one pass.

Bevel  $30^{\circ}$  adjustable from 3/8" to 1-3/8" wood thickness Bevel  $45^{\circ}$  adjustable from 1/2" to 1-5/8" wood thickness

#### Replacement Cutters

Top cutter (right) R2535CR Bottom cutter (left) R2535CL

#### Replacement Parts

Ball Bearing B5 Arbor and nut AR22 Nut only WNF516

Spacer

Spacer (6.0mm 2 pcs.) WF618 Spacer (3.0mm 2 pcs.) WF610 Spacer (1.0mm 4 pcs.) WF608 Spacer (0.5mm 1 pc.) WF606

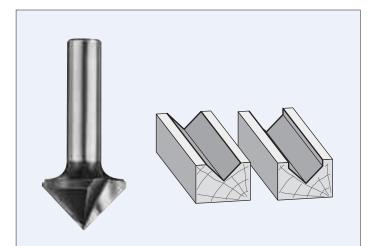
(0.1mm 4 pcs.) WF604

#### "V" GROOVING BITS 90° INCLUDED ANGLE

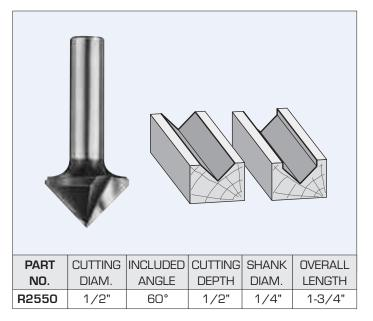
## R2550

# "V" GROOVING BITS



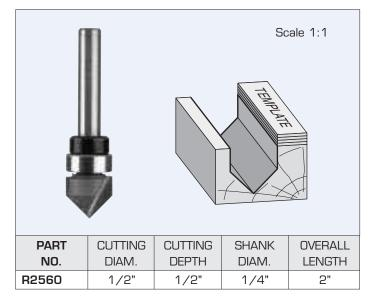


PART	CUTTING	CUTTING	SHANK	OVERALL
NO.	DIAM.	DEPTH	DIAM.	LENGTH
R2541	3/8"	1/2"	1/4"	1-3/4"
R2541-1	3/8"	1/2"	1/2"	1-3/4"
R2542	1/2"	1/2"	1/4"	1-3/4"
R2542-1	1/2"	1/2"	1/2"	2-1/8"
R2543	5/8"	1/2"	1/4"	1-3/4"
R2543-1	5/8"	1/2"	1/2"	2-1/8"
R2543-2	3/4"	5/8"	1/4"	1-3/4"
R2544	3/4"	5/8"	1/2"	2-1/4"
R2544-1	7/8"	5/8"	1/4"	2"
R2544-2	7/8"	5/8"	1/2"	2-1/4"
R2545	1"	3/4"	1/4"	1-3/4"
R2545-1	1"	3/4"	1/2"	2-3/8"
R2546	1-1/4"	1"	1/2"	2-1/2"
R2547	1-1/2"	1-1/4"	1/2"	2-7/8"
R2548	1-3/4"	1-1/2"	1/2"	3"
R2549	2"	1-3/4"	1/2"	3"



## R2560

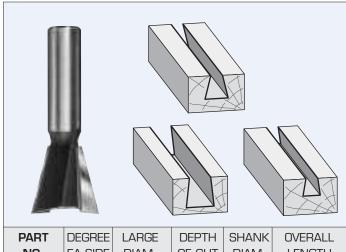
## "V" GROOVING BITS WITH BEARING GUIDE 90°



#### Replacement Parts

(A) Ball Bearing B3-1 Lock Ring WO1 Screw WNC525

## DOVETAIL BITS TWO FLUTES



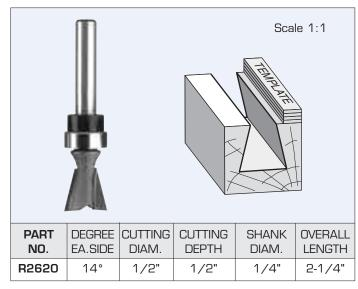
PART	DEGREE	LARGE	DEPTH	SHANK	OVERALL
NO.	EA.SIDE	DIAM.	OF CUT	DIAM.	LENGTH
R2600	9°	5/16"	3/8"	1/4"	2-1/2"
R2600-1	25°	13/64"	5/32"	1/4"	2-3/8"
R2600-2	7.5°	1/4"	5/16"	1/4"	2-1/2"
R2601	9°	3/8"	3/8"	1/4"	1-5/8"
R2602	14°	1/2"	1/2"	1/4"	1-3/4"
R2602-1	14°	17/32"	1/2"	1/4"	1-3/4"
R2603	9°	3/8"	3/8"	3/8"	2"
R2604	7°	1/2"	1/2"	3/8"	2"
R2604-1	9°	5/16"	3/8"	1/2"	2-1/2"
R2605	9°	3/8"	3/8"	1/2"	1-5/8"
R2606	14°	1/2"	1/2"	1/2"	2-3/16"
R2606-1	7°	5/8"	5/8"	1/2"	2-3/8"
R2607	7°	5/8"	7/8"	1/2"	2-1/16"
R2608	7°	3/4"	7/8"	1/2"	2-1/2"
R2608-1	14°	3/4"	3/4"	1/2"	2-1/2"
R2609	7°	7/8"	7/8"	1/2"	2-5/8"
R2609-1	14°	7/8"	7/8"	1/2"	2-5/8"
R2610	14°	1"	1"	1/2"	2-5/8"
R2610-1	7°	1-1/8"	3/4"	1/2"	2-3/8"
R2611	14°	1-1/4"	1"	1/2"	2-5/16"

#### LEFT HAND DOVETAIL BITS

PART	DEGREE	LARGE	DEPTH	SHANK	OVERALL
NO.	EA.SIDE	DIAM.	OF CUT	DIAM.	LENGTH
R2600L	9°	5/16"	3/8"	1/4"	2-1/2"
R2605L	9°	3/8"	3/8"	1/2"	1-5/8"
R2606L	14°	1/2"	1/2"	1/2"	2-1/4"
R2607L	7°	5/8"	7/8"	1/2"	2-1/16"
R2608L	7°	3/4"	7/8"	1/2"	2-1/2"
R2609L	7°	7/8"	7/8"	1/2"	2-5/8"
R2609-1L	14°	7/8"	7/8"	1/2"	2-5/8"
R2610L	14°	1"	1"	1/2"	2-5/8"

## R2620

# DOVETAIL BIT WITH BEARING GUIDE TWO FLUTES, 14 DEGREES

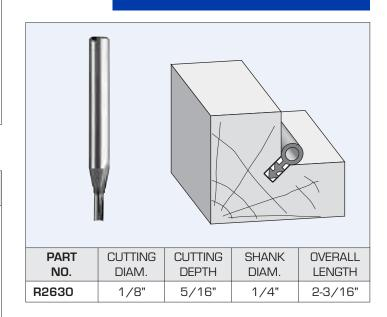


#### Replacement Parts

Ball Bearing B3-1 Lock Ring WO1 Screw WNC525

## R2630

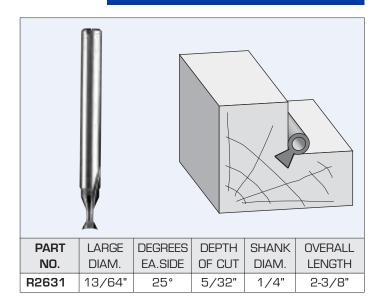
# TEE/BUMPER MOULDING GROOVING BITS TWO FLUTES



#### TEE/BUMPER MOULDING **GROOVING BITS TWO FLUTES**

## PANEL PILOT BITS WITH PLUNGE POINT

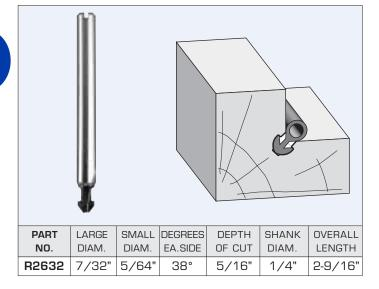




## **PART** CUTTING CUTTING SHANK **FLUTES OVERALL** LENGTH NO. DIAM. DIAM. LENGTH R2700 1/4" 3/4" 1/4" 1 2-1/2" R2701 3/8" 1"

R2632

#### TEE/BUMPER MOULDING **GROOVING BITS TWO FLUTES**



R2710

R2702

R2703

R2704

R2705

R2706

R2707

1/2"

1/2"

3/8"

3/8"

1/2"

1/2"

#### **SOLID CARBIDE ENGRAVING BITS THREE FLUTES**

3/8"

1/2"

1/2"

1/4"

3/8"

1/2"

1/2"

1-3/16"

2"

1"

1-1/4"

1

1

1

2

2

2

3"

3-1/2"

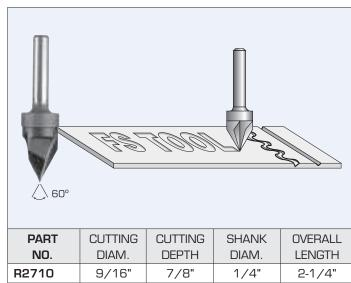
4-1/2"

3"

3"

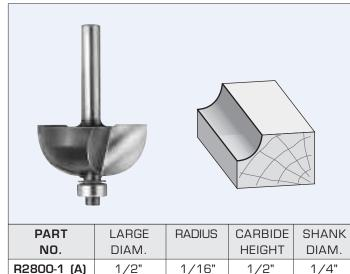
3-3/4"

4-1/2"



1/2" DIAMETER BALL BEARING GUIDE





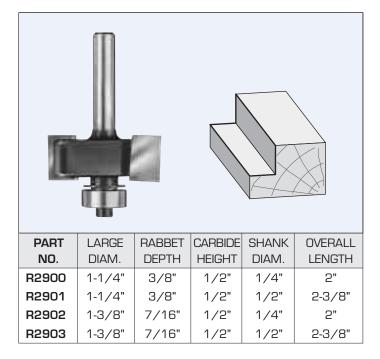
PART	LARGE	RADIUS	CARBIDE	SHANK
NO.	DIAM.		HEIGHT	DIAM.
R2800-1 (A)	1/2"	1/16"	1/2"	1/4"
R2800-2 (A)	1/2"	1/16"	1/2"	1/2"
R2800-3 (A)	5/8"	1/8"	1/2"	1/4"
R2800-4 (A)	5/8"	1/8"	1/2"	1/2"
R2800-A (A)	3/4"	3/16"	9/16"	1/4"
R2803-A (A)	3/4"	3/16"	9/16"	1/2"
R2800 (A)	7/8"	1/4"	9/16"	1/4"
R2803 (A)	7/8"	1/4"	9/16"	1/2"
R2803-1 (A)	1"	5/16"	9/16"	1/4"
R2803-2 (A)	1"	5/16"	9/16"	1/2"
R2801 (A)	1-1/8"	3/8"	9/16"	1/4"
R2804 (A)	1-1/8"	3/8"	9/16"	1/2"
R2802 (A)	1-3/8"	1/2"	3/4"	1/4"
R2805 (A)	1-3/8"	1/2"	3/4"	1/2"
R2806 (A)	1-5/8"	5/8"	3/4"	1/2"
R2807 (B)	1-7/8"	3/4"	1"	1/2"
R2808 (B)	2-3/8"	7/8"	1-1/4"	1/2"
R2809 (B)	2-3/8"	1"	1-1/4"	1/2"
R2810* (B)	3"	1-1/4"	1-1/2"	1/2"

\*Max. RPM 18,000

#### Replacement Parts

(A) Ball Bearing B1 Washer WR12 Screw WNC338 Spring Washer WFS504

(B) Ball Bearing B3 Washer WR58 Spring Washer WFS506 Screw WNC538



#### Replacement Parts

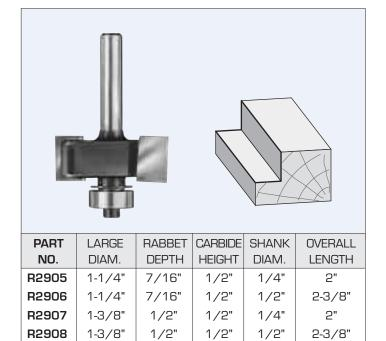
Ball Bearing B3 Spring Washer WFS506

Washer WR58 screw WNC538

#### **RABBETING BITS** WITH 3/8" DIAMETER **BALL BEARING GUIDE**

## R2950

#### **RABBETING BITS** WITH 4 BALL BEARINGS FOR **4 DIFFERENT RABBET DEPTHS**



1/2"

#### Replacement Parts

R2908

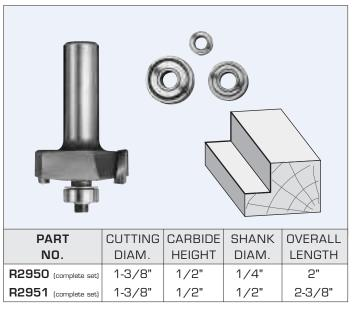
Ball Bearing B2 Spring Washer WFS506

1-3/8"

Washer WFS500 Screw WNC538

1/2"

2-3/8"



#### TYPICAL ASSEMBLY

#### 1/2" BABBET DEPTH

- /			
PART NO.	DESCRIPTION		
WFS500	Flat Washer 5/16" - 3/16"		
B2	Ball Bearing 3/8" - 3/16"		
WFS506	Spring Washer 1/4" - 1/8"		
WNC512	Screw NC5 - 1/2"		

#### 7/16" RABBET DEPTH

PART NO.	DESCRIPTION
WR58	Raised Washer 1/2" - 3/16"
B3	Ball Bearing 1/2" - 3/16"
WFS506	Spring Washer 1/4" - 1/8"
WNC512	Screw NC5 - 1/2"

#### 3/8" RABBET DEPTH

PART NO.	DESCRIPTION
WR59	Raised Washer 16mm - 5mm
B3-2	Ball Bearing 5/8" - 3/16"
WFS506	Spring Washer 1/4" - 1/8"
WNC512	Screw NC5 - 1/2"

#### 5/16" RABBET DEPTH

PART NO.	DESCRIPTION		
WR59	Raised Washer 16mm - 5mm		
B3-5	Ball Bearing 3/4" - 3/16"		
WFS506	Spring Washer 1/4" - 1/8"		
WNC512	Screw NC5 - 1/2"		

# RABBETING BITS WITH 7 BALL BEARINGS FOR 7 DIFFERENT RABBET DEPTHS

## R2960

WNC512

# TYPICAL ASSEMBLY Cont'd...



# PART CUTTING CUTTING SHANK OVERALL DIAM. EDGE DIAM. LENGTH R2960 (complete set) 1-3/8" 1/2" 1/4" 2"

#### TYPICAL ASSEMBLY

1-3/8"

1/2"

1/2"

2-3/8"

1/2" RABE	BET DEPTH			
PART NO.	DESCRIPTION			
WFS500	Flat Washer 5/16" - 3/16"			
B2	Ball Bearing 3/8" - 3/16"			
WFS506	Spring Washer 1/4" - 1/8"			
WNC512	Screw NC5 - 1/2"			

7	/1	6"	RA	RR	FΤ	DE	PT	н

R2961 (complete set)

PART NO.	DESCRIPTION			
WR58	Raised Washer 1/2" - 3/16"			
B3	Ball Bearing 1/2" - 3/16"			
WFS506	Flat Washer 5/16" - 1/8"			
WNC512	Screw NC5 - 1/2"			

#### 3/8" RABBET DEPTH

PART NO.	DESCRIPTION		
WR59	Raised Washer 16mm - 5mm		
B3-2	Ball Bearing 5/8" - 3/16"		
WFS506	Spring Washer 1/4" - 1/8"		
WNC512	Screw NC5 - 1/2"		

#### 5/16" RABBET DEPTH

PART NO.	DESCRIPTION
WR59	Raised Washer 16mm - 5mm
B3-5	Ball Bearing 3/4" - 3/16"
WFS506	Spring Washer 1/4" - 1/8"
WNC512	Screw NC5 - 1/2"

Typical assembly cont'd...

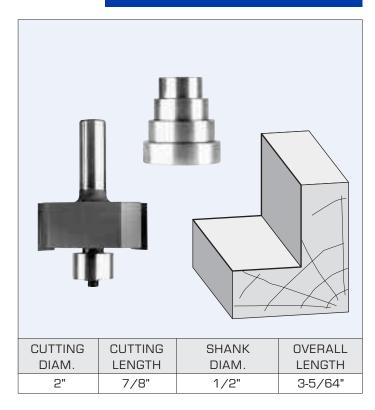
# 1/4" RABBET DEPTH PART NO. DESCRIPTION WR59 Raised Washer 16mm - 5mm B6 Ball Bearing 7/8" - 3/16" WFS506 Spring Washer 1/4" - 1/8"

Screw NC5 - 1/2"

1/8" RABI	BET DEPTH				
PART NO.	DES	CRIPTION			
WR59	Raised Wash	Raised Washer 16mm - 5mm			
B6-2	Ball Bearing 1-1/8" - 3/16"				
WFS506	Spring Washer 1/4" - 1/8"				
WNC512	Screw NC5 -	1/2"			

FLUSH	
PART NO.	DESCRIPTION
WR59	Raised Washer 16mm - 5mm
B8	Ball Bearing 1-3/8" - 3/16"
WFS506	Spring Washer 1/4" - 1/8"
WNC512	Screw NC5 - 1/2"

# MULTI RABBETING ROUTER SETS TWO FLUTES



PART NO.	DESCRIPTION/DEPTH OF RABBET					
R2970	6 piece rabbeting set					
	1/8", 1/4", 3/8", 1/2", 5/8", 3/4"					
R2971	12 piece rabbeting set					
	1/16", 1/8", 3/16", 1/4", 5/16", 3/8",					
	7/16", 1/2", 9/16", 5/8", 11/16", 3/4"					
R2972	17 piece rabbeting set					
	1/16", 1/8", 3/16", 15/64", 1/4", 5/16",					
	23/64", 3/8", 7/16", 15/32", 1/2", 9/16",					
	19/32", 5/8", 11/16", 23/32", 3/4"					

This multi rabbeting set produces rabbet cuts from 1/16" through to 3/4", in 1/16" increments, plus five precision rabbets in 1/64" and 1/32" increments.

#### R2970

# REPLACEMENT PARTS



PART						
NO.	DESCRIPTION/DEPTH OF RABBET					
R2973	Rabbeting bit with two 1/2" bearing					
B3-1	Ball Bearing					
WFS506	Washer					
WRS220	Spacer 2.2mm					
WNC512	Screw					
WRC476	Collar 47.6mm Diam. 1/16" rabbet depth					
WRC444	Collar 44.4mm Diam. 1/8" rabbet depth					
WRC413	Collar 41.3mm Diam. 3/16" rabbet depth					
WRC399	Collar 39.9mm Diam. 15/64" rabbet depth					
WRC381	Collar 38.1mm Diam. 1/4" rabbet depth					
WRC349	Collar 34.9mm Diam. 5/16" rabbet depth					
WRC325	Collar 32.5mm Diam. 23/64" rabbet depth					
WRC317	Collar 31.7mm Diam. 3/8" rabbet depth					
WRC286	Collar 28.6mm Diam. 7/16" rabbet depth					
WRC270	Collar 27.0mm Diam. 15/32" rabbet depth					
WRC254	Collar 25.4mm Diam. 1/2" rabbet depth					
WRC222	Collar 22.2mm Diam. 9/16" rabbet depth					
WRC206	Collar 20.6mm Diam. 19/32" rabbet depth					
WRC190	Collar 19.0mm Diam. 5/8" rabbet depth					
WRC159	Collar 15.9mm Diam. 11/16" rabbet depth					
WRC143	Collar 14.3mm Diam. 23/32" rabbet depth					
B3-1	Bearing 1/2" Diam. 3/4" rabbet depth					

## **ROUNDING OVER BITS W/BALL BEARING GUIDE TWO FLUTES**

## R3020

R3027

R3028

R3029

1-3/8"

1-3/4"

2"

1/2"

5/8"

3/4"

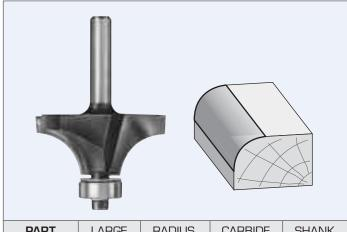
3/8"

1/2"

1/2"

# **PLUNGING**





PART NO.	LARGE DIAM.	RADIUS CARBIDE HEIGHT		SHANK DIAM.
R3000-1	5/8"	1/16"	5/16"	1/4"
R3000-2	3/4"	1/8"	3/8"	1/4"
R3000-3	3/4"	5/32"	5/32" 3/8"	
R3000	7/8"	3/16"	1/2"	1/4"
R3001	1"	1/4"	1/2"	1/4"
R3002	1-1/8"	5/16"	1/2"	1/4"
R3003	1-1/4"	3/8"	5/8"	1/4"
R3004	1-1/2"	1/2"	3/4"	1/4"
R3004-1	1-3/4"	5/8"	7/8"	1/4"
R3005-1	5/8"	1/16"	5/16"	1/2"
R3005-2	3/4"	1/8"	1/8" 3/8"	
R3005-3	3/4"	5/32"	3/8"	1/2"
R3005	7/8"	3/16"	1/2"	1/2"
R3006	1"	1/4"	1/2"	1/2"
R3007	1-1/8"	5/16"	1/2"	1/2"
R3008	1-1/4"	3/8"	5/8"	1/2"
R3009	1-1/2"	1/2"	3/4"	1/2"
R3009-1	1-3/4"	5/8"	7/8"	1/2"
R3010	2"	3/4"	1"	1/2"
R3010-1	2-1/4"	7/8"	1-1/4"	1/2"
R3011	2-1/2"	1"	1-1/4"	1/2"
R3011-1 *	2-3/4"	1-1/8"	1-3/8"	1/2"
R3012 *	3"	1-1/4"	1-1/2"	1/2"
R3012-1 **	3-1/4"	1-3/8"	1-9/16"	1/2"
R3013 **	3-1/2"	1-1/2"	1-3/4"	1/2"

PART	LARGE	RADIUS	SMALL	CARBIDE	SHANK	
NO.	DIAM.		DIAM.	HEIGHT	DIAM.	
R3020-1	3/8"	1/8"	1/8"	5/16"	1/4"	
R3020	5/8"	3/16"	1/4"	5/16"	1/2"	
R3021	3/4"	1/4"	1/4"	1/2"	1/4"	
R3022	3/4"	1/4"	1/4"	1/2"	1/2"	
R3023	7/8"	5/16"	1/4"	9/16"	1/4"	
R3024	7/8"	5/16"	1/4"	9/16"	1/2"	
R3025	1"	3/8"	1/4"	5/8"	1/4"	
R3026	1"	3/8"	1/4"	5/8"	1/2"	

1"

1-1/4"

1-7/16"

1/2"

1/2"

1/2"

Max. RPM 18,000 Max. RPM 16,000

#### Replacement Parts

Ball Bearing B3 Spring Washer WFS506

Washer WR58 Screw WNC538

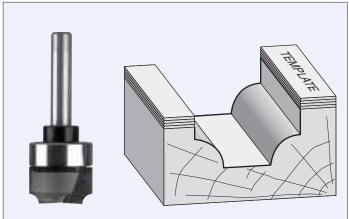
# CORNER ROUNDING BITS PLUNGE TYPE WITH CENTER BALL BEARING

## R3100

## BEADING BITS

# The state of the s

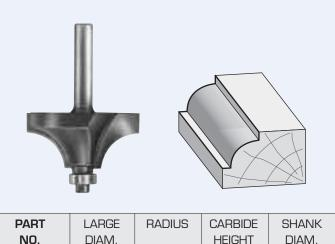
#### WITH BALL BEARING GUIDE



	PART	LARGE	RADIUS	SMALL	CARBIDE	SHANK
	NO.	DIAM.		DIAM.	HEIGHT	DIAM.
	R3030 (A)	1/2"	1/8"	1/4"	3/8"	1/4"
	R3032 (B)	3/4"	1/8"	1/2"	3/8"	1/4"
	R3034 (C)	7/8"	5/16"	1/2"	1/2"	1/4"
	R3036 (D)	1-1/8"	5/16"	1/2"	9/16"	1/2"

#### Replacement Parts

(A) Ball Bearing B3-1	Lock ring WO1	Screw WNC525
(B) Ball Bearing B4	Lock ring WO1	Screw WNC525
(C) Ball Bearing B5	Lock ring WO1	Screw WNC525
(D) Ball Bearing B6-4	Lock ring WO3	Screw WNC518



PART NO.	LARGE DIAM.	RADIUS	CARBIDE HEIGHT	SHANK DIAM.
		4 /4 0"		
R3100-1	5/8"	1/16"	5/16"	1/4"
R3100-2	3/4"	1/8"	3/8"	1/4"
R3100-3	3/4"	5/32"	3/8"	1/4"
R3100	7/8"	3/16"	1/2"	1/4"
R3101	1"	1/4"	1/2"	1/4"
R3102	1-1/8"	5/16"	1/2"	1/4"
R3103	1-1/4"	3/8"	5/8"	1/4"
R3104	1-1/2"	1/2"	3/4"	1/4"
R3105-1	5/8"	1/16"	5/16"	1/2"
R3105-2	3/4"	1/8"	3/8"	1/2"
R3105-3	3/4"	5/32"	3/8"	1/2"
R3105	7/8"	3/16"	1/2"	1/2"
R3106	1"	1/4"	1/2"	1/2"
R3107	1-1/8"	5/16"	1/2"	1/2"
R3108	1-1/4"	3/8"	5/8"	1/2"
R3109	1-1/2"	1/2"	3/4"	1/2"
R3109-1	1-3/4"	5/8"	7/8"	1/2"
R3110	2"	3/4"	1"	1/2"
R3111	2-1/4"	7/8"	1-1/4"	1/2"
R3112	2-1/2"	1"	1-1/4"	1/2"
R3112-1 *	2-3/4"	1-1/8"	1-3/8"	1/2"
R3113 *	3"	1-1/4"	1-1/2"	1/2"
R3113-1 * *	3-1/4"	1-3/8"	1-9/16"	1/2"
R3114 **	3-1/2"	1-1/2"	1-3/4"	1/2"

\* Max. RPM 18,000\* \* Max. RPM 16,000

#### Replacement Parts

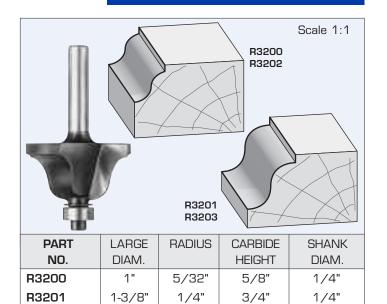
Ball Bearing B2 Spring Washer WFS506 Washer WFS500 Screw WNC538

#### **ROMAN OGEE BITS** WITH BALL BEARING GUIDE

## R3310

BEVEL TRIM BITS WITH

BALL BEARING GUIDE THREE FLUTES



Replacement Parts

Ball Bearing B1

1"

1-3/8"

Spring Washer WFS504 Washer WR12 Screw WNC338

5/32"

1/4"

5/8"

3/4"

1/2"

1/2"

#### R3310 R3311 R3312 R3313 DEGREE CARBIDE **PART** CUTTING SHANK **OVERALL** BEVEL **HEIGHT** NO. DIAM. DIAM. **LENGTH** R3310 1/4" 3/4" 10° 3/8" 1-7/8" R3311 13/16" 15° 3/8" 1/4" 1-7/8" R3312 15/16" 25° 3/8" 1/4" 1-7/8"

Replacement Parts

1-7/16"

Ball Bearing B3-4

1/4"

1-7/8"

3/8"

Washer WR59 Screw WNC538 Spring Washer WFS506

45°

R3300

R3202

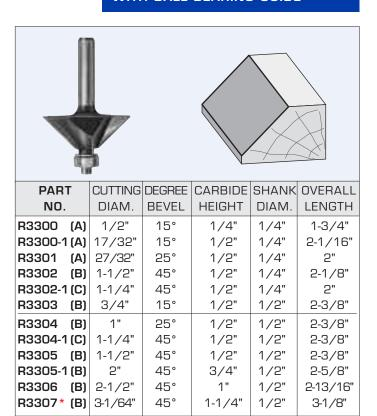
R3203

#### **CHAMFER BITS** WITH BALL BEARING GUIDE

## R3320

R3313

#### BEVEL TRIM BITS WITH BALL **BEARING GUIDE TWO FLUTES**



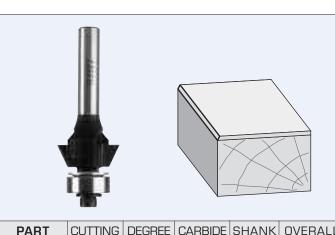
#### Replacement Parts

(A) Ball bearing B2 Washer WFS500 Spr. Wshr. WFS506 Screw WNC 538

(B) Ball bearing B3 Washer WR58 Spr. Wshr. WFS506

Screw WNC538

\* Max. RPM 18,000 (C) Ball bearing B1 Washer WR58 Spr. Wshr. WFS506 Screw WNC538



PART	CUTTING	DEGREE	CARBIDE	SHANK	OVERALL
NO.	DIAM.	BEVEL	HEIGHT	DIAM.	LENGTH
R3320 (B)	1/2"	O°	1/4"	1/4"	2-1/8"
R3321 (B)	5/8"	15°	1/4"	1/4"	2-1/8"
R3322 (B)	3/4"	25°	1/4"	1/4"	2-1/8"
R3323 (B)	1"	45°	1/4"	1/4"	2-1/8"
R3324 (A)	1"	15°	3/8"	1/4"	2"
R3325 (C)	5/8"	15°	1/2"	1/4"	2"

#### Replacement Parts

(A) Ball Bearing B4 (B) Ball Bearing B3 Washer WR58

(C) Ball Bearing B1 Washer WR12 Spring Washer WFS508 Screw WNF1012 Spring Washer WFS506 Screw WNC538

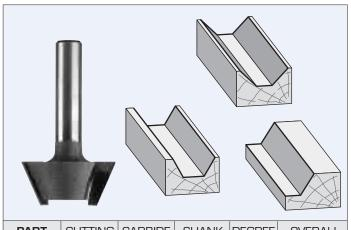
Spring Washer WFS504 Screw WNC338

# BEVEL BITS PLUNGE TYPE TWO FLUTES

## R3500

#### **BALL BEARING**

#### FLUSH TRIMMING BITS THREE FLUTES

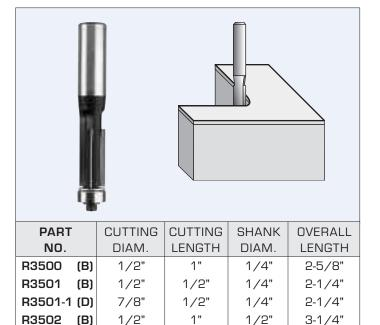


PART	CUTTING	CARBIDE	SHANK	DEGREE	OVERALL
NO.	DIAM.	HEIGHT	DIAM.	BEVEL	LENGTH
R3330-1	9/16"	5/8"	1/4"	10°	1-3/4"
R3330-2	1/2"	1/2"	1/4"	15°	2"
R3330	7/8"	3/8"	1/4"	23°	1-5/8"
R3331	1"	3/8"	1/4"	30°	1-5/8"
R3332	1-3/8"	3/8"	1/4"	45°	1-5/8"

## R3400

# BALL BEARING FLUSH TRIMMING BITS TWO FLUTES

PART	CUTTING	CUTTING	SHANK	OVERALL
NO.	DIAM.	LENGTH	DIAM.	LENGTH
R3400-1 (E)	1/4"	1/2"	1/4"	2"
R3400-2 (E)	1/4"	1"	1/4"	2-1/2"
R3400 (A)	3/8"	1"	1/4"	2-5/8"
R3401 (A)	3/8"	1/2"	1/4"	2-1/4"
R3402 (B)	1/2"	1"	1/4"	2-5/8"
R3403 (B)	1/2"	1/2"	1/4"	2-1/4"
R3403-1 (C)	5/8"	5/8"	1/4"	2-1/4"
R3404 (B)	1/2"	1"	3/8"	2-3/4"
R3404-1 (B)	1/2"	1/2"	1/2"	2-3/4"
R3405 (B)	1/2"	1"	1/2"	3-1/4"
R3407 (B)	1/2"	1-1/2"	1/2"	3-7/8"
R3408 (B)	1/2"	2"	1/2"	4-1/4"
R3409 (F)	3/4"	1"	1/2"	3"



#### Replacement Parts for R3400 to R3504

1/2"

1/2"

(A) Ball Bearing B2(C) Ball Bearing B3-4(E) Ball Bearing B01(B) Ball Bearing B3(D) Ball Bearing B4-1(F) Ball Bearing B4

1/2"

1-1/2"

## R3510

R3503

R3504

(B)

(B)

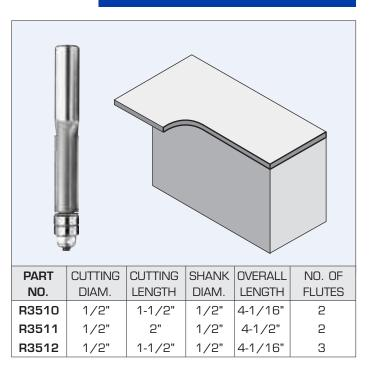
# FLUSH TRIM BITS WITH DOUBLE BALL BEARING GUIDE TWO FLUTES

1/2"

1/2"

2-3/4"

3-7/8"



#### Replacement Parts

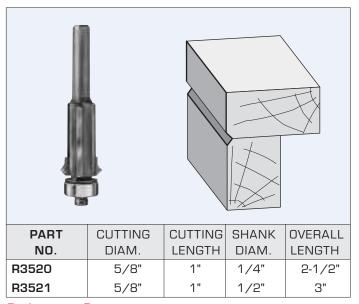
Ball Bearing B3 Nut WN1024 Washer WR58 Spring Washer WFS508

# FLUSH TRIM "V" GROOVE BITS WITH BALL BEARING GUIDE

## R3609

# FOUR WING CUTTERS ONLY



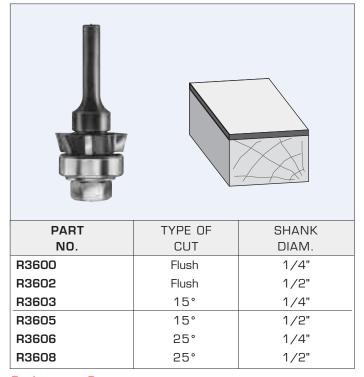


#### Replacement Parts

Ball Bearing B3 Spring Washer WFS506 Washer WR58 Screw WNC538

## R3600

# FOUR WING CUTTER ASSEMBLY



#### Replacement Parts

Ball Bearing B5 Arbor 1/4" Shank AR14 Nut only WNF516 Arbor 3/8" Shank AR13 Arbor 1/2" Shank AR12 Spring Washer WF608

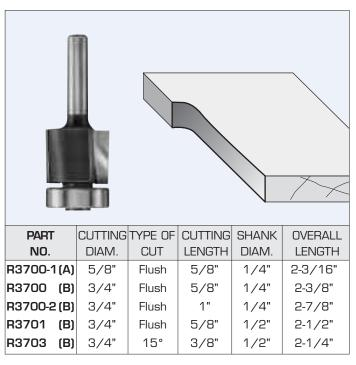
0	0	-	
7		4	
PART	CUTTING	TYPE OF	CARBIDE
PART NO.	CUTTING DIAM.	TYPE OF CUT	CARBIDE HEIGHT
NO.	DIAM.	CUT	HEIGHT

#### HELIX LAMINATE TRIM BITS

## R3840

#### **BEVEL TRIM BITS**





#### **PART CUTTING** SHANK **OVERALL DEGREE BEVEL LENGTH** LENGTH NO. DIAM. 7° R3840 1/2" 1/4" 2" R3841 2" 15° 1/2" 1/4" R3842 15° 1/2" 1/2" 2" R3843 25° 1/2" 1/4" 2" R3844 25° 1/2" 1/2" 2"

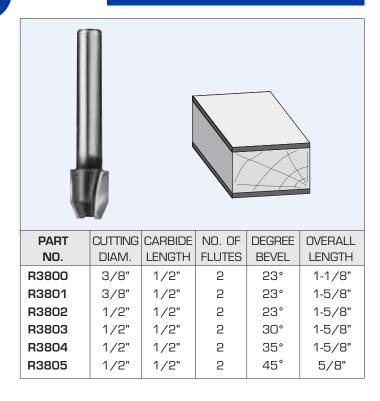
#### Replacement Parts

(A) Ball Bearing B3-3 Screw W103214

(B) Ball Bearing B4 Washer WFS500 Screw WNF1012

R3800

#### 1/4" SHANK COMBINATION BEVEL & FLUSH LAMINATE TRIM BITS

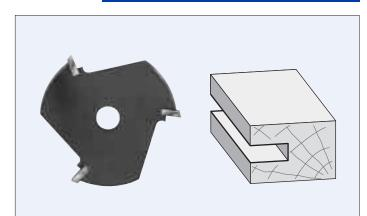


# SLOTTING CUTTERS ONLY 1-7/8" DIAMETER

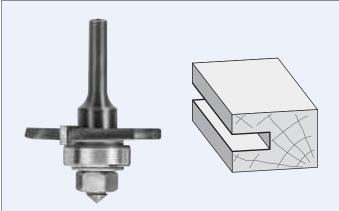
#### R4120

# SLOTTING CUTTER ASSEMBLY





PART NO.         KERF (inch)         KERF (mm)         NO.           R3900         1/16"         1.6         2           R3900-1         .065"         1.65         2           R3900-3         .075"         1.9         2           R3901         5/64"         1.98         2           R3902         3/32"         2.4         2           R3902-1         .110"         2.8         2           R3903-1         .18"         3.2         2           R3903-1         5/32"         4.0         2           R3903-2         3/16"         4.8         2           R3904         1/4"         6.35         2           R4000A         .055"         1.4         3           R4000         1/16"         1.6         3           R4000-1         .065"         1.65         3           R4001         .070"         1.8         3           R4002-1         .085"         2.16         3           R4003-1         .10"         2.8         3           R4003-1         .10"         2.8         3           R4005-A         .140"         3.6         3				
R3900       1/16"       1.6       2         R3900-1       .065"       1.65       2         R3901       5/64"       1.98       2         R3902       3/32"       2.4       2         R3902-1       .110"       2.8       2         R3903-1       .18"       3.2       2         R3903-2       3/16"       4.8       2         R3904       1/4"       6.35       2         R4000A       .055"       1.4       3         R4000-1       .065"       1.65       3         R4001       .070"       1.8       3         R4002-1       .085"       2.16       3         R4003-1       .085"       2.16       3         R4003-1       .110"       2.8       3         R4005-1       .085"       2.4       3         R4005-1       .5/32"       4.0       3         R4005-1       5/32"       4.0       3         R4005-1       5/32"       4.0       3         R4005-1       5/32"       4.0       3         R4006       3/16"       4.8       3         R4007       1/4"       6.	PART	KERF	KERF	NO.
R3900-1       .065"       1.65       2         R3901       5/64"       1.98       2         R3902       3/32"       2.4       2         R3902-1       .110"       2.8       2         R3903       1/8"       3.2       2         R3903-1       5/32"       4.0       2         R3903-2       3/16"       4.8       2         R3904       1/4"       6.35       2         R4000A       .055"       1.4       3         R4000       1/16"       1.6       3         R4000-1       .065"       1.65       3         R4001       .070"       1.8       3         R4002-1       .075"       1.9       3         R4002-1       .085"       2.16       3         R4003-1       .110"       2.8       3         R4003-1       .110"       2.8       3         R4005-1       .5/32"       4.0       3         R4005-1       5/32"       4.0       3         R4005-1       5/32"       4.0       3         R4006       3/16"       4.8       3         R4007       1/4"       6.35<	NO.	(inch)	(mm)	WINGS
R3900-3       .075"       1.9       2         R3901       5/64"       1.98       2         R3902       3/32"       2.4       2         R3902-1       .110"       2.8       2         R3903       1/8"       3.2       2         R3903-1       5/32"       4.0       2         R3903-2       3/16"       4.8       2         R3904       1/4"       6.35       2         R4000A       .055"       1.4       3         R4000       1/16"       1.6       3         R4000       1/16"       1.6       3         R4001       .070"       1.8       3         R4001       .070"       1.8       3         R4002-1       .085"       2.16       3         R4003-1       .110"       2.8       3         R4003-1       .110"       2.8       3         R4005-1       .140"       3.6       3         R4005-1       5/32"       4.0       3         R4005-1       5/32"       4.0       3         R4006       3/16"       4.8       3         R4007       1/4"       6.35	R3900	1/16"	1.6	2
R3901       5/64"       1.98       2         R3902       3/32"       2.4       2         R3902-1       .110"       2.8       2         R3903       1/8"       3.2       2         R3903-1       5/32"       4.0       2         R3903-2       3/16"       4.8       2         R3904       1/4"       6.35       2         R4000A       .055"       1.4       3         R4000       1/16"       1.6       3         R4000-1       .065"       1.65       3         R4001       .070"       1.8       3         R4002-1       .075"       1.9       3         R4003-1       .085"       2.16       3         R4003-1       .110"       2.8       3         R4005-1       .140"       3.6       3         R4005-1       .5/32"       4.0       3         R4005-1       5/32"       4.0       3         R4006       3/16"       4.8       3         R4007       1/4"       6.35       3         R4100       1/16"       1.6       4         R4101       .070"       1.8	R3900-1	.065"	1.65	2
R3902         3/32"         2.4         2           R3902-1         .110"         2.8         2           R3903         1/8"         3.2         2           R3903-2         3/16"         4.8         2           R3904         1/4"         6.35         2           R4000A         .055"         1.4         3           R4000         1/16"         1.6         3           R4000-1         .065"         1.65         3           R4001         .070"         1.8         3           R4001         .075"         1.9         3           R4002-1         .085"         2.16         3           R4003-1         .10"         2.8         3           R4003-1         .110"         2.8         3           R4005-1         .140"         3.6         3           R4005-1         5/32"         4.0         3           R4006-1         3/16"         4.8         3           R4007-1         1.4"         6.35         3           R4100         1/16"         1.6         4           R4101         .070"         1.8         4           R4102 </th <th>R3900-3</th> <th>.075"</th> <th>1.9</th> <th>2</th>	R3900-3	.075"	1.9	2
R3902-1         .110"         2.8         2           R3903         1/8"         3.2         2           R3903-1         5/32"         4.0         2           R3903-2         3/16"         4.8         2           R3904         1/4"         6.35         2           R4000A         .055"         1.4         3           R4000         1/16"         1.6         3           R4000-1         .065"         1.65         3           R4001         .070"         1.8         3           R4001         .070"         1.8         3           R4002         5/64"         1.98         3           R4002-1         .085"         2.16         3           R4003-1         .110"         2.8         3           R4003-1         .110"         2.8         3           R4005-1         1/8"         3.2         3           R4005-1         5/32"         4.0         3           R4006         3/16"         4.8         3           R4007         1/4"         6.35         3           R4100         1/16"         1.6         4           R4101 <th>R3901</th> <th>5/64"</th> <th>1.98</th> <th>2</th>	R3901	5/64"	1.98	2
R3903       1/8"       3.2       2         R3903-1       5/32"       4.0       2         R3903-2       3/16"       4.8       2         R3904       1/4"       6.35       2         R4000A       .055"       1.4       3         R4000       1/16"       1.6       3         R4000-1       .065"       1.65       3         R4001       .070"       1.8       3         R4001-1       .075"       1.9       3         R4002-1       .085"       2.16       3         R4003-1       .085"       2.16       3         R4003-1       .110"       2.8       3         R4005-1       1/8"       3.2       3         R4005-1       5/32"       4.0       3         R4006-1       5/32"       4.0       3         R4007-1       1/4"       6.35       3         R4100-1       1/6"       1.6       4         R4101       .070"       1.8       4         R4102       .080"       2.0       4         R4103       3/32"       2.4       4         R4104       1/8"       3.2	R3902	3/32"	2.4	2
R3903-1       5/32"       4.0       2         R3903-2       3/16"       4.8       2         R3904       1/4"       6.35       2         R4000A       .055"       1.4       3         R4000       1/16"       1.6       3         R4000-1       .065"       1.65       3         R4001       .070"       1.8       3         R4001-1       .075"       1.9       3         R4002       5/64"       1.98       3         R4003       3/32"       2.4       3         R4003-1       .110"       2.8       3         R4005-1       .18"       3.2       3         R4005-1       5/32"       4.0       3         R4006       3/16"       4.8       3         R4007       1/4"       6.35       3         R4100       1/16"       1.6       4         R4101       .070"       1.8       4         R4103       3/32"       2.4       4         R4104       1/8"       3.2       4         R4105       3/16"       4.8       4	R3902-1	.110"	2.8	2
R3903-2       3/16"       4.8       2         R3904       1/4"       6.35       2         R4000A       .055"       1.4       3         R4000       1/16"       1.6       3         R4000-1       .065"       1.65       3         R4001       .070"       1.8       3         R4001-1       .075"       1.9       3         R4002-1       .085"       2.16       3         R4003-1       .085"       2.16       3         R4003-1       .110"       2.8       3         R4005-1       1/8"       3.2       3         R4005-1       5/32"       4.0       3         R4006-1       5/32"       4.0       3         R4007-1/4"       6.35       3         R4100-1/16"       1.6       4         R4101-1       .070"       1.8       4         R4102-1       .080"       2.0       4         R4103-3/32"       2.4       4         R4104-1/8"       3.2       4         R4105-3/16"       4.8       4	R3903	1/8"	3.2	2
R3904         1/4"         6.35         2           R4000A         .055"         1.4         3           R4000         1/16"         1.6         3           R4000-1         .065"         1.65         3           R4001         .070"         1.8         3           R4001-1         .075"         1.9         3           R4002         5/64"         1.98         3           R4002-1         .085"         2.16         3           R4003-1         .085"         2.4         3           R4003-1         .110"         2.8         3           R4005-1         1/8"         3.2         3           R4005-A         .140"         3.6         3           R4005-1         5/32"         4.0         3           R4006         3/16"         4.8         3           R4007         1/4"         6.35         3           R4100         1/16"         1.6         4           R4101         .070"         1.8         4           R4102         .080"         2.0         4           R4103         3/32"         2.4         4           R4104 <th>R3903-1</th> <th>5/32"</th> <th>4.0</th> <th>2</th>	R3903-1	5/32"	4.0	2
R4000A       .055"       1.4       3         R4000       1/16"       1.6       3         R4000-1       .065"       1.65       3         R4001       .070"       1.8       3         R4001-1       .075"       1.9       3         R4002       5/64"       1.98       3         R4002-1       .085"       2.16       3         R4003       3/32"       2.4       3         R4003-1       .110"       2.8       3         R4005       1/8"       3.2       3         R4005-A       .140"       3.6       3         R4005-1       5/32"       4.0       3         R4006       3/16"       4.8       3         R4007       1/4"       6.35       3         R4100       1/16"       1.6       4         R4101       .070"       1.8       4         R4103       3/32"       2.4       4         R4104       1/8"       3.2       4         R4105       3/16"       4.8       4	R3903-2	3/16"	4.8	2
R4000       1/16"       1.6       3         R4000-1       .065"       1.65       3         R4001       .070"       1.8       3         R4001-1       .075"       1.9       3         R4002       5/64"       1.98       3         R4002-1       .085"       2.16       3         R4003       3/32"       2.4       3         R4003-1       .110"       2.8       3         R4005       1/8"       3.2       3         R4005-A       .140"       3.6       3         R4005-1       5/32"       4.0       3         R4006       3/16"       4.8       3         R4007       1/4"       6.35       3         R4100       1/16"       1.6       4         R4101       .070"       1.8       4         R4102       .080"       2.0       4         R4103       3/32"       2.4       4         R4104       1/8"       3.2       4         R4105       3/16"       4.8       4	R3904	1/4"	6.35	2
R4000-1       .065"       1.65       3         R4001       .070"       1.8       3         R4001-1       .075"       1.9       3         R4002       5/64"       1.98       3         R4002-1       .085"       2.16       3         R4003       3/32"       2.4       3         R4003-1       .110"       2.8       3         R4005       1/8"       3.2       3         R4005-A       .140"       3.6       3         R4005-1       5/32"       4.0       3         R4006       3/16"       4.8       3         R4007       1/4"       6.35       3         R4100       1/16"       1.6       4         R4101       .070"       1.8       4         R4102       .080"       2.0       4         R4103       3/32"       2.4       4         R4104       1/8"       3.2       4         R4105       3/16"       4.8       4	R4000A	.055"	1.4	3
R4001       .070"       1.8       3         R4001-1       .075"       1.9       3         R4002       5/64"       1.98       3         R4002-1       .085"       2.16       3         R4003       3/32"       2.4       3         R4003-1       .110"       2.8       3         R4005       1/8"       3.2       3         R4005-A       .140"       3.6       3         R4005-1       5/32"       4.0       3         R4006       3/16"       4.8       3         R4007       1/4"       6.35       3         R4100       1/16"       1.6       4         R4101       .070"       1.8       4         R4102       .080"       2.0       4         R4103       3/32"       2.4       4         R4104       1/8"       3.2       4         R4105       3/16"       4.8       4	R4000	1/16"	1.6	3
R4001-1       .075"       1.9       3         R4002       5/64"       1.98       3         R4002-1       .085"       2.16       3         R4003       3/32"       2.4       3         R4003-1       .110"       2.8       3         R4005       1/8"       3.2       3         R4005-A       .140"       3.6       3         R4005-1       5/32"       4.0       3         R4006       3/16"       4.8       3         R4007       1/4"       6.35       3         R4100       1/16"       1.6       4         R4101       .070"       1.8       4         R4102       .080"       2.0       4         R4103       3/32"       2.4       4         R4104       1/8"       3.2       4         R4105       3/16"       4.8       4	R4000-1	.065"	1.65	3
R4002       5/64"       1.98       3         R4002-1       .085"       2.16       3         R4003       3/32"       2.4       3         R4003-1       .110"       2.8       3         R4005       1/8"       3.2       3         R4005-A       .140"       3.6       3         R4005-1       5/32"       4.0       3         R4006       3/16"       4.8       3         R4007       1/4"       6.35       3         R4100       1/16"       1.6       4         R4101       .070"       1.8       4         R4102       .080"       2.0       4         R4103       3/32"       2.4       4         R4104       1/8"       3.2       4         R4105       3/16"       4.8       4	R4001	.070"	1.8	3
R4002-1       .085"       2.16       3         R4003       3/32"       2.4       3         R4003-1       .110"       2.8       3         R4005       1/8"       3.2       3         R4005-A       .140"       3.6       3         R4005-1       5/32"       4.0       3         R4006       3/16"       4.8       3         R4007       1/4"       6.35       3         R4100       1/16"       1.6       4         R4101       .070"       1.8       4         R4102       .080"       2.0       4         R4103       3/32"       2.4       4         R4104       1/8"       3.2       4         R4105       3/16"       4.8       4	R4001-1	.075"	1.9	3
R4003       3/32"       2.4       3         R4003-1       .110"       2.8       3         R4005       1/8"       3.2       3         R4005-A       .140"       3.6       3         R4005-1       5/32"       4.0       3         R4006       3/16"       4.8       3         R4007       1/4"       6.35       3         R4100       1/16"       1.6       4         R4101       .070"       1.8       4         R4102       .080"       2.0       4         R4103       3/32"       2.4       4         R4104       1/8"       3.2       4         R4105       3/16"       4.8       4	R4002	5/64"	1.98	3
R4003-1       .110"       2.8       3         R4005       1/8"       3.2       3         R4005-A       .140"       3.6       3         R4005-1       5/32"       4.0       3         R4006       3/16"       4.8       3         R4007       1/4"       6.35       3         R4100       1/16"       1.6       4         R4101       .070"       1.8       4         R4102       .080"       2.0       4         R4103       3/32"       2.4       4         R4104       1/8"       3.2       4         R4105       3/16"       4.8       4	R4002-1	.085"	2.16	3
R4005     1/8"     3.2     3       R4005-A     .140"     3.6     3       R4005-1     5/32"     4.0     3       R4006     3/16"     4.8     3       R4007     1/4"     6.35     3       R4100     1/16"     1.6     4       R4101     .070"     1.8     4       R4102     .080"     2.0     4       R4103     3/32"     2.4     4       R4104     1/8"     3.2     4       R4105     3/16"     4.8     4	R4003	3/32"	2.4	3
R4005-A       .140"       3.6       3         R4005-1       5/32"       4.0       3         R4006       3/16"       4.8       3         R4007       1/4"       6.35       3         R4100       1/16"       1.6       4         R4101       .070"       1.8       4         R4102       .080"       2.0       4         R4103       3/32"       2.4       4         R4104       1/8"       3.2       4         R4105       3/16"       4.8       4	R4003-1	.110"	2.8	3
R4005-1       5/32"       4.0       3         R4006       3/16"       4.8       3         R4007       1/4"       6.35       3         R4100       1/16"       1.6       4         R4101       .070"       1.8       4         R4102       .080"       2.0       4         R4103       3/32"       2.4       4         R4104       1/8"       3.2       4         R4105       3/16"       4.8       4	R4005	1/8"	3.2	3
R4006     3/16"     4.8     3       R4007     1/4"     6.35     3       R4100     1/16"     1.6     4       R4101     .070"     1.8     4       R4102     .080"     2.0     4       R4103     3/32"     2.4     4       R4104     1/8"     3.2     4       R4105     3/16"     4.8     4	R4005-A	.140"	3.6	3
R4007     1/4"     6.35     3       R4100     1/16"     1.6     4       R4101     .070"     1.8     4       R4102     .080"     2.0     4       R4103     3/32"     2.4     4       R4104     1/8"     3.2     4       R4105     3/16"     4.8     4	R4005-1	5/32"	4.0	3
R4100     1/16"     1.6     4       R4101     .070"     1.8     4       R4102     .080"     2.0     4       R4103     3/32"     2.4     4       R4104     1/8"     3.2     4       R4105     3/16"     4.8     4	R4006	3/16"	4.8	3
R4101     .070"     1.8     4       R4102     .080"     2.0     4       R4103     3/32"     2.4     4       R4104     1/8"     3.2     4       R4105     3/16"     4.8     4	R4007	1/4"	6.35	3
R4102     .080"     2.0     4       R4103     3/32"     2.4     4       R4104     1/8"     3.2     4       R4105     3/16"     4.8     4	R4100	1/16"	1.6	4
R4103     3/32"     2.4     4       R4104     1/8"     3.2     4       R4105     3/16"     4.8     4	R4101	.070"	1.8	4
R4104 1/8" 3.2 4 R4105 3/16" 4.8 4	R4102	.080"	2.0	4
<b>R4105</b> 3/16" 4.8 4	R4103	3/32"	2.4	4
	R4104	1/8"	3.2	4
<b>B4106</b> 1/4" 6.35 4	R4105	3/16"	4.8	4
.,	R4106	1/4"	6.35	4



2 WING	3 WING	KERF	KERF
PART NO.	PART NO.	(inch)	(mm)
R4120	R4140	1/16"	1.6
R4121	R4141	.065"	1.65
N/A	R4141-1	.070"	1.8
R4121-2	R4141-2	.075"	1.9
R4122	R4142	5/64"	1.98
N/A	R4143	.085"	2.16
R4124	R4144	3/32"	2.4
R4125	R4145	.110"	2.8
R4126	R4146	1/8"	3.2
N/A	R4147	.140"	3.6
R4128	R4148	5/32"	4.0
R4130	R4150	3/16"	4.8
R4132	R4152	1/4"	6.35

#### Note:

Assemblies available with 1/4", 3/8" and 1/2" shank sizes. To indicate shank diameter when ordering, add following numbers at the end of tool part number: NO. 14 for 1/4" shank

NO. 12 for 1/2" shank NO. 13 for 3/8" shank

All above use Ball Bearing Part No. B5



# ARBOR FOR CNC ROUTERS





PART	OUTSIDE	INSIDE	THICKNESS
NO.	DIAM.	DIAM.	7 (0 41
B01	1/4"	1/8"	7/64"
B1	3/8"	1/8"	5/32"
B2	3/8"	3/16"	1/8"
B2-1	1/2"	1/8"	11/64"
B3	1/2"	3/16"	5.0mm
B3-1	1/2"	1/4"	3/16"
B3-1A	14mm	7.0mm	5.0mm
B3-1B	14mm	8.0mm	4.0mm
B3-2	5/8"	3/16"	5.0mm
B3-3	5/8"	1/4"	5.0mm
B3-4	16mm	5.0mm	5.0mm
B3-4A	16mm	8.0mm	5.0mm
B3-5	3/4"	3/16"	3/16"
B3-6	19mm	6.0mm	6.0mm
B4	3/4"	1/4"	9/32"
B4-1A	3/4"	1/2"	5/32"
B4-1	22mm	7.0mm	7.0mm
B5	7/8"	5/16"	7.0mm
	(22.20mm)	(7.94mm)	
B6	7/8"	3/16"	6.6mm
B6-1	26mm	10mm	8.0mm
B6-1A	1"	15mm	5.5mm
B6-2	1-1/8"	3/16"	6.6mm
B6-3	28mm	8.0mm	9.0mm
B6-4	1-1/8"	1/2"	5/16"
B6-4A	1-7/32"	5/16"	8.6mm
B6-5	1-1/4"	15mm	8.5mm
B6-5A	1-1/4"	8.0mm	5.0mm
B6-6	1-5/16"	5/16"	8.6mm
B7	35mm	15mm	11.0mm
B8	1-3/8"	3/16"	6.6mm
B10	1-1/2"	15mm	8.5mm
B12	2"	15mm	12.5mm



#### Arbor includes:

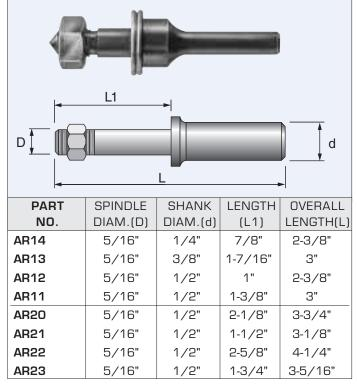
2 Washers 1.0mm WF608

1 Screw WNF1012

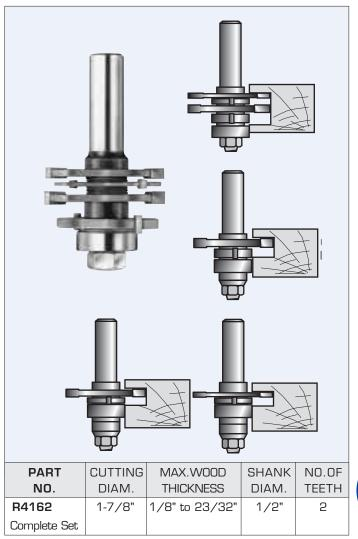
- 1 Washer O.5mm WF606
- 1 Raised Washer WR59

#### **AR14**

# ARBORS - ROUTER CUTTER ARBORS WITH NUT & WASHER



For Additional Replacement Parts see pages F88 to F90



- Multi-purpose cutter set with four cutters and bearing guide enables you to cut grooves and dados from 1/8" to 23/32" wide, in increments of 0.1mm (0.004")
- Tongue and groove can also be achieved with proper set-up

#### STANDARD SET CONSISTS OF:

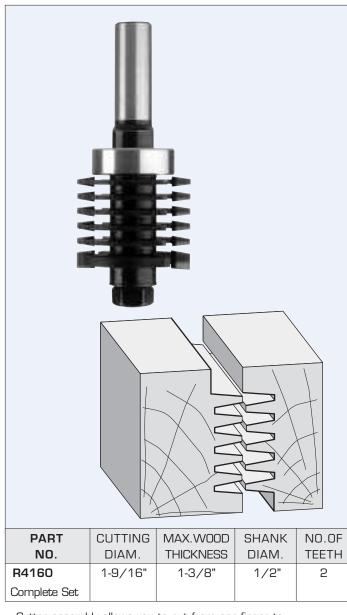
#### FOUR SINGLE CUTTERS MARKED:

A - width 1/8" (3.2mm)	R3903
B - width 5/32" (4.0mm)	R3903-1
C - width 3/16" (4.8mm)	R3903-2
D - width 1/4" (6.35mm)	R3904
Arbor with nut (1 piece)	AR11
Ball bearing	B5

#### SPACERS, WASHERS AND SHIMS:

Spacer 6.0mm (3 pieces)	WF618
Spacer 1.0mm (5 pieces)	WF608
Shim 0.5mm (4 pieces)	WF606
Shim 0.1mm (10 pieces)	WF604

All washers and shims are 5/8" diam. x 5/16" bore. A full 3/4" cut can be achieved using one additional cutter 5/32" width (cutter B) R3903-1 (sold separately)



Cutter assembly allows you to cut from one-finger to
five-fingers in one pass and above five-fingers in multiple passes

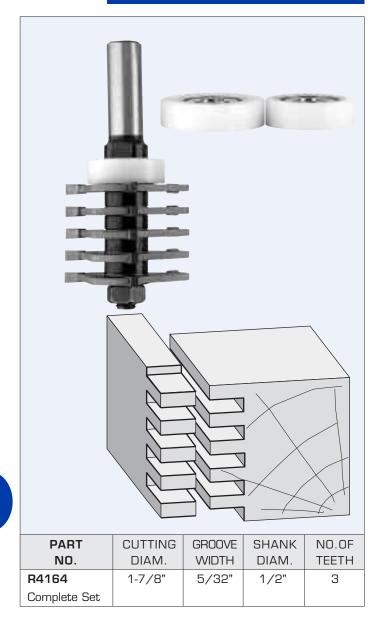
- Both cuts are performed with same router setting. Simply turn over the counter-cut for a perfect fit (see diagram)
- Cutters feature European style "Chip Breakers" allowing for a safer cut

#### STANDARD SET CONSISTS OF:

Arbor with nut (1piece) Ball bearing (1piece) Finger joint cutter (5 pieces) Straight cutter (1 piece) Spacer 3.4mm (6 pieces) Washer 1.0mm (2 pieces)	AR20 B6-3 R4160-1 R4160-2 WF612 WF608
Shim 0.5mm (1 piece)	WF606
Shim 0.1mm (10 pieces)	WF604

#### **"BOX JOINT" SLOTTING CUTTER SET THREE WINGS**

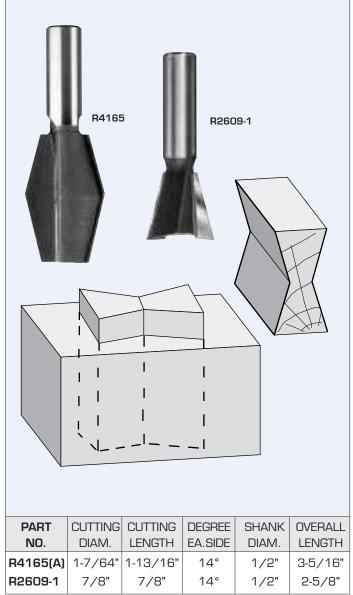




- New "Box Joint" cutter set is ideally suited for producing instrument cases, jewelry boxes, drawers, etc.
- Maximum material width 1-9/16"
- Three ball bearing guides offer alternative cutting depths
- Each set is supplied with an instruction sheet

#### STANDARD SET CONSISTS OF:

Cutters (5 pieces)	R4005-1
Arbor and nut (1 piece)	AR2O
Washer (1 piece)	WR59
Spacer 5.5mm (4 pieces)	WF616
Spacer 1.0mm (1 piece)	WF608
Shim 0.5mm (1 piece)	WF606
Super glide bearing 28mm (1 piece)	B28
Super glide bearing 29mm (1 piece)	B32
Super glide bearing 34mm (1 piece)	B34



(A) Above bit can be used with other Dovetail bits R2602, R2606, R2608-1, R2610 (page F15)

R4169

1-1/4"

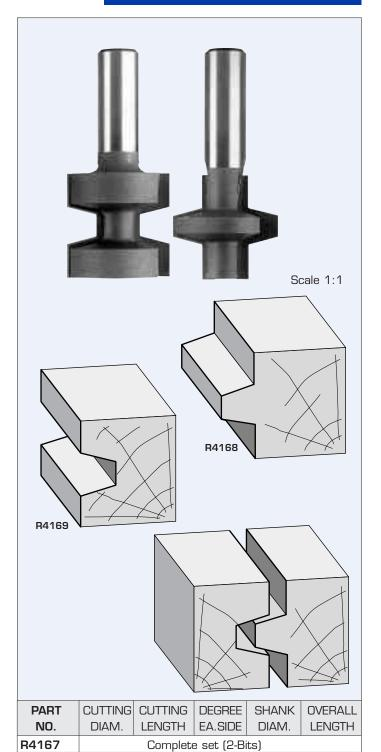
1-1/4"

1-1/4"

1-1/4"

# BEVEL GLUE JOINT BITS TWO FLUTES



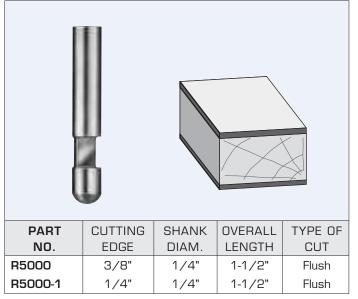


15°

15°

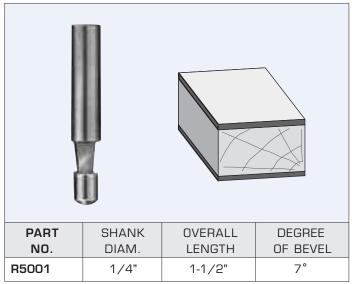
1/2"

1/2"



## R5001

# BEVEL TRIMMER 1/4" CUTTING EDGE SOLID CARBIDE



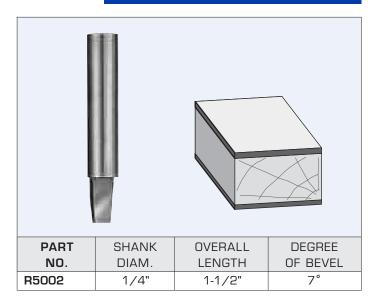
2-3/4"

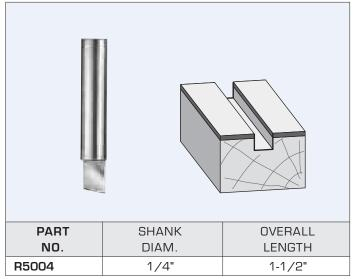
2-3/4"

## FLUSH & BEVEL TRIMMER 3/8" CUTTING EDGE SOLID CARBIDE

RIP & SLOTTING BITS

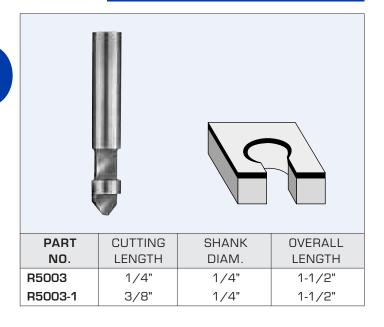
3/8" CUTTING EDGE SOLID CARBIDE





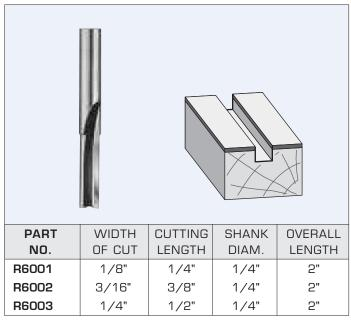
## R5003

# FLUSH TRIMMER WITH PLUNGE POINT SOLID CARBIDE



## R6001

FLAT BOTTOM VEINING BITS
SOLID CARBIDE TWO FLUTES

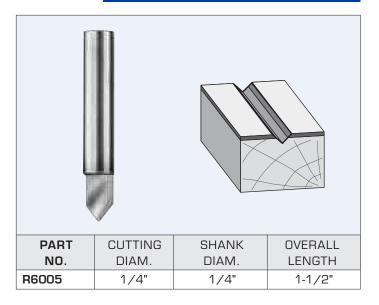


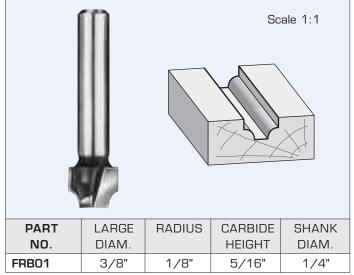
#### "V" GROOVING VEINING BITS SOLID CARBIDE 90° INCL. ANGLE

## FRB01

## BEADING BIT TWO FLUTES

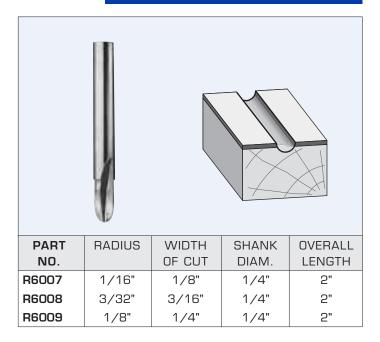






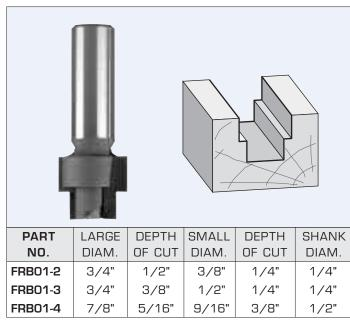
## R6007

# ROUND BOTTOM VEINING BITS SOLID CARBIDE TWO FLUTES



## FRB01-2

# STEPPED RABBETING BITS TWO FLUTES

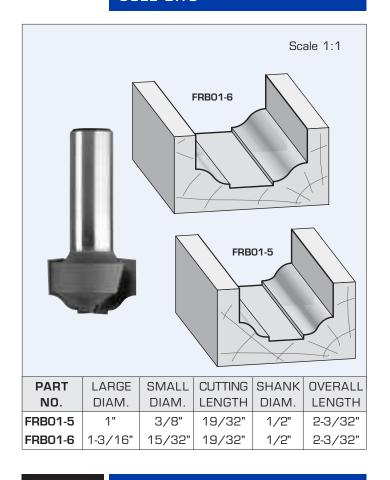


# PLUNGE TYPE OGEE BITS

## FRB01-7

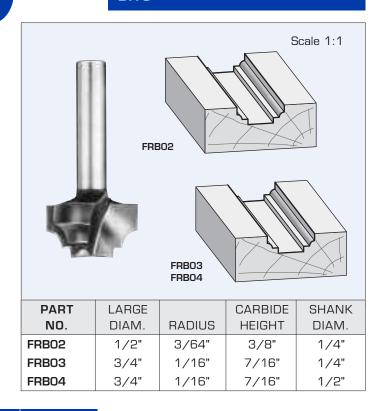
# ROUND AND OGEE PLUNGE TYPE BITS

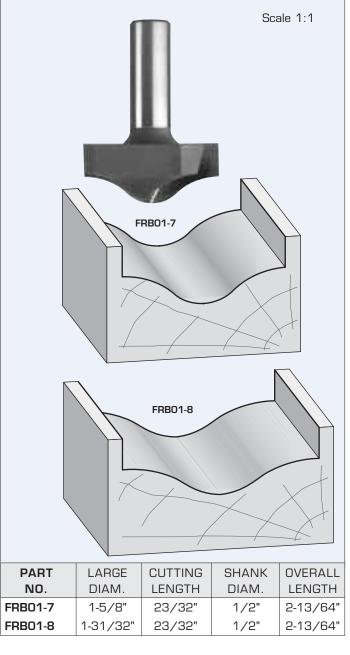
# FIOOL



## FRB02

# TRADITIONAL BITS





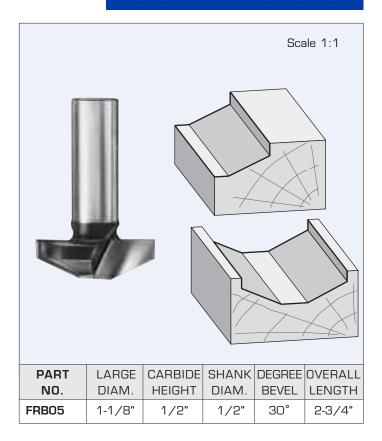
## FRB05

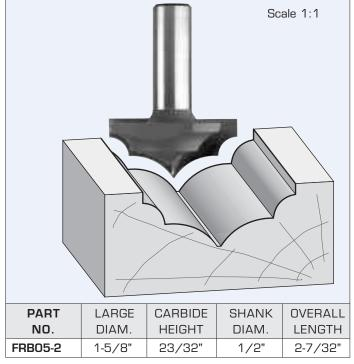
# RAISED PANEL BIT PLUNGE TYPE TWO FLUTES

## FRB05-2

# ROUNDING OVER PLUNGE BITS

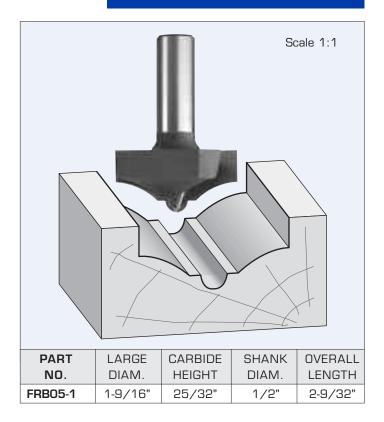






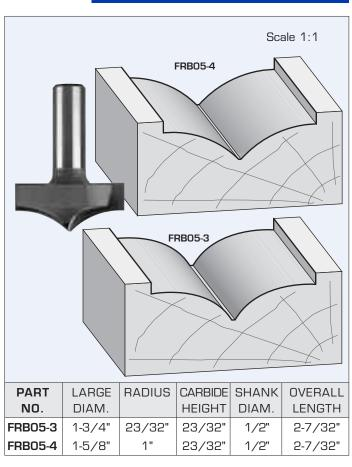
## FRB05-1

# ROUND AND OGEE PLUNGE TYPE BITS



## FRB05-3

# ROUNDING OVER PLUNGE BITS

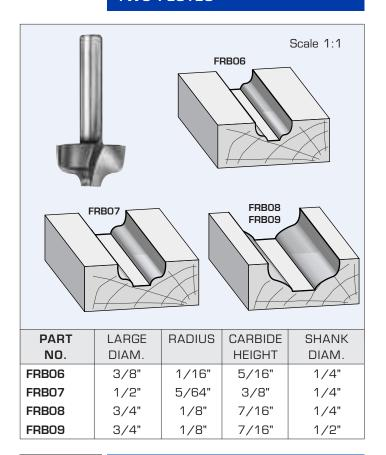


# OGEE BITS TWO FLUTES

## FRB14

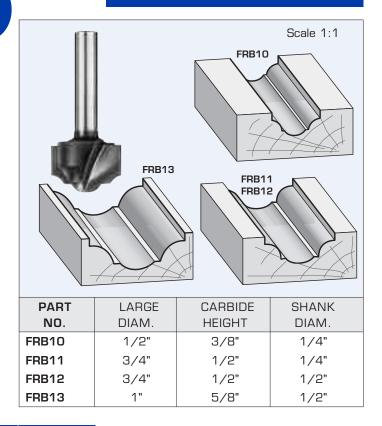
# CLASSICAL BITS WITH BALL BEARING GUIDE

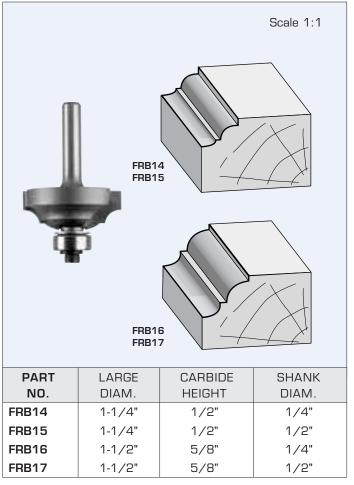
# FFOOL



#### FRB10

# CLASSICAL BITS TWO FLUTES





#### Replacement Parts

Ball Bearing B3 Spring Washer WFS506 Washer WR58 Screw WNC538

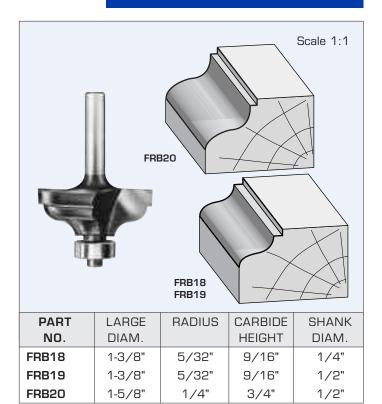
## FRB18

## **OGEE BITS** WITH BALL BEARING GUIDE

## FRB23-1

## **OGEE BITS PLUNGE TYPE**





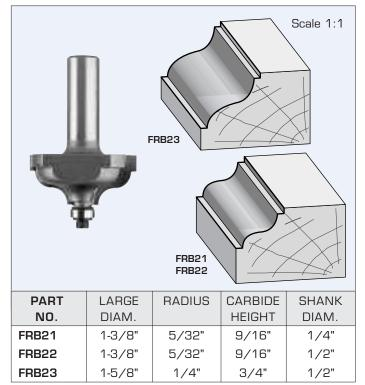
Replacement Parts

Ball Bearing B3 Spring Washer WFS506 Washer WR58

Screw WNC538

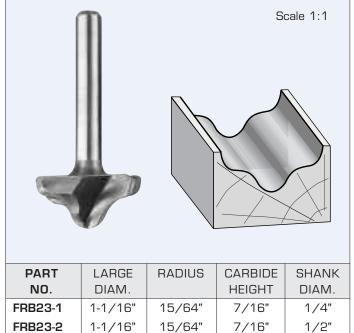
## FRB21

## **OGEE BITS** WITH BALL BEARING GUIDE



Replacement Parts Spring Washer WFS506 Ball Bearing B2

Washer WFS500 Screw WNC538

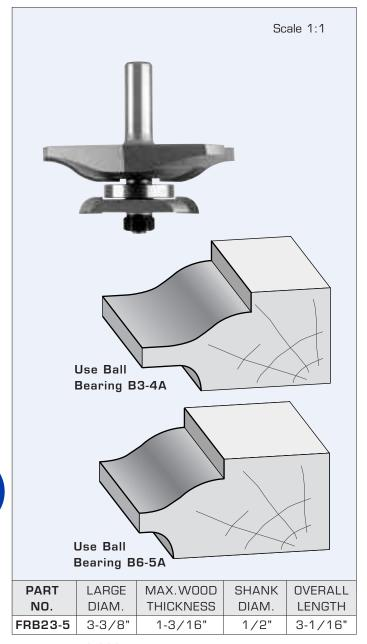


## **RAISED PANEL BIT** WITH BACK CUTTER

## FRB23-6

## RAISED PANEL **BIT WITH BACK CUTTER**





	Max.	RPM	l 12,	000
--	------	-----	-------	-----

Scale 1:1							
Use Ball Bearing B3-4A							
Use Ball Bearing B6-5A							
PART	LARGE	MAX.WOOD	SHANK	OVERALL			
NO.	DIAM.	THICKNESS	DIAM.	LENGTH			
FRB23-6	3-3/8"	1-1/16"	1/2"	2-15/16"			
Max. RPM	12.000						

Max. RPM 12,000

#### STANDARD SET CONSISTS OF:

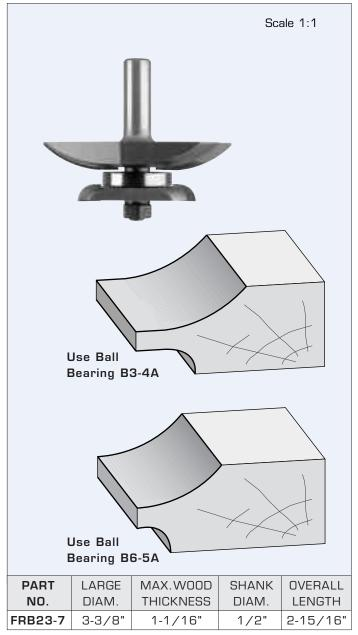
Raised Panel Bit	FRB23-5RP
Back Cutter	FRB23-5BC
Ball Bearing 16x8x5mm	B3-4A
Ball Bearing 1-1/4"x8mmx5mm	B6-5A
Washer 12x8x1.0mm	WF510
Shim 12x8x0.1mm (2 pieces)	WF501
Shim 12x8x0.2mm (2 pieces)	WF502
Shim 12x8x0.5mm (2 pieces)	WF505
Lock Washer	WFS510
Nut NF5/16	WNF516

#### STANDARD SET CONSISTS OF:

Raised Panel Bit	FRB23-6RP
Back Cutter	FRB23-5BC
Ball Bearing 16x8x5mm	B3-4A
Ball Bearing 1-1/4"x8mmx5mm	B6-5A
Washer 12x8x1.0mm	WF510
Shim 12x8x0.1mm (2 pieces)	WF501
Shim 12x8x0.2mm (2 pieces)	WF502
Shim 12x8x0.5mm (2 pieces)	WF505
Lock Washer	WFS510
Nut NF5/16	WNF516

## RAISED PANEL BIT WITH BACK CUTTER

Scale 1:1



Max. RPM 12,000

# FRB24 FRB24-1 **PART** LARGE **CARBIDE** SHANK NO. DIAM. **HEIGHT** DIAM. FRB24 2-5/8 11/16" 1/2" FRB24-1 3-3/8 5/8" 1/2" Max. RPM 16,000

Replacement Parts

Ball Bearing B3 Spring Washer WFS506 Washer WR58 Screw WNC538

#### STANDARD SET CONSISTS OF:

Raised Panel Bit	FRB23-7RP
Back Cutter	FRB23-5BC
Ball Bearing 16x8x5mm	B3-4A
Ball Bearing 1-1/4"x8mmx5mm	B6-5A
Washer 12x8x1.0mm	WF510
Shim 12x8x0.1mm (2 pieces)	WF501
Shim 12x8x0.2mm (2 pieces)	WF502
Shim 12x8x0.5mm (2 pieces)	WF505
Lock Washer	WFS510
Nut NF5/16	WNF516

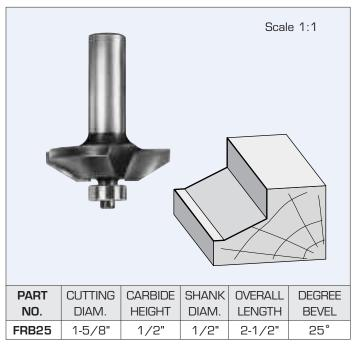
# RAISED PANEL BIT

# FRB25-2

# COVE RAISED PANEL BIT



Scale 1:1



#### Replacement Parts

Ball Bearing B3 Washer WR58

FRB25-1

Spring Washer WFS506 Screw WNC538

**CLASSICAL RAISED** 

**PANEL BIT** 

## **CARBIDE** SHANK OVERALL **PART CUTTING RADIUS** NO. DIAM. **HEIGHT** DIAM. **LENGTH** FRB25-2 3-3/8" 1/2" 1/2" 2-3/8" 1-9/16"

Max. RPM 16,000

#### Replacement Parts

Ball Bearing B3 Spring Washer WFS506 Washer WR58 Screw WNC538

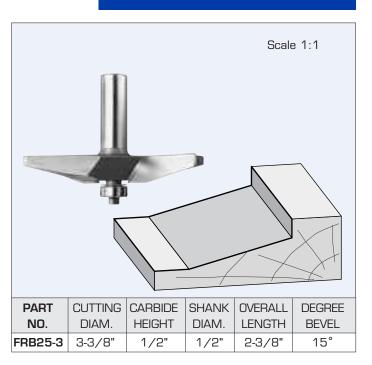
## FRB25-3

# PROVINCIAL RAISED PANEL BIT

## Scale 1:1 CUTTING CARBIDE OVERALL **PART** SHANK **RADIUS** NO. DIAM. HEIGHT DIAM. **LENGTH** FRB25-1 2-1/2" 1/2" 2-3/8" 1/4" 1/2"

#### Replacement Parts

Ball Bearing B3 Washer WR58 Spring Washer WFS506 Screw WNC538



Max. RPM 16,000

#### Replacement Parts

Ball Bearing B3 Spi Washer WR58 Sci

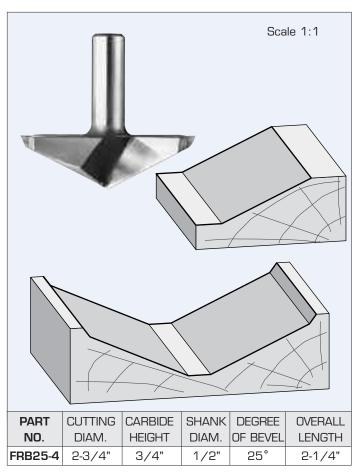
# PROVINCIAL RAISED PANEL BIT TWO FLUTES

## FRB25-6

# VERTICAL RAISED

# D f 0



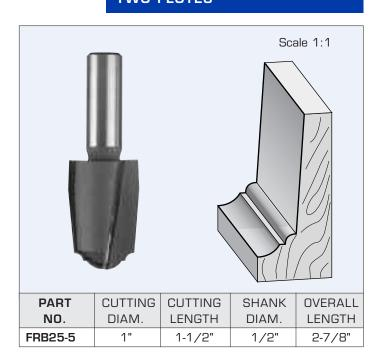


PART NO.	CUTTING DIAM.	CUTTING LENGTH	SHANK DIAM.	OVERALL LENGTH	
FRB25-6 1-1/8" 1-1/2" 1/2" 2-7/8"					

Max. RPM 18,000

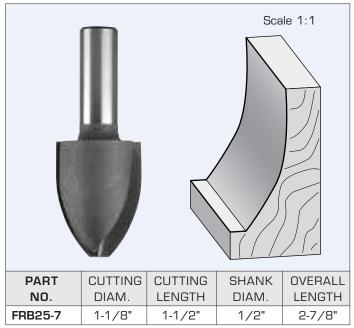
## FRB25-5

# VERTICAL RAISED PANEL BITS TWO FLUTES

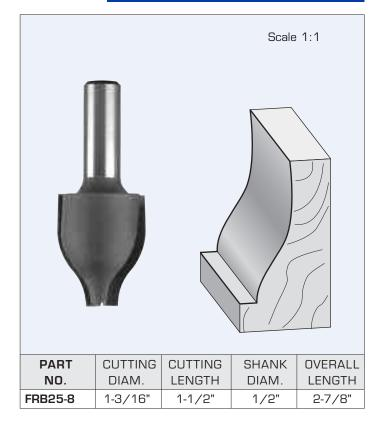


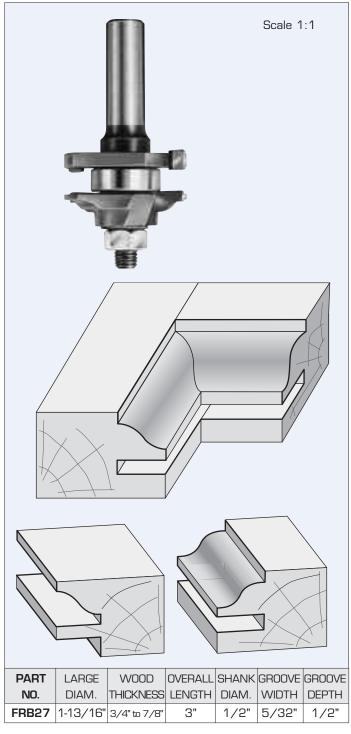
## FRB25-7

# VERTICAL RAISED PANEL BITS TWO FLUTES



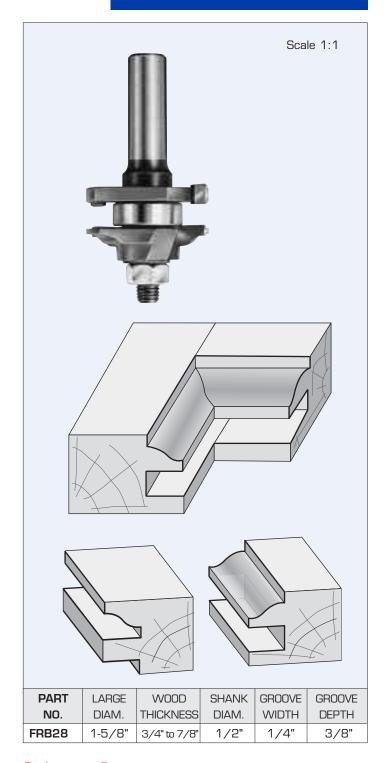
# VERTICAL RAISED PANEL BITS TWO FLUTES

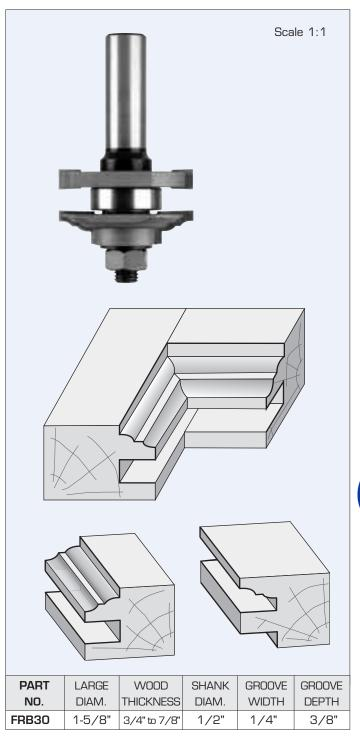




#### Replacement Parts

Profile cutter only FRB27P FRB27G Groover only Arbor and nut **AR11** Nut only WNF516 Ball Bearing **B**5 Washer WF608 Spacer O.05mm WF600 Spacer O.O1mm WF604





#### Replacement Parts

Profile cutter only FRB28P FRB28G Groover only Arbor and nut AR11 Nut only WNF516 Ball Bearing **B**5 Washer WF608 Spacer 0.05mm WF600 Spacer O.O1mm WF604

#### Replacement Parts

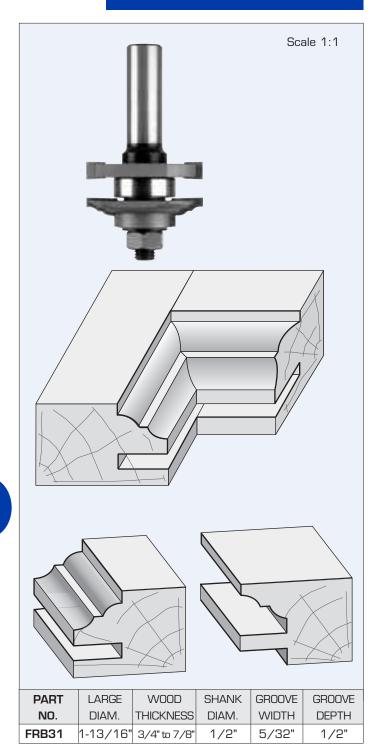
Profile cutter only	FRB30P
Groover only	FRB28G
Arbor and nut	AR11
Nut only	WNF516
Ball Bearing	B5
Washer	WF608
Spacer 0.05mm	WF600
Spacer O.01mm	WF604

# STILE AND RAIL REVERSIBLE ONE PIECE SET

## FRB31-1

# STILE AND RAIL REVERSIBLE ONE PIECE SET





# Scale 1:1 **PART** LARGE WOOD SHANK **GROOVE GROOVE** NO. DIAM. THICKNESS DIAM. WIDTH DEPTH FRB31-1 1-5/8" 3/4" to 7/8" 1/2" 1/4" 3/8"

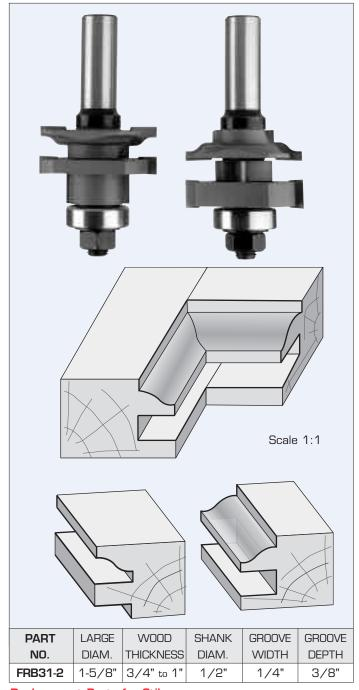
#### Replacement Parts

Profile cutter only FRB31P Groover only FRB27G Arbor and nut AR11 Nut only WNF516 Ball Bearing **B**5 Washer WF608 Spacer 0.05mm WF600 WF604 Spacer O.O1mm

#### Replacement Parts

Profile cutter only	FRB31-1P
Groover only	FRB28G
Arbor and nut	AR11
Nut only	WNF516
Ball Bearing	B5
Washer	WF608
Spacer 0.05mm	WF600
Spacer O.01mm	WF604





#### Replacement Parts for Stile

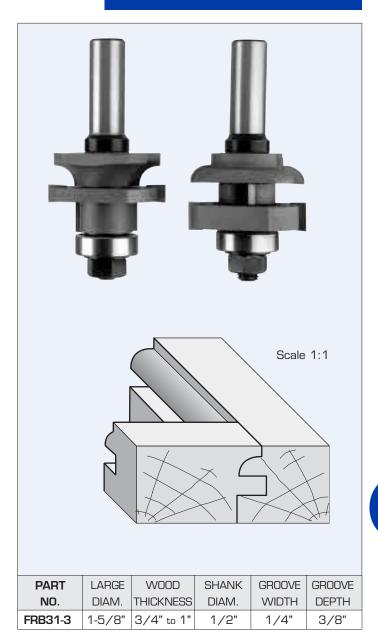
Profile cutter FRB28P Spacers 1.0mm (2pcs.) WF608 Groover FRB28G Shims 0.1mm (3 pcs.) WF604 Straight cutter FRB31-2C Shim 0.05mm (1pc.) WF600

Arbor and nut AR23
Nut only WNF516
Ball Bearing B5

#### Replacement Parts for Rail

Profile cutter FRB31-2PR Spacers 1.0mm (4pcs.) WF608 Straight cutter FRB31-2CR Shims 0.1mm (2pcs.) WF604 Rabbeting cutter FRB31-2R Shims 0.05mm (2pcs.) WF600

Arbor and nut AR23
Nut only WNF516
Ball Bearing B5



#### Replacement Parts for Stile

Profile cutter FRB31-3P Spacers 1.0mm (2pcs.) WF608 Groover FRB28G Shims 0.1mm (3 pcs.) WF604 Straight cutter FRB31-2C Shim 0.05mm (1pc.) WF600

Arbor and nut AR23 Nut only WNF516 Ball Bearing B5

#### Replacement Parts for Rail

Profile cutterFRB31-3PRSpacers 1.0mm (4pcs.)WF608Straight cutterFRB31-2CRShims 0.1mm (2pcs.)WF604Rabbeting cutterFRB31-2RShims 0.05mm (2pcs.)WF600

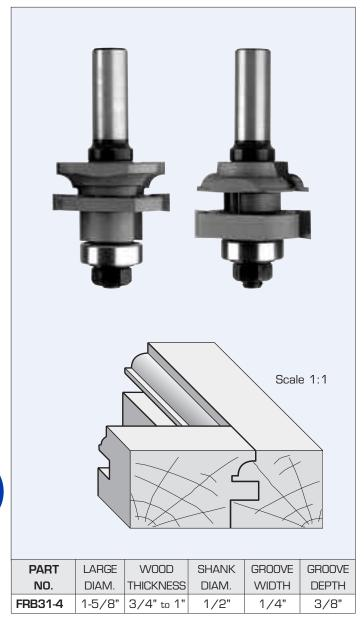
Arbor and nut AR23 Nut only WNF516 Ball Bearing B5

## STILE AND RAIL **TWO PIECE SET**

## FRB31-5

# **REVERSIBLE OGEE**





#### Replacement Parts for Stile

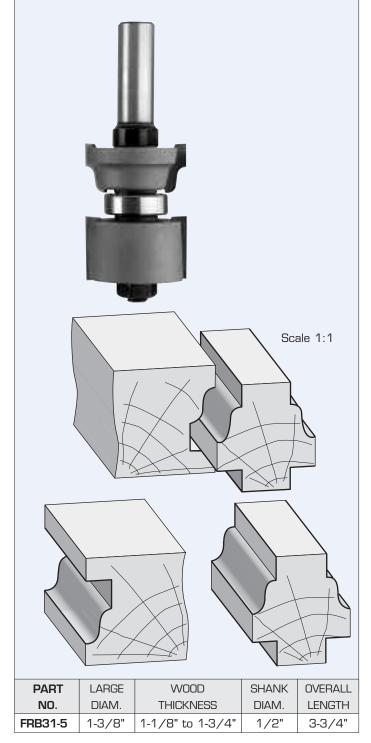
Profile cutter FRB31-4P Spacers 1.0mm (2pcs.) WF608 Groover FRB28G Shims 0.1mm (3 pcs.) WF604 FRB31-2C Shim O.O5mm (1pc.) WF600 Straight cutter

Arbor and nut AR23 WNF516 Nut only Ball Bearing **B**5

#### Replacement Parts for Rail

Profile cutter FRB31-4PR Spacers 1.0mm (4pcs) WF608 FRB31-2CR Shims O.1mm (2pcs) WF604 Straight cutter Rabbeting cutter FRB31-2R Shims 0.05mm (2pcs) WF600

Arbor and nut AR23 WNF516 Nut only Ball Bearing В5



#### Replacement Parts

Profile cutter FRB31-5C Spacer 6.0mm (3 pcs.) WF618 Rabbeting cutter FRB31-5R Spacer 3.0mm (1 pc.) WF610 Arbor and nut AR20 Spacer 1.0mm (1 pc.) WF608 Nut only WNF516 Spacer O.5mm (2 pcs.) WF606 Spacer O.1mm (3 pcs.) WF604 **Ball Bearing B**5

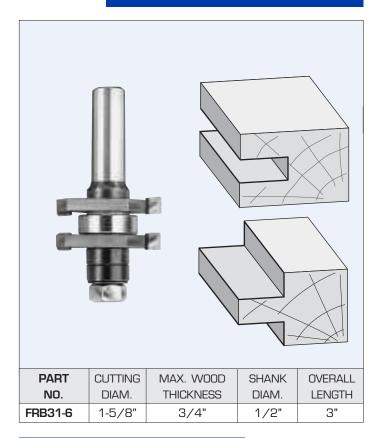
# ANGULAR TONGUE AND GROOVE CUTTER SET

## FRB31-6

# TYPICAL ASSEMBLY

Typical Assembly (A) (tongue)





# Arbor Cutter Shims Bearing Shims Cutter Spacer

#### STANDARD SET CONSISTS OF:

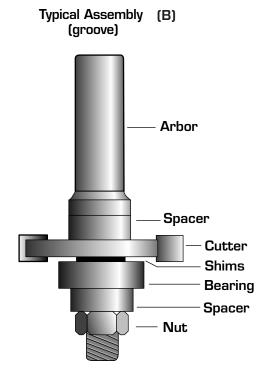
Arbor and nut	AR11
Ball Bearing	B5
Spacers 6.0mm (2 pcs.)	WF618
Washer 1.0mm (1 pc.)	WF608
Shims 0.5mm (2 pcs.)	WF606
Shims 0.1mm (4 pcs.)	WF604
0 4 E /0" !"	

Cutters 1-5/8"diam.

1/4" kerf x 2 Teeth (2 pcs.) FRB28G

#### Angular Tongue and Groove Cutter Set

This newly developed Tongue and Groove Cutter enables perfect results in stock up to 18mm (apx.3/4"). The groove is of 1/4" (6.35mm) in width and of 3/8" (9.5mm) in depth. When changing over from assembly (A) to assembly (B), according to the drawings on the right, the centre of the groove is automatically adjusted and there is no need to raise or lower the router. With the aid of the supplied shims, there is always the possibility to achieve the required tightness of the joint, even after resharpening groovers.

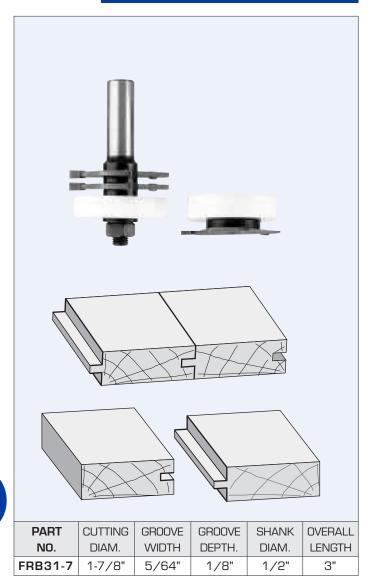


## **TONGUE AND GROOVE CUTTER SET**

## FRB31-8

# **OUTER EDGE**





Scale 1:1  PART CUTTING RADIUS RADIUS CUTTING SHANK OVERALL							
PART	CUTTING						
		D1	פס ו		1 11 // 1/ //		
NO. FRB31-8	DIAM. 2"	R1 3/16"	R2 1/4"	LENGTH 1-1/4"	DIAM. 1/2"	LENGTH 2-3/4"	

#### MAXIMUM WOOD THICKNESS 3/8"

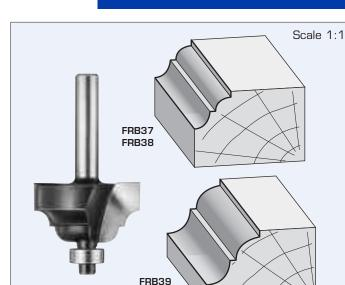
## STANDARD SET CONSISTS OF:

Arbor & nut (1 piece)	AR11
Groover 5/64" (1 piece)	R4005-1
Rabbeting Cutter 5.32" (2 pieces)	R4002
Super Glide Bearing 40.8mm	B36
Super Glide Bearing 43mm	B38
Spacer 6.0mm (1 piece)	WF618
Spacer 3.15mm (1 piece)	WF611
Spacer 1.0mm (2 pieces)	WF608
Shim O.1mm (1 piece)	WF604
Shim 0.05mm (1 piece)	WF600

# OGEE FILLET BIT WITH 1/2" BEARING

# FRB37

# ROMAN OGEE BIT WITH 3/8" BEARING



FRB40

PART	LARGE	RADIUS	CARBIDE	SHANK
NO.	DIAM.		HEIGHT	DIAM.
FRB37	1"	5/32"	5/8"	1/4"
FRB38	1"	5/32"	5/8"	1/2"
FRB39	1-3/8"	1/4"	3/4"	1/4"
FRB40	1-3/8"	1/4"	3/4"	1/2"

Replacement Parts

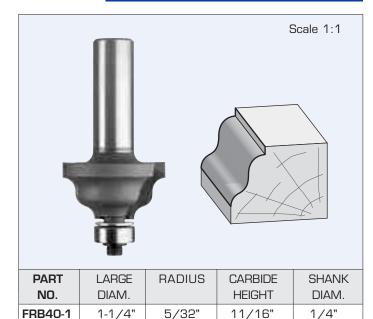
Ball Bearing B1 Spring Washer WFS504 Washer WR12 Screw WNC338

FRB40-1

FRB40-2

1-1/4"

# WAVY EDGE BIT WITH 1/2" BEARING



Replacement Parts
Ball Bearing B3 Spring Washer WFS506
Washer WR58 Screw WNC538

5/32"

11/16"

#### Scale 1:1 R2 FRB33 FRB34 R1 R2 FRB35 FRB36 **PART LARGE RADIUS RADIUS** CARBIDE SHANK NO. DIAM. R1 R2 **HEIGHT** DIAM. FRB33 1-1/8" 5/32" 5/32" 1/2" 1/4" FRB34 1-1/8" 5/32" 5/32" 1/2" 1/2" 1/4" 1/4" FRB35 1-3/8" 3/16" 11/16"

Replacement Parts Ball Bearing B3 Washer WR58

1-3/8"

1/4"

Spring Washer WFS506 Screw WNC538

11/16"

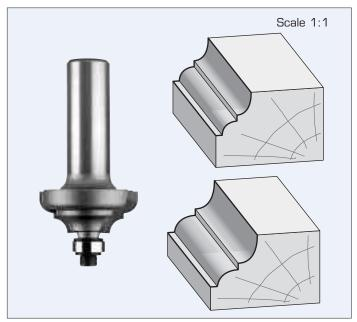
1/2"

## FRB33

FRB36

# OGEE FILLET BIT USING 3/8" BEARING

3/16"



Profiles produced by using FRB33 to FRB36 with additional 3/8" Ball Bearing (Part No. B2) and Washer (WFS500)

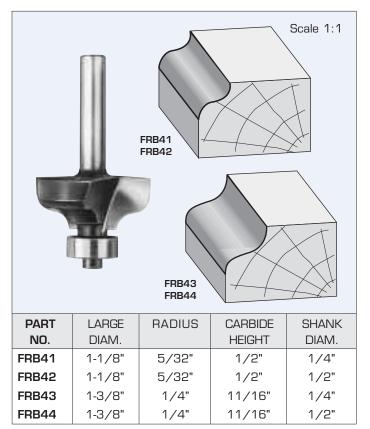
1/2"

# PANELLING BIT WITH 1/2" BEARING

# FRB45

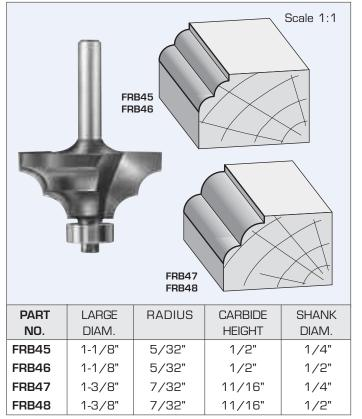
# CLASSICAL BIT WITH 1/2" BEARING





Replacement Parts Ball Bearing B3 Washer WR58

Spring Washer WFS506 Screw WNC538

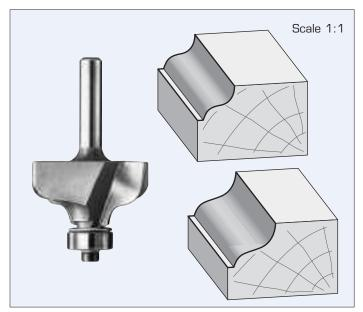


Replacement Parts Ball Bearing B3 Washer WR58

Spring Washer WFS506 Screw WNC538

## FRB41

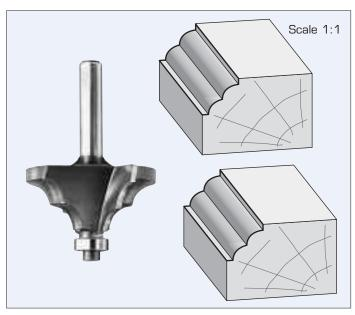
# PANELLING BIT USING 3/8" BEARING



Profiles produced by using FRB41 to FRB44 with additional 3/8" Ball Bearing (Part No. B2) and Washer (WFS500)

## FRB45

# CLASSICAL BIT USING 3/8" BEARING



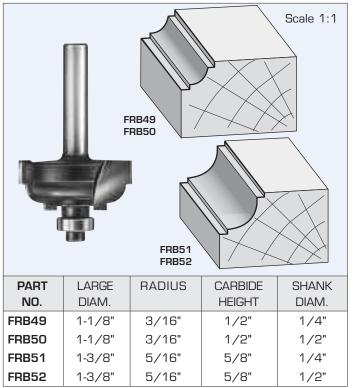
Profiles produced by using FRB45 to FRB48 with additional 3/8" Ball Bearing (Part No. B2) and Washer (WFS500)

#### **CLASSIC PANEL BITS**

## FRB57

#### **FINGER GRIP BITS**



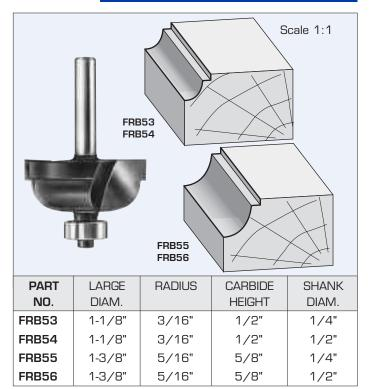


Replacement Parts
Ball Bearing B3
Washer WR58

Spring Washer WFS506 Screw WNC538

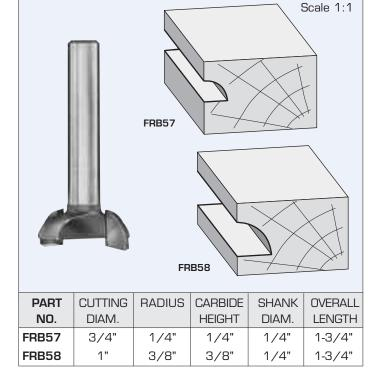
## FRB53

#### **FLAT OGEE BITS**



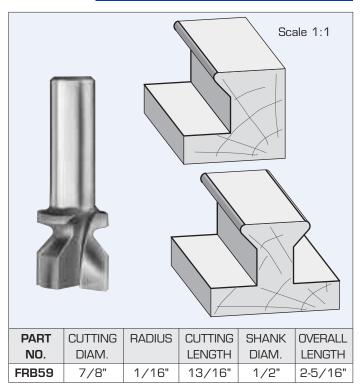
Replacement Parts Ball Bearing B3 Washer WR58

Spring Washer WFS506 Screw WNC538



## FRB59

#### FINGER GRIP BIT



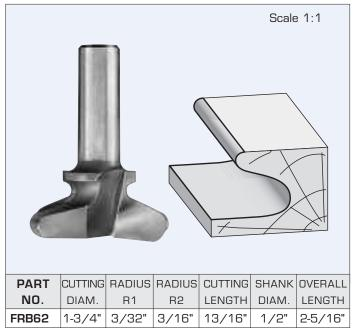
## FINGER GRIP BIT

## FRB62

## FINGER GRIP BIT

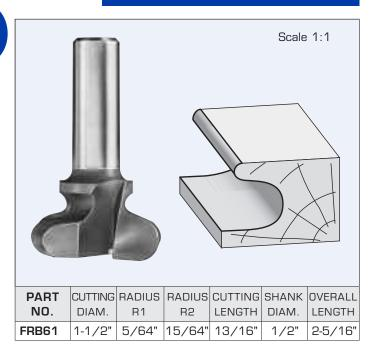






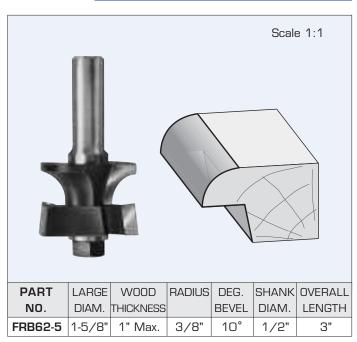
## FRB61

#### **FINGER GRIP BIT**



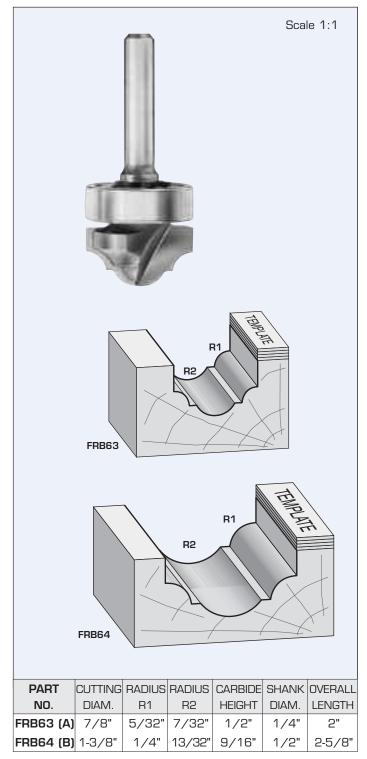
## FRB62-5

## DOOR LIP ROUTER SET



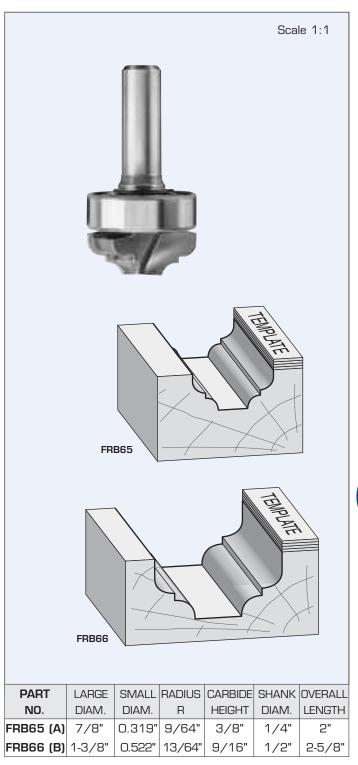
#### Replacement Parts

Radius cutter FRB62-5RC
Bevel cutter FRB62-5BC
Arbor and nut AR11
Nut only WNF516



Rep	lacement	Parts

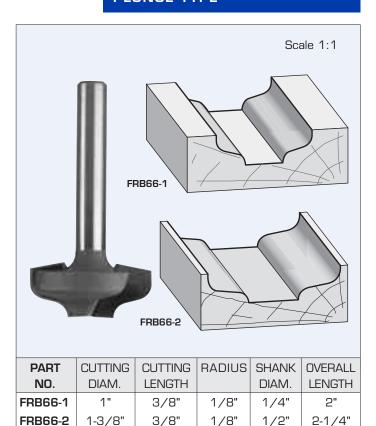
(A) Ball Bearing B5 External Circlip WCO1 (B) Ball Bearing B7 External Circlip WCO2



#### Replacement Parts

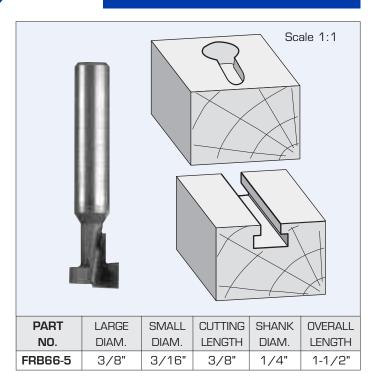
External Circlip WCO1 (A) Ball Bearing B5 (B) Ball Bearing B7 External Circlip WCO2

# FLAT BOTTOM OGEE BITS PLUNGE TYPE



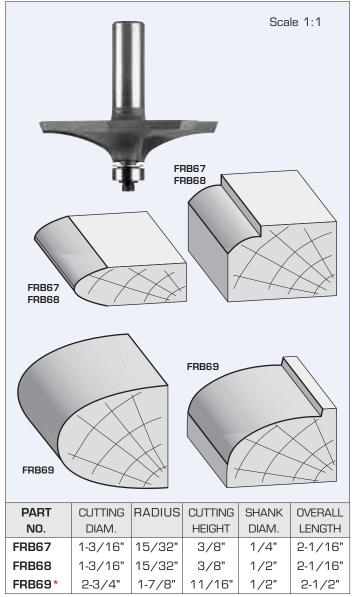
## FRB66-5

# KEYHOLE BIT ONE FLUTE



## FRB67

# THUMB NAIL BITS WITH BALL BEARING GUIDE

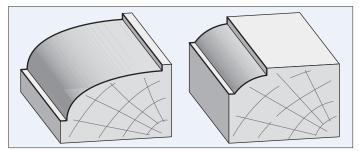


\*Max. RPM 18,000 Replacement Parts

Ball Bearing B3 Spring Washer WFS506 Washer WR58 Screw WNC538

## THUMB NAIL BITS BEADING TYPE

Shapes produced by using above bits with 3/8" bearing PART No. B2, replace washer with PART No. WFS500

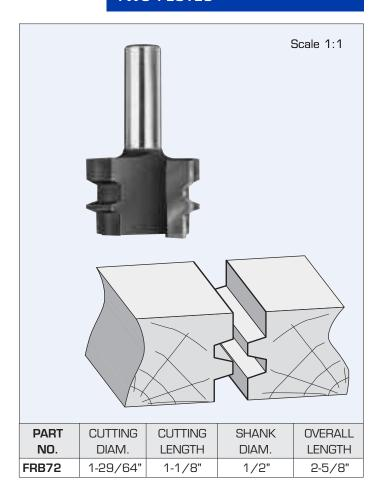


## GLUE JOINT BIT TWO FLUTES

## FRB73

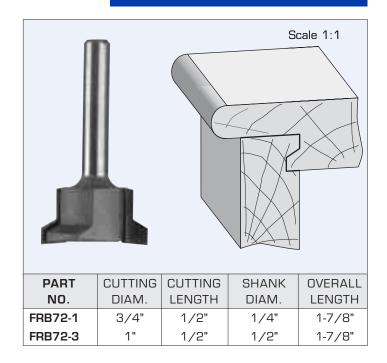
# LOCK MITER BITS 90° CORNER TWO FLUTES

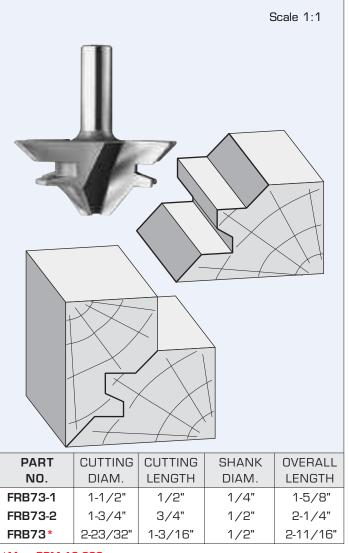




## FRB72-1

# DRAWER LOCK BITS TWO FLUTES



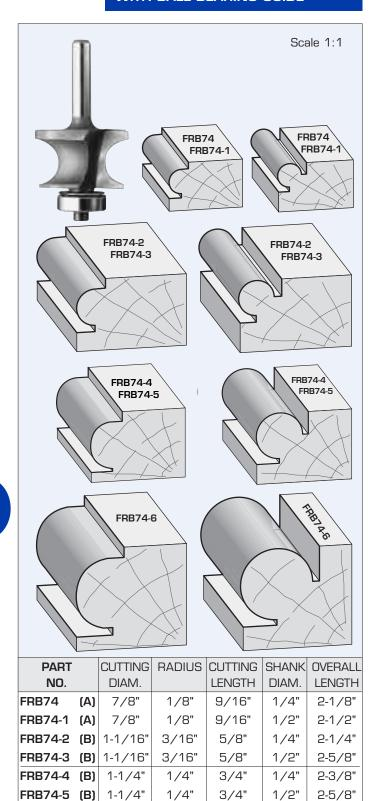


<sup>\*</sup>Max. RPM 18,000

## **CORNER BEADING BITS** WITH BALL BEARING GUIDE

## **BEADING BITS LEAF-EDGE STYLE**





Ren	laceme	nt Pa	arts	For (	Δ

1-1/2"

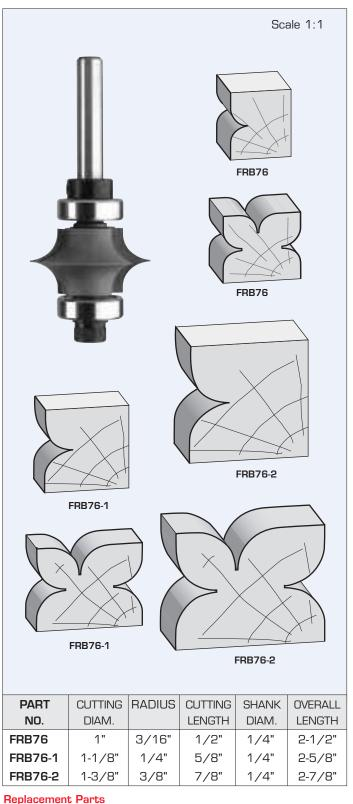
3/8"

Ball Bearing B3 Washer WR58 Spring Washer WFS506 Screw WNC538

## 1/2" Replacement Parts For (B)

3"

Ball Bearing B3-4 Washer WR59 Spring Washer WFS506 Screw WNC538



Ball Bearing B3-3 Lock Ring WO1 Lock Ring Screw WNC525 Screw WNF1012

FRB74-6 (B)

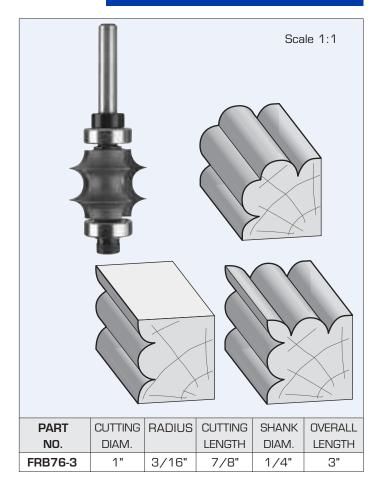
## FRB76-3

# BEADING BIT DOUBLE LEAF EDGE STYLE

## FRB76-5

# VARIABLE BEADING BITS





#### Replacement Parts

Ball Bearing B3-3 Lock Ring WO1 Screw WNF1012

## FRB76-4

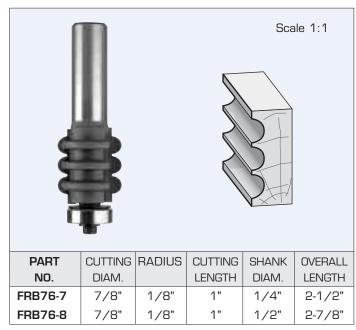
# TRIPLE BEADING BIT TWO FLUTES



## Scale 1:1 **PART** CUTTING RADIUS RADIUS RADIUS CUTTING SHANK OVERALL NO. DIAM. LENGTH DIAM. R1 R2 R3 LENGTH 2-1/4" FRB76-5 7/8" 5/32" 1/8" 5/64" 1-1/8" 1/4" FRB76-6 7/8" 5/32" 1/8" 5/64" 1-1/8" 1/2" 2-5/8"

## FRB76-7

# CONVEX BEADING BITS WITH BALL BEARING GUIDE

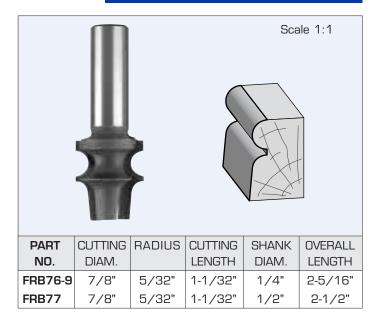


#### Replacement Parts

Ball Bearing B3-4 Washer WR59

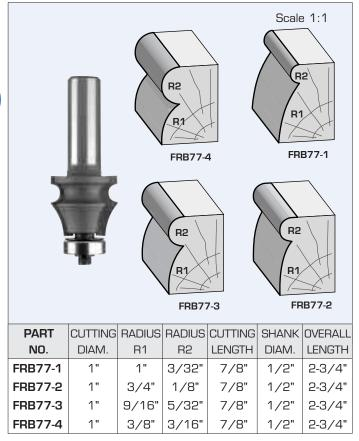
## FRB76-9

## **EDGE BEADING BITS TWO FLUTES**



## FRB77-1

## **EDGE BEADING BITS** WITH BALL BEARING GUIDE



#### Replacement Parts

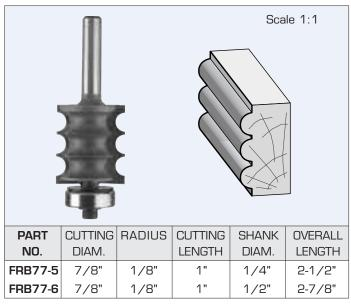
Ball Bearing B3-4 Washer WR59

Spring Washer WFS506 Screw WNC538

## FRB77-5

# TRIPLE BEADING





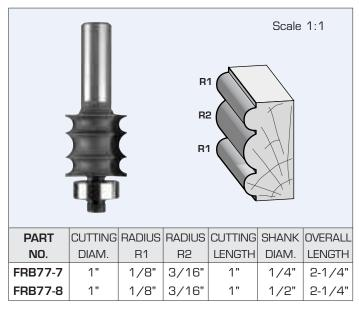
#### Replacement Parts

Ball Bearing B3-4 Washer WR59

Spring Washer WFS506 Screw WNC538

#### FRB77-7

## TRIPLE BEADING BITS WITH BALL BEARING GUIDE



#### Replacement Parts

Ball Bearing B4 Washer WFS500

## FRB77-9

# DOUBLE BEADING BIT WITH BALL BEARING GUIDE

## FRB78-2

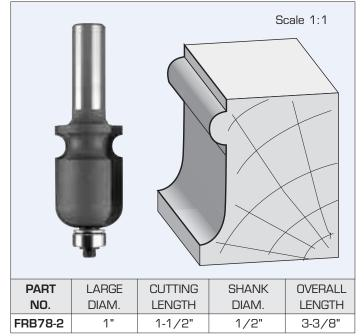
# ARCHITECTURAL MOULDING BIT





## Replacement Parts

Ball Bearing B3-4 Washer WR59 Spring Washer WFS506 Screw WNC538

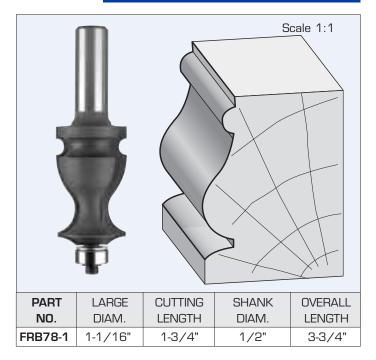


#### Replacement Parts

Ball Bearing B3 Washer WR58 Spring Washer WFS506 Screw WNC538

## FRB78-1

# ARCHITECTURAL MOULDING BIT

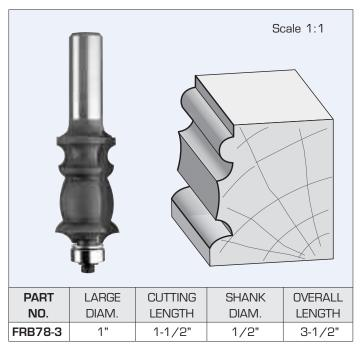


#### Replacement Parts

Ball Bearing B3 Washer WR58 Spring Washer WFS506 Screw WNC538

## FRB78-3

# ARCHITECTURAL MOULDING BIT



#### Replacement Parts

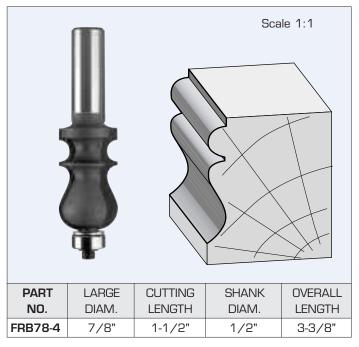
Ball Bearing B3 Washer WR58

# ARCHITECTURAL MOULDING BIT WITH BALL BEARING GUIDE

## FRB78-6

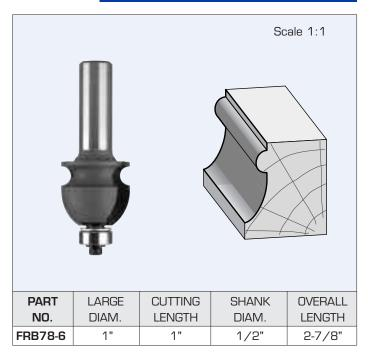
# ARCHITECTURAL MOULDING BIT WITH BEARING





#### Replacement Parts

Ball Bearing B3 Washer WR58 Spring Washer WFS506 Screw WNC538

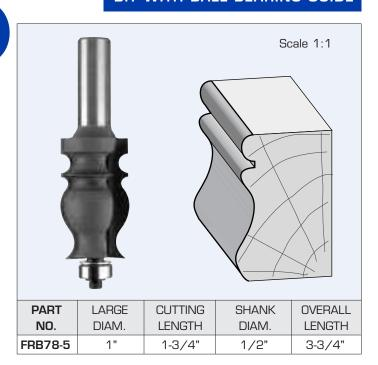


#### Replacement Parts

Ball Bearing B3 Washer WR58 Spring Washer WFS506 Screw WNC538

## FRB78-5

# ARCHITECTURAL MOULDING BIT WITH BALL BEARING GUIDE

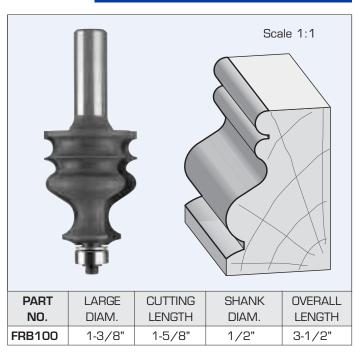


#### Replacement Parts

Ball Bearing B3 Washer WR58 Spring Washer WFS506 Screw WNC538

## FRB100

# EDGE MOULDING BIT WITH BALL BEARING GUIDE



#### Replacement Parts

Ball Bearing B3 Washer WR58

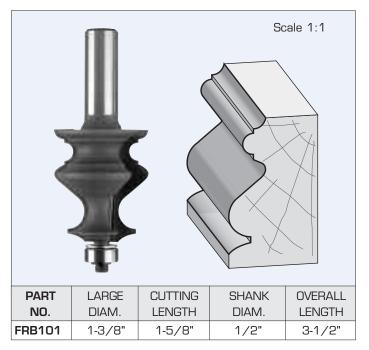
## FRB101

# EDGE MOULDING BIT WITH BALL BEARING GUIDE

# FRB103

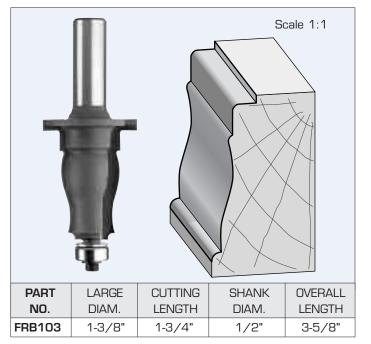
# EDGE MOULDING BIT WITH BALL BEARING





#### Replacement Parts

Ball Bearing B3 Washer WR58 Spring Washer WFS506 Screw WNC538

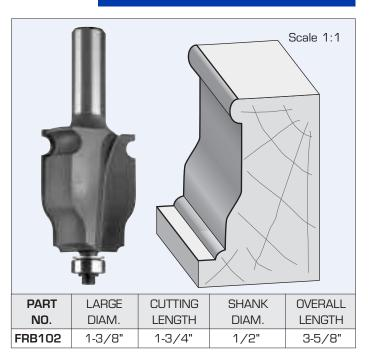


#### Replacement Parts

Ball Bearing B3 Washer WR58 Spring Washer WFS506 Screw WNC538

## FRB102

# EDGE MOULDING BIT WITH BALL BEARING GUIDE

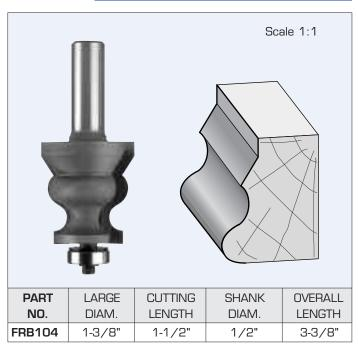


## Replacement Parts

Ball Bearing B3 Washer WR58 Spring Washer WFS506 Screw WNC538

## FRB104

# EDGE MOULDING BIT WITH BALL BEARING GUIDE



#### Replacement Parts

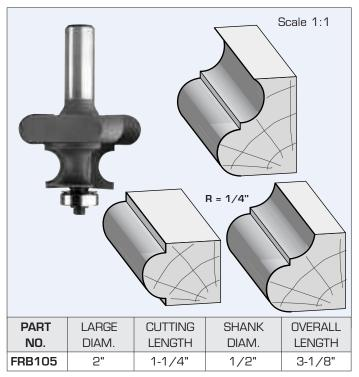
Ball Bearing B3-4 Washer WR59

## **EDGE MOULDING BIT** WITH BALL BEARING GUIDE

# FRB107

## EDGE MOULDING BIT WITH BALL BEARING GUIDE

Scale 1:1



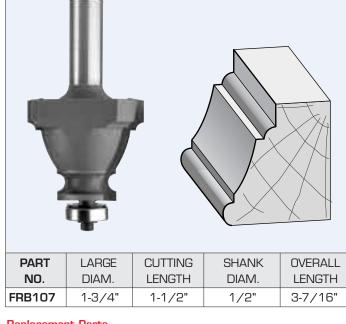
## Replacement Parts

Ball Bearing B3-4 Washer WR59

Spring Washer WFS506 Screw WNC538

## FRB108

## **EDGE MOULDING BIT** WITH BALL BEARING GUIDE

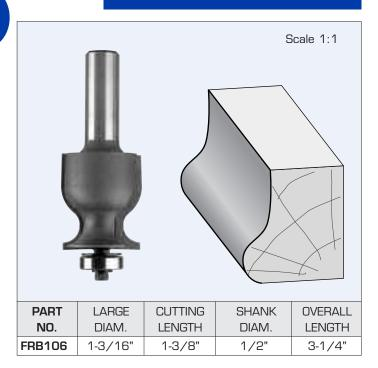


#### Replacement Parts Ball Bearing B3-4 Washer WR59

Spring Washer WFS506 Screw WNC538

## FRB106

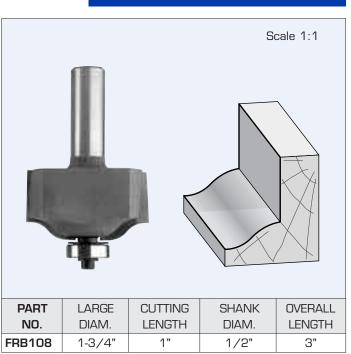
## **EDGE MOULDING BIT** WITH BALL BEARING GUIDE



#### Replacement Parts Ball Bearing B3-4

Washer WR59

Spring Washer WFS506 Screw WNC538



## Replacement Parts

Ball Bearing B3-2 Washer WR59

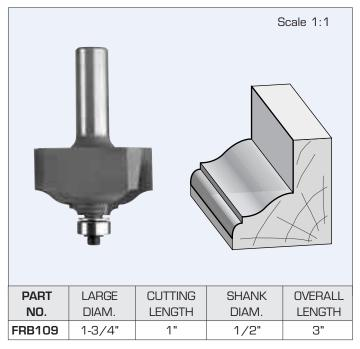
## FRB109

# EDGE MOULDING BIT WITH BALL BEARING GUIDE

## FRB111

# MOULDING BIT WITH BALL BEARING GUIDE

# FFOOL



#### Replacement Parts

Ball Bearing B3 Washer WR58 Spring Washer WFS506 Screw WNC538

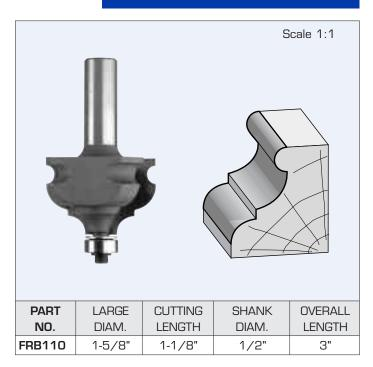
Scale 1:1						
Scale 1:1						
PART NO.	LARGE DIAM.	CUTTING LENGTH	SHANK DIAM.	OVERALL LENGTH		
FRB111	2"	1"	1/2"	2-7/8"		

#### Replacement Parts

Ball Bearing B3 Washer WR58 Spring Washer WFS506 Screw WNC538

## FRB110

# MOULDING BIT WITH BALL BEARING GUIDE

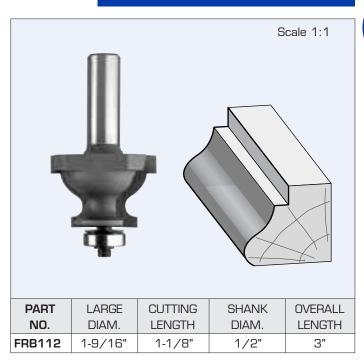


#### Replacement Parts

Ball Bearing B3 Washer WR58 Spring Washer WFS506 Screw WNC538

## FRB112

# MOULDING BIT WITH BALL BEARING GUIDE



#### Replacement Parts

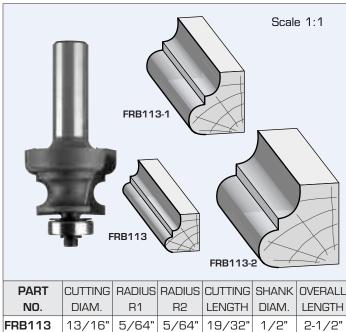
Ball Bearing B3-4 Washer WR59

## **MOULDING BIT** WITH BALL BEARING GUIDE

# FRB115

## **MOULDING BIT** WITH BALL BEARING GUIDE





PART	CUTTING	RADIUS	RADIUS	CUTTING	SHANK	OVERALL
NO.	DIAM.	R1	R2	LENGTH	DIAM.	LENGTH
FRB113	13/16"	5/64"	5/64"	19/32"	1/2"	2-1/2"
FRB113-1	1-1/4"	5/32"	5/32"	7/8"	1/2"	2-3/4"
FRB113-2	1-9/16"	7/32"	3/16"	1-3/16"	1/2"	3-1/16"

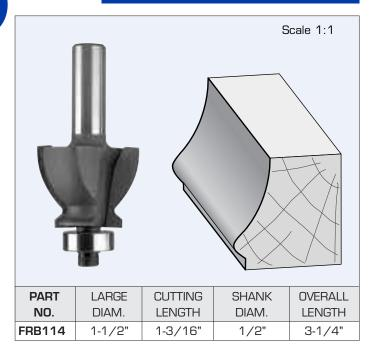
#### Replacement Parts

Ball Bearing B3-4 Washer WR59

Spring Washer WFS506 Screw WNC538

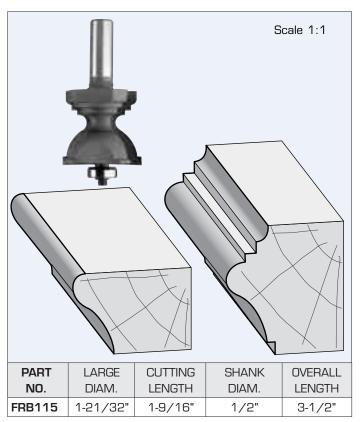
## FRB114

## **MOULDING BIT** WITH BALL BEARING GUIDE



Replacement Parts Ball Bearing B4 Screw WNF1012

Spring Washer WFS500



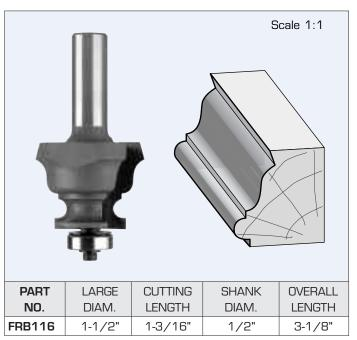
#### Replacement Parts

Ball Bearing B3-4 Washer WR59

Spring Washer WFS506 Screw WNC538

## **FRB116**

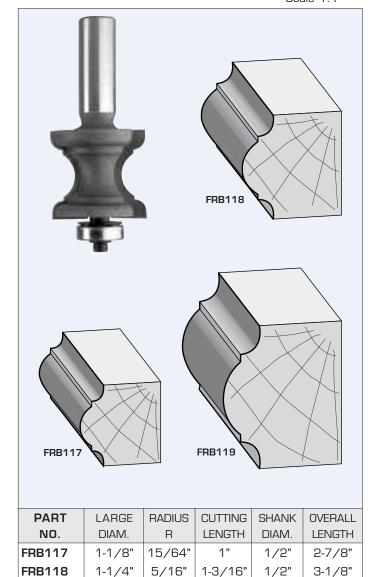
## **MOULDING BIT** WITH BALL BEARING GUIDE



Replacement Parts Ball Bearing B3-4

Washer WR59





Replacement Parts
Ball Bearing B3-4
Washer WR59

1-3/8"

33/64"

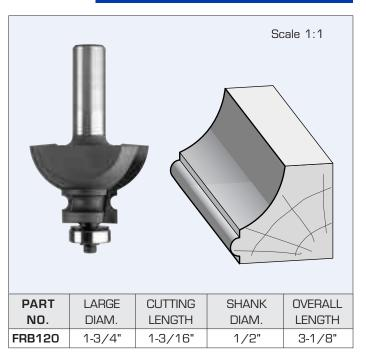
FRB119

Spring Washer WFS506 Screw WNC538

1/2"

3-1/2"

1-9/16"

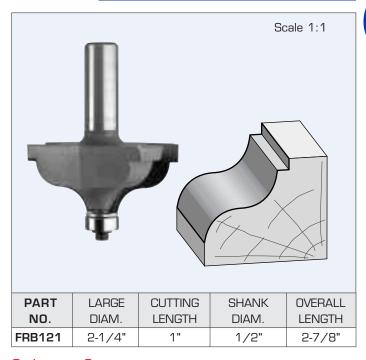


Replacement Parts

Ball Bearing B3-4 Washer WR59 Spring Washer WFS506 Screw WNC538

## FRB121

# MOULDING BIT WITH BALL BEARING GUIDE



Replacement Parts

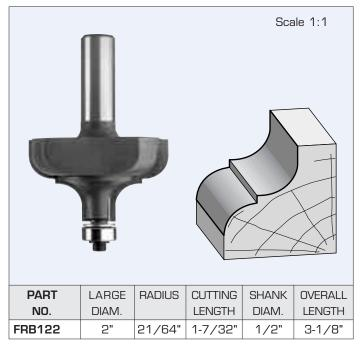
Ball Bearing B3 Washer WR58

# MOULDING BIT WITH BALL BEARING GUIDE

## FRB124

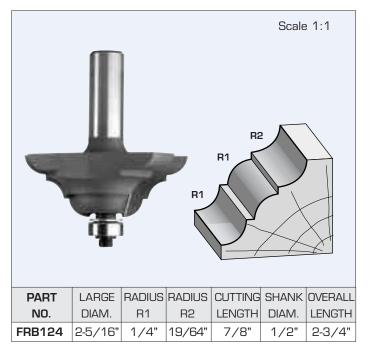
# MOULDING BIT WITH BALL BEARING GUIDE

# FIOOL



#### Replacement Parts

Ball Bearing B3 Washer WR58 Spring Washer WFS506 Screw WNC538

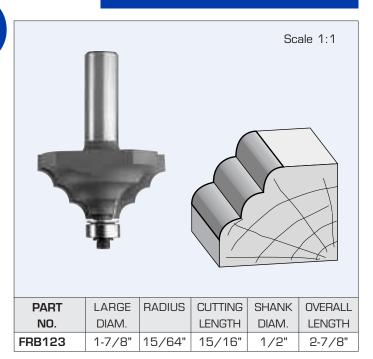


#### Replacement Parts

Ball Bearing B3 Washer WR58 Spring Washer WFS506 Screw WNC538

## FRB123

# MOULDING BIT WITH BALL BEARING GUIDE

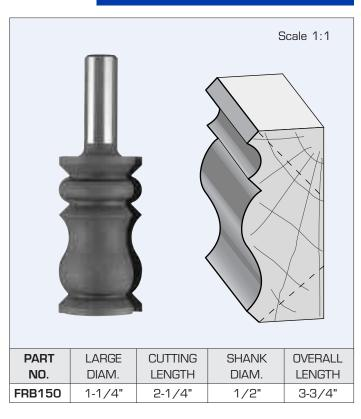


#### Replacement Parts

Ball Bearing B3 Washer WR58 Spring Washer WFS506 Screw WNC538

## FRB150

# CROWN MOULDING BIT TWO FLUTES



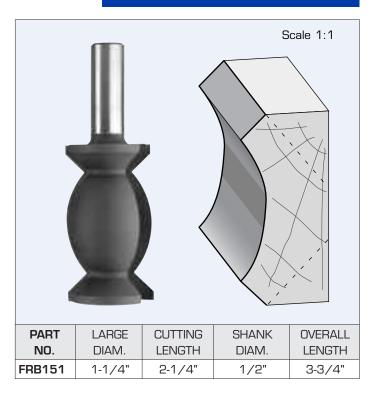
# CROWN MOULDING BIT TWO FLUTES

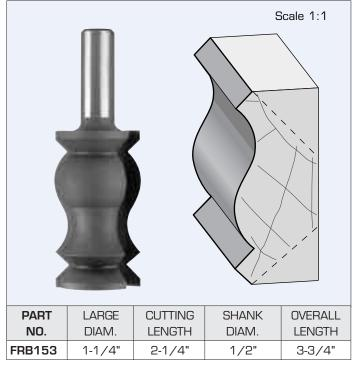
# FRB153

# CROWN

# FOOL

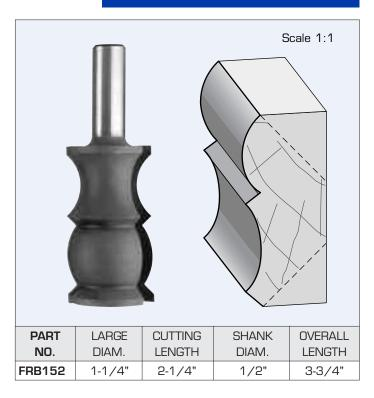






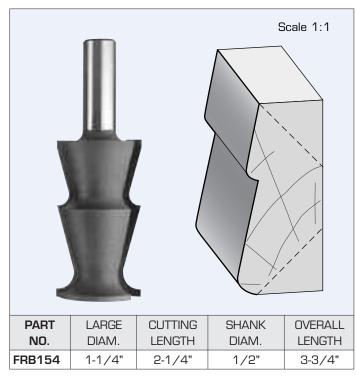
## FRB152

# CROWN MOULDING BIT TWO FLUTES



## FRB154

# CROWN MOULDING BIT TWO FLUTES



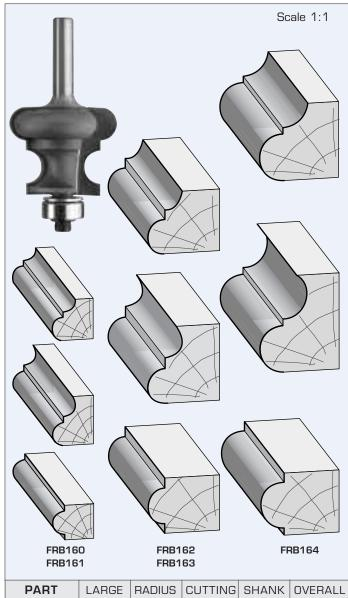
## **MATCHED BEAD BITS** WITH BALL BEARING GUIDE

## FRB170

# **TONGUE AND**

**GROOVE "V" PANEL BIT SET** 





PART	LARGE	RADIUS	CUTTING	SHANK	OVERALL
NO.	DIAM.		LENGTH	DIAM.	LENGTH
FRB160 (A)	1"	1/8"	5/8"	1/4"	2-1/4"
FRB161 (A)	1"	1/8"	5/8"	1/2"	2-5/8"
FRB162 (A)	1-1/4"	3/16"	1"	1/4"	2-5/8"
FRB163 (A)	1-1/4"	3/16"	1"	1/2"	2-7/8"
FRB164 (B)	2"	1/4"	1-1/4"	1/2"	3-1/8"

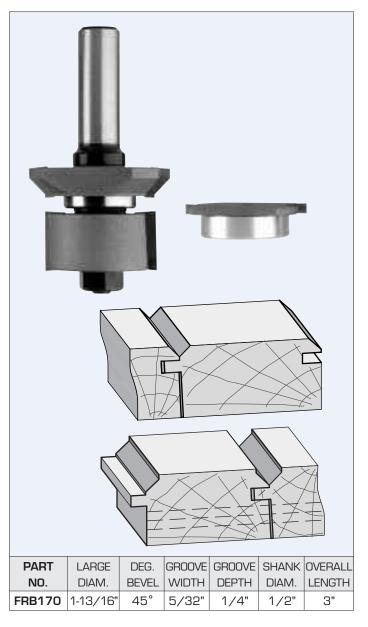
#### Replacement Parts

A) Ball Bearing B3 Washer WR58

Spring Washer WFS506 Screw WNC538

B) Ball Bearing B3-4 Washer WR59

Spring Washer WFS506 Screw WNC538



MINIMUM WOOD THICKNESS 1/2" MAXIMUM WOOD THICKNESS 1"

#### Replacement Cutters

Profile Cutter FRB170PC Rabbeting Cutter FRB170RC Grooving Cutter FRB170GC

#### Replacement Parts

Arbor and Nut AR21 Nut only WNF516 Ball Bearing B5 Ball Bearing B6-6

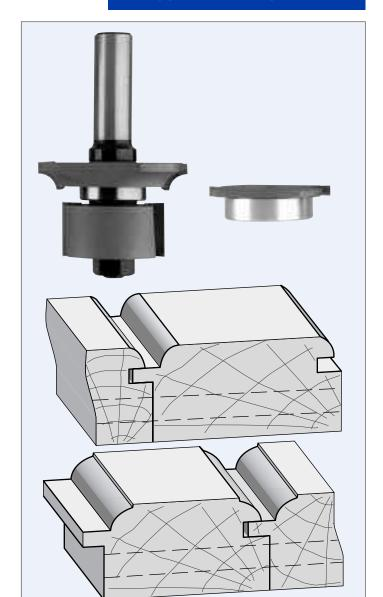
Spacers 3.0mm (3 pcs.) WF610 Spacers 1.0mm (3 pcs.) WF608 Shim O.5mm (1 pc.) WF606 Shim 0.4mm (1 pc.) WF605 Shims O.1mm (3 pcs.) WF604 Shim 0.05mm (1 pc.) WF600

## **TONGUE AND GROOVE RADIUS PANEL BIT SET**

FRB174

# **RADIUS T-SLOT**

**BITS ONE PLUS TWO WINGS** 



MINIMUM WOOD THICKNESS 1/2" **MAXIMUM WOOD THICKNESS 1"** 

RADIUS GROOVE

WIDTH

5/32"

#### Replacement Cutters

**PART** 

NO.

Profile Cutter FRB171PC Rabbeting Cutter FRB170RC Grooving Cutter FRB171GC

LARGE

DIAM.

FRB171 | 1-13/16" | 15/64"

#### Replacement Parts

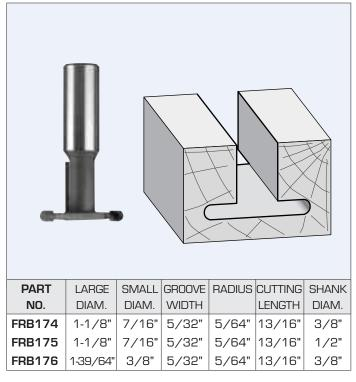
Arbor and Nut AR21 Nut only WNF516 Ball Bearing B5 Ball Bearing B6-6

Spacers 3.0mm (3 pcs.) WF610 Spacers 1.0mm (3 pcs.) WF608 Shim 0.5mm (1 pc.) WF606 Shim 0.4mm (1 pc.) WF605 Shims O.1mm (3 pcs.) WF604 Shim 0.05mm (1 pc.) WF600

GROOVE

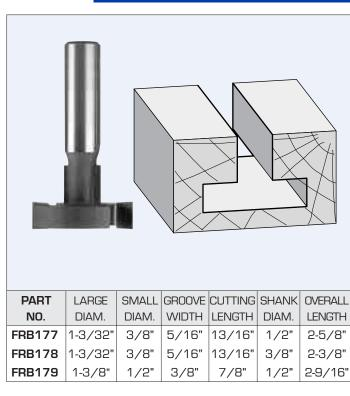
DEPTH

1/4"



## **FRB177**

## T-SLOT BITS TWO PLUS TWO WINGS



SHANK OVERALL

LENGTH

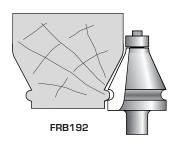
3"

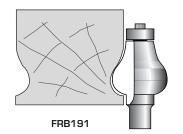
DIAM.

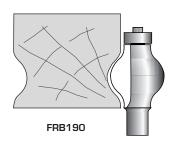
1/2"

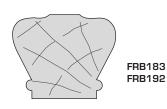
## HANDRAIL BIT SELECTION

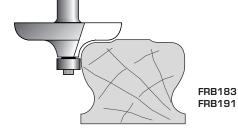




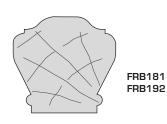


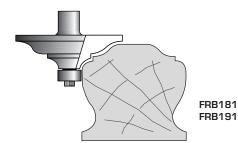


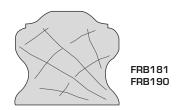


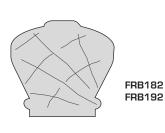


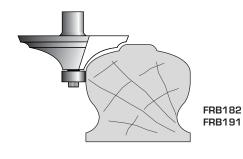


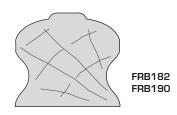


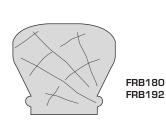


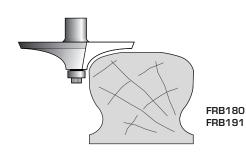


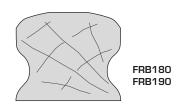












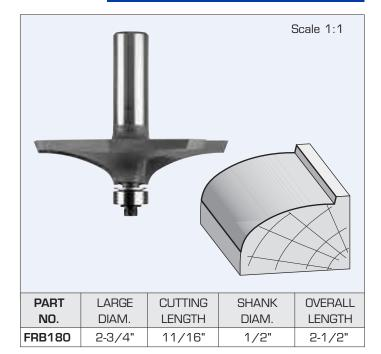
## FRB180

# HANDRAIL BIT WITH BALL BEARING GUIDE

## FRB182

# HANDRAIL BIT WITH BALL BEARING GUIDE

# FOOL



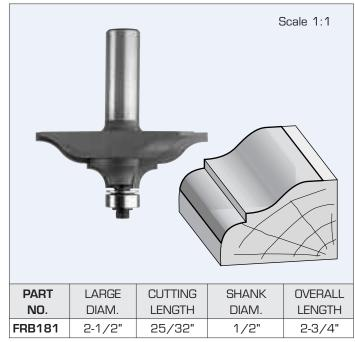
Max. RPM 18,000

#### Replacement Parts

Ball Bearing B3 Washer WR58 Spring Washer WFS506 Screw WNC538

## FRB181

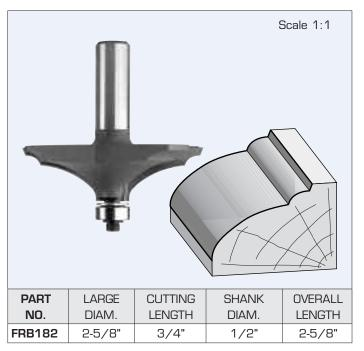
# HANDRAIL BIT WITH BALL BEARING GUIDE



Max. RPM 18,000

#### Replacement Parts

Ball Bearing B3 Washer WR58 Spring Washer WFS506 Screw WNC538



Max. RPM 18,000

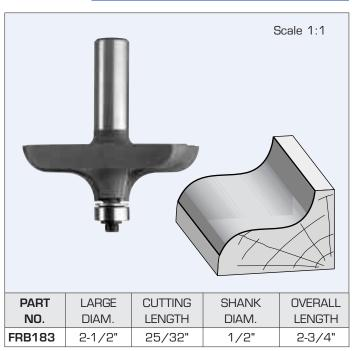
#### Replacement Parts

Ball Bearing B3 Washer WR58 Spring Washer WFS506

Screw WNC538

## FRB183

# HANDRAIL BIT WITH BALL BEARING GUIDE



Max. RPM 18,000

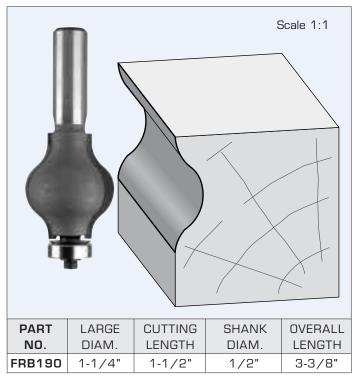
#### Replacement Parts

Ball Bearing B3 Washer WR58

# HANDRAIL BIT WITH BALL BEARING GUIDE

# FRB192

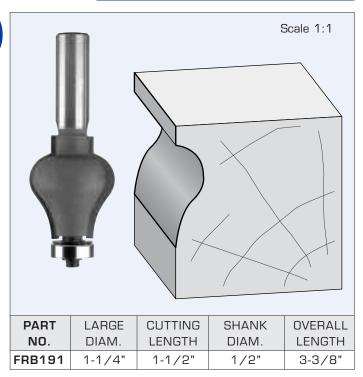
# HANDRAIL BIT WITH BALL BEARING GUIDE



Replacement Parts (see below)

#### FRB191

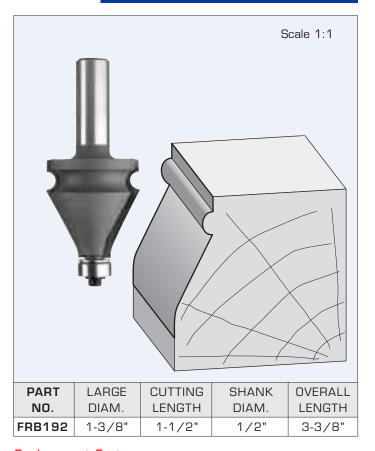
# HANDRAIL BIT WITH BALL BEARING GUIDE



#### Replacement Parts for FRB190 & FRB191

Ball Bearing B3-4 Washer WR59

Spring Washer WFS506 Screw WNC538

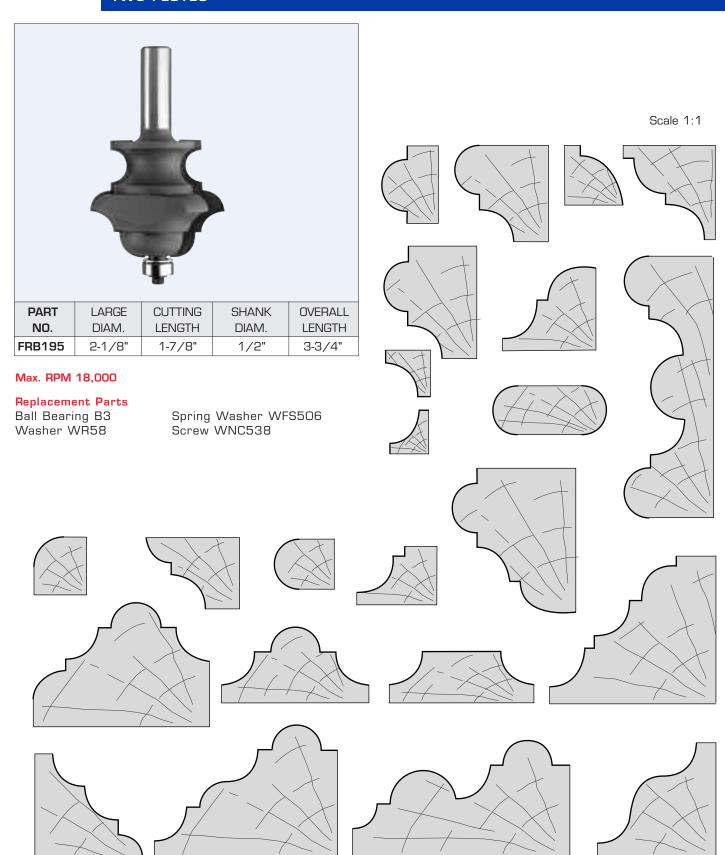


## Replacement Parts

Ball Bearing B3 Washer WR58

# MULTI PROFILE BIT WITH BALL BEARING GUIDE TWO FLUTES



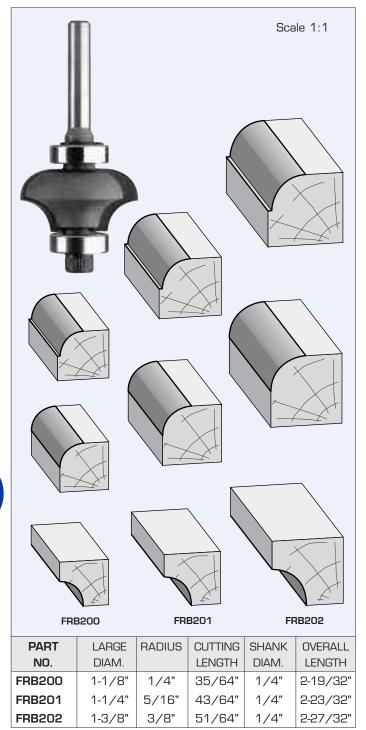


# MATCHING CORNER ROUND/COVE BITS

### FRB204

# STILE AND RAIL BITS, TWO PIECE SETS

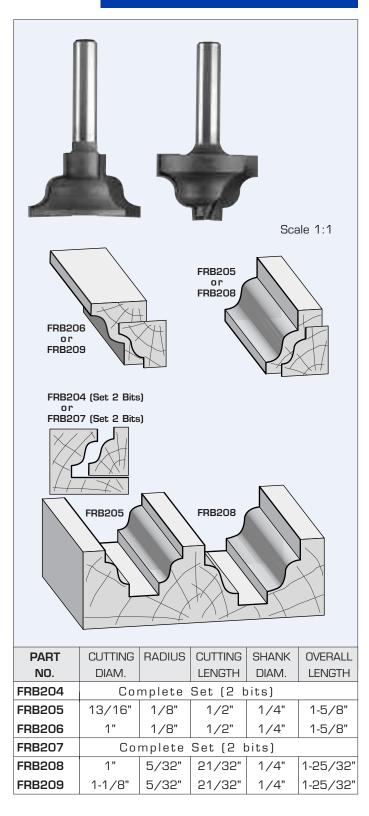


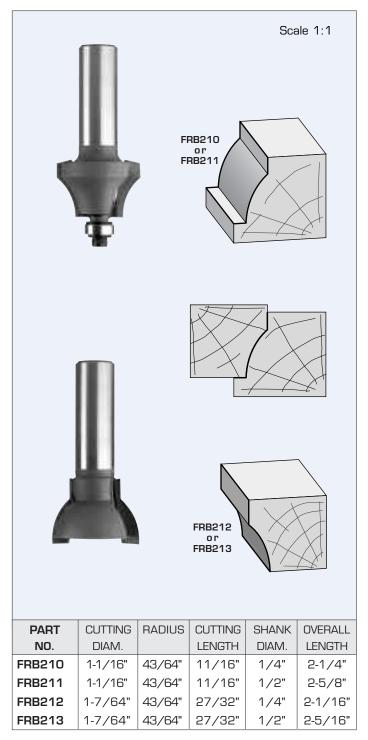


This unique router bit with two flutes and double ball bearing guides performs two machining cuts, rounding over and cove. To achieve beading cuts, use additional Ball Bearing part No. B3-1B

### Replacement Parts

Ball Bearing B3-4A External Circlip WCO1 Screw WNF1012 Washer WFS500





### Replacement Parts

Ball Bearing B2 Washer WFS500 Spring Washer WFS506 Screw WNC538



### Replacement Parts

A) Ball Bearing B2 Washer WFS500 Spring Washer WFS506 Screw WNC538

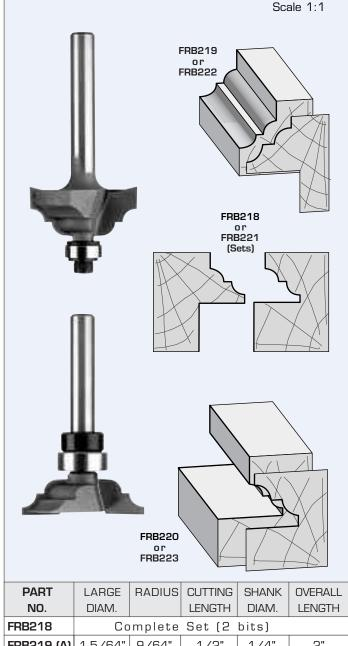
B) Ball Bearing B3-1 Lock Ring WO1

Screw WNC525

# STILE AND RAIL BITS TWO PIECE SETS

### FRB224

# STILE AND RAIL BITS TWO PIECE SETS



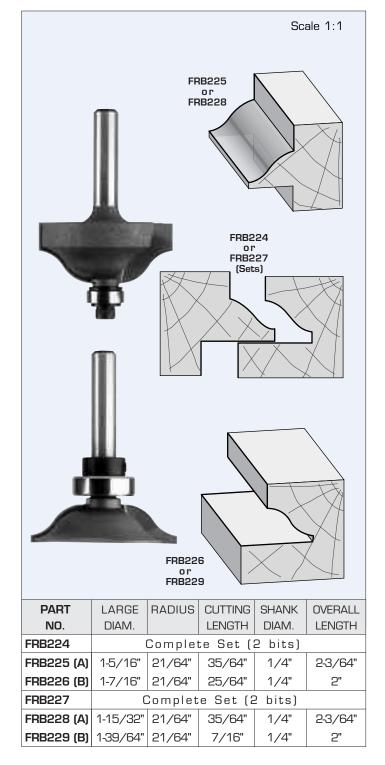
LARGE	RADIUS	CUTTING	SHANK	OVERALL
DIAM.		LENGTH	DIAM.	LENGTH
Со	mplete	Set (2	bits)	
1-5/64"	9/64"	1/2"	1/4"	2"
1-13/64"	9/64"	23/64"	1/4"	2"
Сс	mplete	Set (2	bits)	
1-5/16"	11/64"	5/8"	1/4"	2"
1-7/16"	11/64"	15/32"	1/4"	2"
	DIAM. C c 1-5/64" 1-13/64" C c 1-5/16"	DIAM.  Complete 1-5/64" 9/64" 1-13/64" 9/64"  Complete	DIAM.     LENGTH       Complete     Set (2       1-5/64"     9/64"     1/2"       1-13/64"     9/64"     23/64"       Complete     Set (2       1-5/16"     11/64"     5/8"	DIAM.     LENGTH     DIAM.       Complete     Set (2 bits)       1-5/64"     9/64"     1/2"     1/4"       1-13/64"     9/64"     23/64"     1/4"       Complete     Set (2 bits)       1-5/16"     11/64"     5/8"     1/4"

### Replacement Parts

A) Ball Bearing B2 Washer WFS500 Spring Washer WFS506 Screw WNC538

B) Ball Bearing B3-1 Lock Ring WO1

Screw WNC525



### Replacement Parts

A) Ball Bearing B2 Washer WFS500

Spring Washer WFS506 Screw WNC538

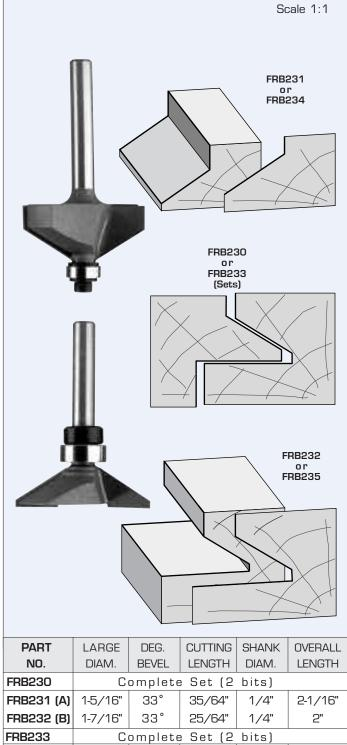
B) Ball Bearing B3-1 Lock Ring WO1

Screw WNC525

### STILE AND RAIL BITS **TWO PIECE SETS**

### **FRB236**

### STILE AND RAIL **BITS TWO PIECE SETS**



PART	LARGE	DEG.	CUTTING	SHANK	OVERALL
NO.	DIAM.	BEVEL	LENGTH	DIAM.	LENGTH
FRB230	С	omplete	e Set (2	bits)	
FRB231 (A)	1-5/16"	33°	35/64"	1/4"	2-1/16"
FRB232 (B)	1-7/16"	33°	25/64"	1/4"	2"
FRB233	С	omplete	e Set (2	bits)	
FRB234 (A)	1-9/16"	32°	43/64"	1/4"	2-1/8"
FRB235 (B)	1-11/16"	32°	31/64"	1/4"	2"

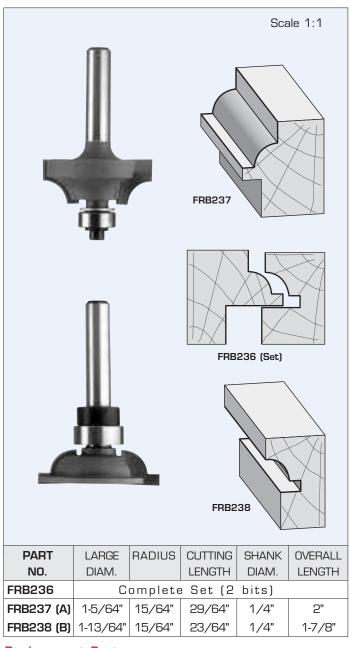
### Replacement Parts

A) Ball Bearing B2 Washer WFS500

Spring Washer WFS506 Screw WNC538

B) Ball Bearing B3-1 Lock Ring WO1

Screw WNC525



### Replacement Parts

A) Ball Bearing B2 Spring Washer WFS506 Washer WFS500 Screw WNC538


B) Ball Bearing B3-1 Lock Ring WO1

Screw WNC525





SPECIAL ROUTER BITS FOR FABRICATING SOLID SURFACE MATERIALS (WILSONART® GIBRALTAR®, SSV®, CORIAN®, SURELL®, AVONITE®, FOUNTAINHEAD®, etc.)



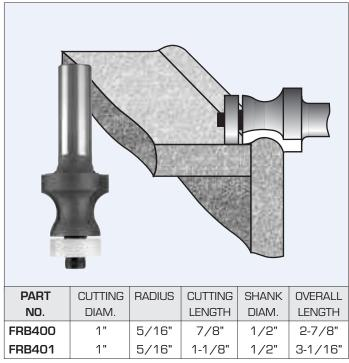
**FS Tool Router Bits** have been specifically engineered for the fabrication of **solid surface materials**. Tough carbide grades and specific tool geometry ensures extended tool life. Ball bearing guides, where possible, have a nylon shield to prevent marking of the workpiece. See page E7 for solid surface circular saw blades.

# COUNTER TOP BITS TWO FLUTES

### FRB403

# ROMAN OGEE UNDERMOUNT BOWL BITS

Froor



### Replacement Parts

Ball Bearing B22 Screw WNF1012 Spring Washer WFS508

### Replacement Parts

CUTTING

DIAM.

2-1/8"

2-3/8"

**RADIUS** 

1/2"

9/16"

Ball Bearing B24 Screw WNF1012 Spring Washer WFS508

**SHANK** 

DIAM.

1/2"

1/2"

**OVERALL** 

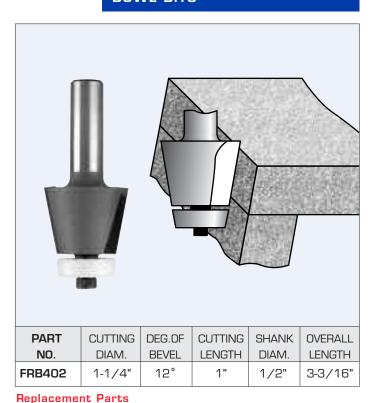
LENGTH

3"

3-3/8"

### FRB402

# BEVEL UNDERMOUNT BOWL BITS



### Ball Bearing B24

Screw WNF1012

Spring Washer WFS508

### FRB405

**PART** 

NO.

FRB403

FRB404

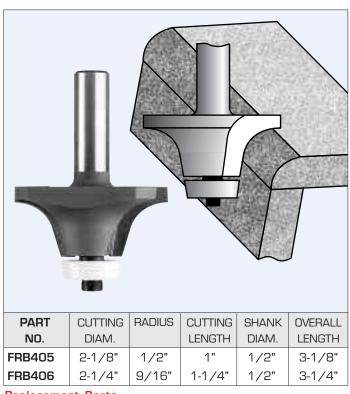
# ROUNDING OVER UNDERMOUNT BOWL BITS

CUTTING

**LENGTH** 

1"

1-1/4"



### Replacement Parts Ball Bearing B24

Screw WNF1012

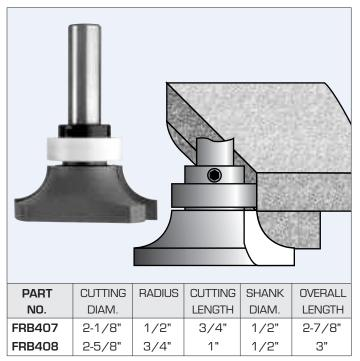
Spring Washer WFS508

# INVERTED ROUNDING OVER BITS

### FRB416

# COUNTER-TOP BITS "NO-DRIP" DESIGN





### Replacement Parts

Ball Bearing B30 Lock Ring W03 Screw WNC518

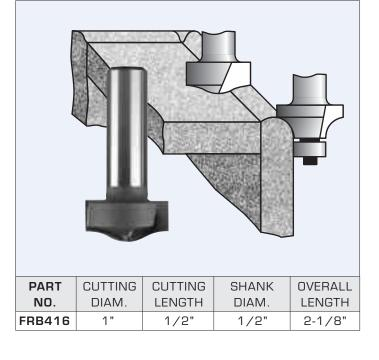
### **FRB410**

### **ROUNDING OVER BITS**

### CUTTING **PART RADIUS CUTTING** SHANK **OVERALL** NO. DIAM. **LENGTH** DIAM. **LENGTH** FRB410 1-1/8" 5/16" 1/2" 1/2" 2-5/16" FRB411 3/8" 1/2" 1-1/4" 5/8" 2-7/16" FRB412 1-1/2" 1/2" 3/4" 1/2" 2-9/16" 2" FRB413 3/4" 1" 1/2" 2-3/4"

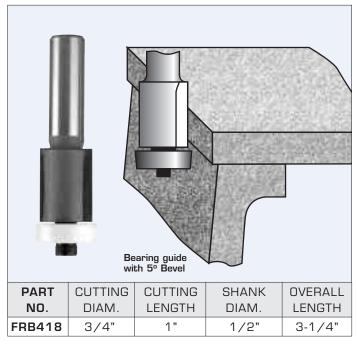
### Replacement Parts

Ball Bearing B20 Screw WNC538 Spring Washer WFS506



### **FRB418**

# OVER-HANG 1/16" 5 DEGREE ROUGH-OUT BIT



### Application:

Using a template, this tool will "rough-out" the sink cut-out. A second tool (flush trim FRB424) will finish the cut flush.

### Replacement Parts

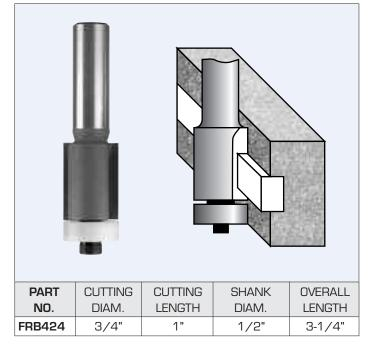
Ball Bearing B26

12° Bevel

PART	CUTTING	CUTTING	SHANK	OVERALL
NO.	DIAM.	LENGTH	DIAM.	LENGTH
FRB420	1-1/8"	1"	1/2"	3-1/8"

Replacement Parts
Ball Bearing B6-4
Screw WNC518

Lock Ring WO3



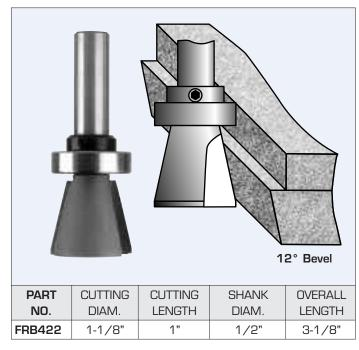
Replacement Parts

Ball Bearing B22

Screw WNF1012

### FRB422

# TOPMOUNTED BOWL BIT



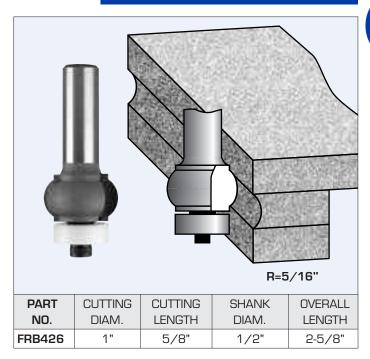
Replacement Parts
Ball Bearing B6-4

Screw WNC518

Lock Ring WO3

### FRB426

### EDGE COVE TRIMMING BIT



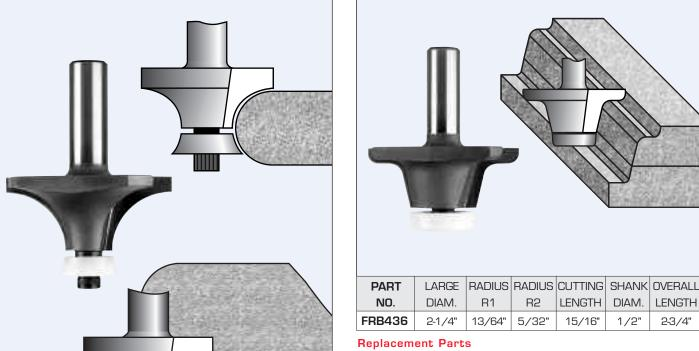
### Replacement Parts

Ball Bearing B22

### **CORNER ROUNDING BITS** WITH RADIUS BALL BEARING

### FRB436

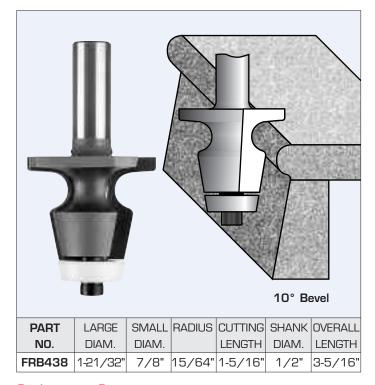
### **UNDERMOUNT BOWL BITS TWO FLUTES**



Ball Bearing B21 Washer WFS500 Screw W103214

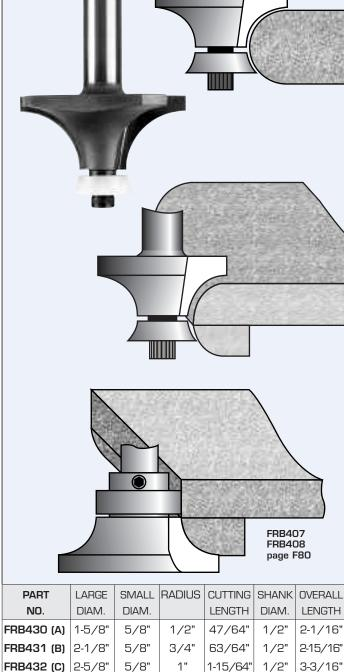
### **FRB438**

### **UNDERMOUNT PROFILE BOWL BITS**



### Replacement Parts

Ball Bearing B24 Washer WFS500 Screw WNF1012



### FRB432 (C) 2-5/8" Replacement Parts

(A) Ball Bearing B80 Washer WFS500

5/8"

1"

Screw WNF1012

1-15/64"

1/2"

(B) Ball Bearing B82 Washer WFS500 Screw WNF1012

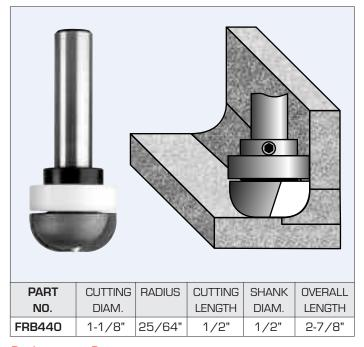
(C) Ball Bearing B84 Washer WFS500

# COVE BIT WITH CENTRE BALL BEARING GUIDE

### FRB444

# CORNER COVE BITS TWO FLUTES

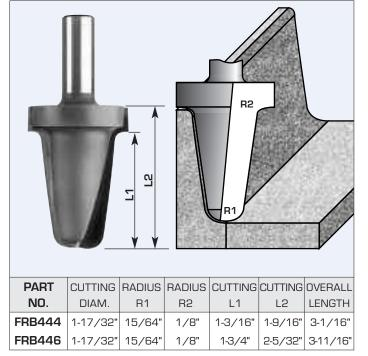




Replacement Parts Ball Bearing B30

Lock Ring WO3

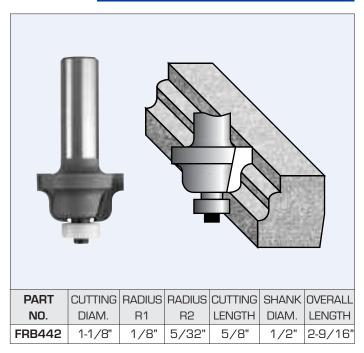
Screw WNC518



Above bits supplied with 1/2" shank diam.

### FRB442

### ROMAN OGEE BIT TWO FLUTES

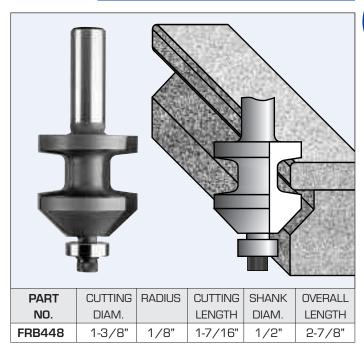


Replacement Parts
Ball Bearing B20
Washer WFS500

Screw WNC538

### FRB448

### BEVEL HOB BIT TWO FLUTES



Replacement Parts

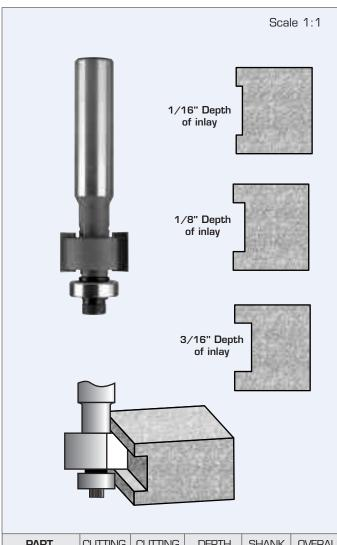
Ball Bearing B3-3 Washer WFS502

### **FACE INLAY BITS** TWO FLUTES

### FRB470

### **BOWL AND COUNTERTOP TRIM BIT 6 WING**





PART	CUTTING	CUTTING	DEPTH	SHANK	OVERALL
NO.	DIAM.	WIDTH	OF INLAY	DIAM.	LENGTH
FRB460 (A)	7/8"	1/4"	1/16"	1/2"	3"
FRB461 (B)	7/8"	1/4"	1/8"	1/2"	3"
FRB462 (C)	7/8"	1/4"	3/16"	1/2"	3"
FRB463 (A)	7/8"	1/2"	1/16"	1/2"	3-1/2"
FRB464 (B)	7/8"	1/2"	1/8"	1/2"	3-1/2"
FRB465 (C)	7/8"	1/2"	3/16"	1/2"	3-1/2"
FRB466 (A)	7/8"	3/4"	1/16"	1/2"	3-1/2"
FRB467 (B)	7/8"	3/4"	1/8"	1/2"	3-1/2"
FRB468 (C)	7/8"	3/4"	3/16"	1/2"	3-1/2"

PART NO.	CUTTING DIAM.	CARBIDE HEIGHT	SHANK DIAM.	OVERALL LENGTH
FRB470	2-1/16"	1/4"	1/2"	3-5/16"

### **Replacement Parts**

(A) Ball Bearing B4 Washer WFS500 Screw WNF1012

Washer WFS500 (B) Ball Bearing B3-3 Screw WNF1012

(C) Ball Bearing B3-1 Washer WFS500 Screw WNF1012



### **ROUTER BIT REPLACEMENT PARTS INDEX**

								-	
								LOCK	
ROUTER BIT PART NO.	CAT. PAGE	BALL BEARING(S)	FLAT/SPRING WASHER	RAISED WASHER	SCREW	EXTERNAL CIRCLIP	LOCK RING	RING SCREW	HEX NUT
FRB14 to FRB17	F36	B3	WFS506	WR58	WNC538	-	-	-	-
FRB18 to FRB20	F37	B3	WFS506	WR58	WNC538	-	-	-	-
FRB21 to FRB23	F37	B2	WFS506	WFS500	WNC538	-	-	-	-
FRB23-5 to FRB23-6	F38	see page F38	-	-	-	-	-	-	-
FRB23-7	F39	see page F39	-	-	-	-	-	-	-
FRB24 to FRB24-1	F39	B3	WFS506	WR58	WNC538	-	-	-	-
FRB25 to FRB25-3	F40	B3	WFS506	WR58	WNC538	-	-	-	-
FRB27	F42	see page F42	-	-	-	-	-	-	-
FRB28 to FRB30	F43	see page F43	-	-	-	-	-	-	-
FRB31 to FRB31-1	F44	see page F44	-	-	-	-	-	-	-
FRB31-2 to FRB31-3 FRB31-4	F45 F46	see page F45	-	-	-	-	-	-	-
		see page F46 B5	-	-	-	-	-	-	- WNF516
FRB31-5 FRB31-6	F46 F47	see page F47	-	-	-	-	-	-	WNF516
FRB31-7	F48	1 0	-	-	-	-	-	-	WNF516
	F49	see page F48 see page F49	-	-	-	-	-	-	VVINESTO
FRB33 to FRB36 FRB37 to FRB40	F49	B1	- WFS504	- WR12	- WNC338	-	-	-	-
FRB40-1 to FRB40-2	F49	B3	WFS506	WR58	WNC538	-	-	-	-
FRB41 to FRB48	F50	see page F50	VVF3300	VVNJO	VVINCUUO	-	-	-	-
FRB49 to FRB56	F51	B3	WFS506	WR58	WNC538	-	-	-	-
FRB62-5	F52	see page F52	VVI 3300	VVNJO	VVINCOOO	-	-	-	_
FRB63	F53	B5	-	_	_	WCO1	-	-	_
FRB64	F53	B7	-	_	_	WC02	-	_	_
FRB65	F53	B5	_	_	_	WC01	_	_	_
FRB66	F53	B7	-	_	_	WC02	_	_	-
FRB67 to FRB69	F54	B3	WFS506	WR58	WNC538	-		_	
FRB74 to FRB74-1	F56	B3	WFS506	WR58	WNC538	_	_	_	_
FRB74-2 to FRB74-6	F56	B3-4	WFS506	WR59	WNC538	_	_	_	_
FRB76 to FRB76-2	F56	B3-3	-	-	WNF1012	_	WO1	WNC525	_
FRB76-3	F57	B3-3	_	_	WNF1012	_	W01	WNC525	_
FRB76-7 to FRB76-8	F57	B3-4	WFS506	WR59	WNC538	-	-	-	-
FRB77-1 to FRB77-4	F58	B3-4	WFS506	WR59	WNC538	_	-	-	-
FRB77-5 to FRB77-6	F58	B3-4	WFS506	WR59	WNC538	-	-	-	-
FRB77-7 to FRB77-8	F58	B4	WFS506	WFS500	WNC538	-	-	-	-
FRB77-9	F59	B3-4	WFS506	WR59	WNC538	-	-	-	-
FRB78-1 to FRB78-3	F59	B3	WFS506	WR58	WNC538	-	-	-	-
FRB78-4 to FRB78-6	F60	B3	WFS506	WR58	WNC538	-	-	-	-
FRB100	F60	B3	WFS506	WR58	WNC538	-	-	-	-
FRB101 to FRB103	F61	B3	WFS506	WR58	WNC538	-	-	-	-
FRB104	F61	B3-4	WFS506	WR59	WNC538	-	-	-	-
FRB105 to FRB107	F62	B3-4	WFS506	WR59	WNC538	-	-	-	-
FRB108	F62	B3-2	WFS506	WR59	WNC512	-	-	-	-
FRB109 to FRB111	F63	B3	WFS506	WR58	WNC538	-	-	-	-
FRB112	F63	B3-4	WFS506	WR59	WNC538	-	-	-	-
FRB113 to FRB113-2	F64	B3-4	WFS506	WR59	WNC538	-	-	-	-
FRB114	F64	B4	-	WFS500	WNF1012	-	-	-	-
FRB115 to FRB116	F64	B3-4	WFS506	WR59	WNC538	-	-	-	-
FRB117 to FRB120	F65	B3-4	WFS506	WR59	WNC538	-	-	-	-
FRB121	F65	B3	WFS506	WR58	WNC538	-	-	-	-
FRB122 to FRB124	F66	B3	WFS506	WR58	WNC538	-	-	-	-
FRB160 to FRB163	F68	B3	WFS506	WR58	WNC538	-	-	-	-
FRB164	F58	B3-4	WFS506	WR59	WNC538	-	-	-	-
FRB170	F68	see page F68	-	-	-	-	-	-	-
FRB171	F69	see page F69	-	-	-	-	-	-	-
FRB180 to FRB183	F71	B3	WFS506	WR58	WNC538	-	-	-	-
FRB190 to FRB191	F72	B3-4	WFS506	WR59	WNC538	-	-	-	-
FRB192	F72	В3	WFS506	WR58	WNC538	-	-	-	-
FRB195	F73	B3	WFS506	WR58	WNC538	-	-	-	-
FRB200 to FRB202	F74	see page F74	-	-	-	-	-	-	-
FRB210 to FRB215	F75	B2	WFS506	WFS500	WNC538	-	-	-	-
FRB216 to FRB217	F75	B3-1	-	-	-	-	W01	WNC525	-



### **ROUTER BIT REPLACEMENT PARTS INDEX**

					I			ı	
									U U
								<b>E</b>	
					=			LOCK	
ROUTER BIT	CAT.	BALL	FLAT/SPRING	RAISED	CODEN	EXTERNAL	LOCK	RING	HEX
PART NO.	PAGE	BEARING(S)	WASHER	WASHER	SCREW	CIRCLIP	RING	SCREW	NUT
FRB219	F76	B2	WFS506	WFS500	WNC538	-	-	-	-
FRB220	F76	B3-1	- \\/\(\(\mathref{C}\)\(\mathref{C}\)	- \\/[CEOO	-	-	WO1	WNC525	-
FRB222 FRB223	F76 F76	B2 B3-1	WFS506	WFS500	WNC538	-	- WO1	-	-
FRB225	F76	B3-1 B2	- WFS506	- WFS500	- WNC538	-	-	WNC525	-
FRB226	F76	B3-1	VVF3300	VVF3JUU	-	-	- W01	WNC525	-
FRB228	F76	B2	WFS506	WFS500	WNC538	_	-	-	_
FRB229	F76	B3-1		-	-	_	WO1	WNC525	_
FRB231	F77	B2	WFS506	WFS500	WNC538	-	-	-	_
FRB232	F77	B3-1	-	-	-	_	WO1	WNC525	_
FRB234	F77	B2	WFS506	WFS500	WNC538	-	-	-	-
FRB235	F77	B3-1	-	-	-	-	WO1	WNC525	-
FRB237	F77	B2	WFS506	WFS500	WNC538	-	-	-	-
FRB238	F77	B3-1	-	-	-	-	WO1	WNC525	-
FRB400 to FRB401	F79	B22	WFS508	-	WNF1012	-	-	-	-
FRB402 to FRB406	F79	B24	WFS508	-	WNF1012	-	-	-	-
FRB407 to FRB408	F80	B30	-	-	-	-	WO3	WNC518	-
FRB410 to FRB413	F80	B20	WFS506	-	WNC538	-	-	-	-
FRB418	F80	B26	-	-	WNF1012	-	-	-	-
FRB420 to FRB422	F81	B6-4	-	-	-	-	W03	WNC518	-
FRB424 to FRB426	F81	B22	-	-	WNF1012	-	-	-	-
FRB430	F82	B80	-	WFS500	WNF1012	-	-	-	-
FRB431	F82	B82	-	WFS500	WNF1012	-	-	-	-
FRB432	F82	B84	-	WFS500	WNF1012	-	-	-	-
FRB436	F82	B21	-	WFS500	W103214	-	-	-	-
FRB438	F82	B24	-	WFS500	WNF1012	-	-	-	-
FRB440	F83	B30	-	-	-	-	W03	WNC518	-
FRB442	F83	B20	-	WFS500	WNC538	-	-	-	-
FRB448	F83	B3-3	-	WFS502	WNF1012	-	-	-	-
FRB460	F84	B4	-	WFS500	WNF1012	-	-	-	-
FRB461	F84	B3-3	-	WFS500	WNF1012	-	-	-	-
FRB462	F84	B3-1	-	WFS500	WNF1012	-	-	-	-
FRB463	F84	B4	-	WFS500	WNF1012	-	-	-	-
FRB464	F84 F84	B3-3 B3-1	-	WFS500	WNF1012	-	-	-	-
FRB465	F84	B3-1	-	WFS500	WNF1012 WNF1012	-	-	-	-
FRB466 FRB467	F84	B3-3	-	WFS500 WFS500	WNF1012	-	-	-	-
FRB468	F84	B3-1	-	WFS500	WNF1012	-	-	-	-
R2320 to R2320 -1	F8	B3-1	-	-	VVIVI TOTE	_	- WO1	- WNC525	-
R2321	F8	B3-3	_	_	_	_	W01	WNC525	
R2322	F8	B4	-	-	-	-	W01	WNC525	_
R2322-1 to R2322-2	F8	B4-1A	_	_	_	_	W04	WNC518	_
R2323	F8	B6-1	-	-	-	-	W02	WNC525	_
R2324	F8	B6-1A	-	-	-	-	WO4	WNC518	-
R2325	F8	B6-4	-	-	-	-	WO3	WNC518	-
R2326	F8	B6-5	-	-	-	-	W03	WNC518	-
R2327	F8	B10	-	-	-	-	W03	WNC518	-
R2406-9	F9	B3-1	-	-	-	-	WO1	WNC525	-
R2420	F9	B3-1	-	-	-	-	WO1	WNC525	-
R2421	F9	B4	-	-	-	-	WO1	WNC525	-
R2422	F9	B4-1A	-	-	-	-	W04	WNC518	-
R2423	F9	B6-4	-	-	-	-	WO3	WNC518	-
R2430 to R2434	F9	B3	WFS506	WR58	WNC538	-	-	-	-
R2436 to R2437	F10	B3-1 / B3	WFS506	WR58	WNC538	-	WO1	WNC525	-
R2440 to R2444	F10	B3	WFS506	WR58	WNC538	-	-	-	-
R2450	F10	B4`	-	-	-	-	WO1	WNC525	-
R2451	F10	B6-1A	-	-	-	-	W04	WNC518	-
R2452	F10	B10	-	-	-	-	W03	WNC518	-
R2512 to R2514	F11	B3	WFS506	WR58	WNC538	-	-	-	-
R2515	F11	B3-4	WFS506	WR59	WNC512	-	-	-	-
R2516	F11	B4	WFS508	WR59	WNF1012	-	-	-	-



### **ROUTER BIT REPLACEMENT PARTS INDEX**

								-	
ROUTER BIT PART NO.	CAT. PAGE	BALL BEARING(S)	FLAT/SPRING WASHER	RAISED WASHER	SCREW	EXTERNAL CIRCLIP	LOCK RING	LOCK RING SCREW	HEX NUT
R2517	F11	B4	WFS508	WR59	WNF1012	-	-	-	-
R2519	F11	B6-4	-	-	-	-	W03	WNC518	-
R2525 to R2527	F12	B6-3	-	-	-	-	-	-	WNF516
R2530 R2535	F13 F13	B5 B5	-	-	-	-	-	-	WNF516 WNF516
R2560	F14	B3-1	-	-	-	-	W01	- WNC525	-
R2620	F15	B3-1	_	_	_	_	W01	WNC525	_
R2800-1 to R2806	F17	B1	WFS504	WR12	WNC338	_	-	-	_
R2807 to R2810	F17	B3	WFS506	WR58	WNC538	-	-	-	-
R2900 to R2903	F17	В3	WFS506	WR58	WNC538	-	-	-	-
R2905 to R2908	F18	B2	WFS506	WFS500	WNC538	-	-	-	-
R2950 to R2951	F18	see page F18	-	-	-	-	-	-	-
R2960 to R2961	F19	see page F19	-	-	-	-	-	-	-
R2970 to R2972	F20	see page F20	-	-	-	-	-	-	-
R3000 to R3013	F21	B3	WFS506	WR58	WNC538	-	-	-	-
R3030	F22	B3-1	-	-	-	-	W01	WNC525	-
R3032	F22	B4	-	-	-	-	W01	WNC525	-
R3034	F22	B5	-	-	-	-	W01	WNC525	-
R3036	F22	B6-4	-	-	-	-	W03	WNC518	-
R3100 to R3114	F22	B2	WFS506	WFS500	WNC538	-	-	-	-
R3200 to R3203	F23	B1 B2	WFS504 WFS506	WR12	WNC338	-	-	-	-
R3300 to R3301 R3302	F23 F23	B3	WFS506	WFS500 WR58	WNC538 WNC538	-	-	-	-
R3302-1	F23	B1	WFS506	WR58	WNC538	-	-	-	-
R3303 to R3304	F23	B3	WFS506	WR58	WNC538	_	_	_	-
R3304-1	F23	B1	WFS506	WR58	WNC538	_	_	-	_
R3305 to R3307	F23	B3	WFS506	WR58	WNC538				
R3310 to R3313	F23	B3-4	WFS506	WR59	WNC538	-	-	_	-
R3320 to R3323	F23	В3	WFS506	WR58	WNC538	-	-	-	-
R3324	F23	B4	WFS508	-	WNF1012	-	-	-	-
R3325	F23	B1	WFS504	WR12	WNC338	-	-	-	-
R3400-1 to R3400-2	F24	BO1	-	-	WNC2732	-	-	-	-
R3400 to R3401	F24	B2	WFS506	WFS500	WNC538	-	-	-	-
R3402 to R3403	F24	B3	WFS506	WR58	WNC538	-	-	-	-
R3403-1	F24	B3-4	WFS506	WR59	WNC538	-	-	-	-
R3404 to R3408	F24	B3	WFS506	WR58	WNC538	-	-	-	-
R3409	F24	B4	WFS508	-	WNF1012	-	-	-	-
R3500 to R3501	F24	B3	WFS506	WR58 -	WNC538	-	-	-	-
R3501-1 R3502 to R3504	F24 F24	B4-1 B3	WFS508 WFS506	- WR58	WNF1012 WNC538	-	-	-	-
R3510 to R3512	F24	B3 (2 pieces)	WFS508	WR58	-	_	_	-	WN1024
R3520 to R3521	F25	B3	WFS506	WR58	WNC538	_	_	-	-
R3600 to R3608	F25	B5	WF608	-	-	-	-	-	WNF516
R3700 -1	F26	B3-3	-	-	W103214	-	-	-	-
R3700 to R3703	F26	B4	-	WFS500	WNF1012	-	-	-	-
R4120 to R4152	F27	see page F27	-	-	-	-	-	-	-
R4160 to R4162	F29	see page F29	-	-	-	-	-	-	WNF516
R4164	F30	see page F30	-	-	-	-	-	-	WNF516
						1		I	1

PART



**INSIDE** 

THICKNESS



OUTSIDE

NO.	DIAM.	DIAM.	
B01	1/4"	1/8"	7/64"
B1	3/8"	1/8"	5/32"
B2	3/8"	3/16"	1/8"
B2-1	1/2"	1/8"	11/64"
B3	1/2"	3/16"	5.0mm
B3-1	1/2"	1/4"	3/16"
B3-1A	14mm	7.0mm	5.0mm
B3-1B	14mm	8.0mm	4.0mm
B3-2	5/8"	3/16"	5.0mm
B3-3	5/8"	1/4"	5.0mm
B3-4	16mm	5.0mm	5.0mm
B3-4A	16mm	8.0mm	5.0mm
B3-5	3/4"	3/16"	3/16"
B3-6	19mm	6.0mm	6.0mm
B4	3/4"	1/4"	9/32"
B4-1A	3/4"	1/2"	5/32"
B4-1	22mm	7.0mm	7.0mm
B5	7/8"	5/16"	7.0mm
	(22.20mm)	(7.94mm)	
B6	7/8"	3/16"	6.6mm
B6-1	26mm	10mm	8.0mm
B6-1A	1"	15mm	5.5mm
B6-2	1-1/8"	3/16"	6.6mm
B6-3	28mm	8.0mm	9.0mm
B6-4	1-1/8"	1/2"	5/16"
B6-4A	1-7/32"	5/16"	8.6mm
B6-5	1-1/4"	15mm	8.5mm
B6-5A	1-1/4"	8.0mm	5.0mm
B6-6	1-5/16"	5/16"	8.6mm
B7	35mm	15mm	11.0mm
B8	1-3/8"	3/16"	6.6mm
B10	1-1/2"	15mm	8.5mm
B12	2"	15mm	12.5mm



PART	OUTSIDE	INSIDE	DEGREE	
NO.	DIAM.	DIAM.	OF TAPER	
B20	1/2"	3/16"	O°	
B21	25mm	1/4"	5°	
B22	3/4"	1/4"	O°	
B24	7/8"	1/4"	10°	
B26	7/8"	1/4"	5° 0°	
B27	27mm	1/4"		
B28	28mm	5/16"(8mm)	O°	
B30	1-1/8"	15mm	O°	
B32	29mm	5/16"(8mm)	O°	
B34	34mm	5/16"(8mm)	O°	
B36	40.8mm	5/16"(8mm)	O°	
B38	43mm	5/16"(8mm)	O°	

**B80** 

### **SUPER-GLIDE RADIUS BALL BEARING ASSEMBLIES**

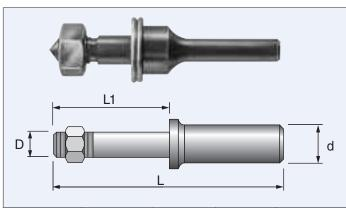


### **ARBORS - ROUTER CUTTER ARBORS WITH NUT & WASHER**

### **WR12**

### **RAISED WASHERS** (DUST SHIELDS)



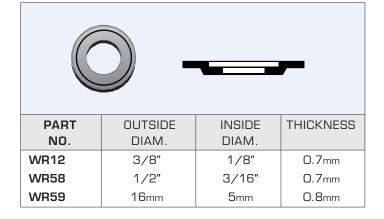


PART	SPINDLE	SHANK	LENGTH	OVERALL
NO.	DIAM.(D)	DIAM.(d)	(L1)	LENGTH(L)
AR14	5/16"	1/4"	7/8"	2-3/8"
AR13	5/16"	3/8"	1-7/16"	3"
AR12	5/16"	1/2"	1"	2-3/8"
AR11	5/16"	1/2"	1-3/8"	3"
AR20	5/16"	1/2"	2-1/8"	3-3/4"
AR21	5/16"	1/2"	1-1/2"	3-1/8"
AR22	5/16"	1/2"	2-5/8"	4-1/4"
AR23	5/16"	1/2"	1-3/4"	3-5/16"

### WA3814

### **ROUTER BIT ADAPTORS**





### WFS500

### FLAT/SPRING **WASHERS**

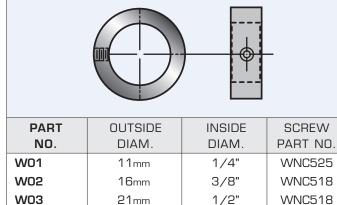


PART		OUTSIDE	INSIDE	
	NO.	DIAM.	DIAM.	THICKNESS
	WFS500	5/16"	3/16"	1.2mm
	WFS502	3/8"	1/4"	1.4mm
	WFS504	3/16"	7/64"	1/64"
	WFS506	1/4"	1/8"	1/64"
	WFS508	3/8"	3/16"	1.0mm
	WFS510	12mm	5/16"	1.0mm

### **W01**

W04

### **LOCK RINGS**



18<sub>mm</sub>

WNC518

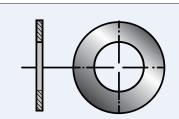
1/2"

### SPACERS - SHIMS FLAT

### WNC

### **SCREWS**





PART NO.	OUTSIDE DIAM.	INSIDE DIAM.	THICKNESS	
WF501	12 <sub>mm</sub>	8 <sub>mm</sub>	O.1mm	
WF502	12 <sub>mm</sub>	8mm	O.2mm	
WF505	12 <sub>mm</sub>	8mm	O.5mm	
WF510	12 <sub>mm</sub>	8mm	1.0mm	
WF600	5/8"	5/16"	0.05mm	
WF604	5/8"	5/16"	O.1mm	
<b>WF605</b> 5/8"		5/16"	0.4 <sub>mm</sub>	
WF606	5/8"	5/16"	O.5mm	
WF608	5/8"	5/16"	1.0mm	
WF610	5/8"	5/16"	3.0mm	
WF611	5/8"	5/16"	3.15mm	
WF612	16mm	5/16"	3.4mm	
WF614	1/2"	1/4"	5.0mm	
WF616	5/8"	5/16"	5.5mm	
WF618	5/8"	5/16"	6.0mm	

	-
	4:5
	-
	955
	75
	77
	17

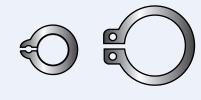
PART	SCREW	SCREW	THREADS	OVERALL
NO.	TYPE	DIAM.	PER IN.	LENGTH
WNC2732	NC2	11/128"	56	7/32"
WNC518	NC5	1/8"	40	1/8" HEADLESS
WNC525	NC5	1/8"	40	2.5mm HEADLESS
WNC338	NC3	0.099"	48	3/8"
WNC538	NC5	1/8"	40	3/8"
WNC512	NC5	1/8"	40	1/2"
WNF1012	NF10	3/16"	32	1/2"
W103214	10/32	3/16"	32	1/4"

### WNF516

# HEX NUTS FOR ROUTER ARBORS



### **EXTERNAL CIRCLIP**



PART	INSIDE	THICKNESS
NO. DIAM.		
WC01 3/8"		O.8mm
WC02	1/2"	1.0mm

### VVIVI

# PART DESCRIPTION APPLICATION NO. WNF516 5/16-24 NF All arbors with 5/16-24 NF Thread

### WN1024

### **NYLON INSERT LOCKNUT**

